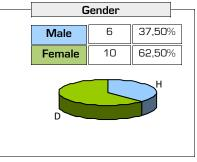
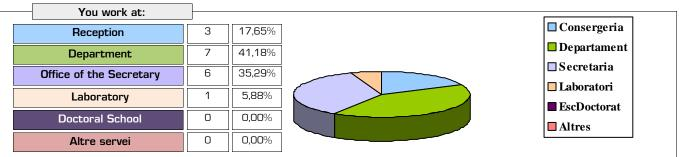
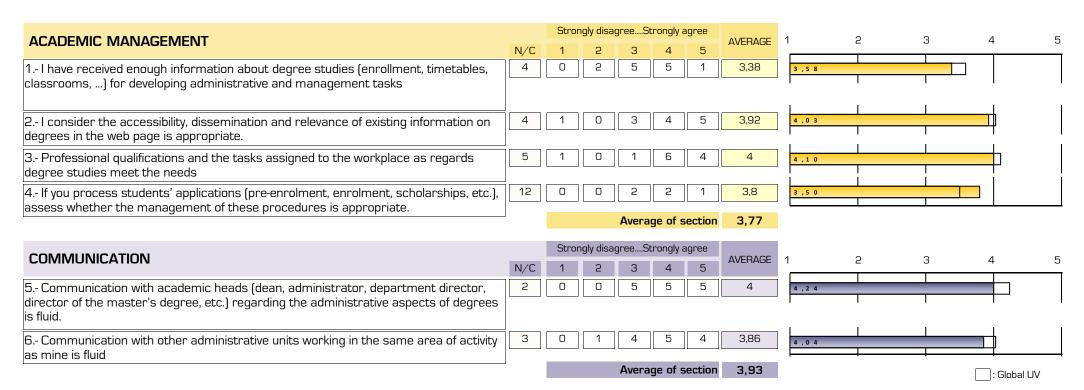


A. YEAR 24-25

CENTER: COO2.- FACULTAT DE QUÍMICA Gender You work at:









A. YEAR 24-25





A. YEAR 24-25

							C	QUÍMICA										
	ACADEMIC MANAGEMENT										COMMUNICATION							
EVOI	EVOLUTION		1.I have received enough information for developing tasks		2information on degrees in the web page is appropriate.		3.Professional qualifications and the tasks assigned meet the needs		4.If you process students' applications assessthe		5.Communication with academic heads is fluid.		6.Communication with other administrative units is fluid		#.Communication with degree students is appropriate		Average of section	
A. year	Collected	n°surv.	AVERAGE	n°surv.	AVERAGE	n°surv.	AVERAGE	n°surv.	AVERAGE		n°surv.	AVERAGE	n°surv.	AVERAGE	n°surv.	AVERAGE		
24-25	17	13	3,38	13	3,92	12	4	5	3,8	3,77	15	4	14	3,86		*	3,93	
22-23	13	10	3,5	10	3,8	11	3,82	3	3,33	3,68	11	4,27	12	4,08		*	4,17	
20-21	17	14	3,21	14	3,71	12	3,5	4	2,75	3,41	16	3,75	16	3,69		*	3,72	
18-19	16	13	3,31	15	3,67	13	3,38	6	4	3,53	16	3,81	16	3,69		*	3,75	
16-17	9	6	3,67	6	3,83	5	4,2	1	*	3,83	8	3,88	8	4		*	3,94	
14-15	4	4	3,25	4	3,25	4	3,25	2	*	3,29	4	3	4	3,25		*	3,12	

Item deleted by modification of survey

				FACILITIE	S AND E	QUIPMENT	COMPUTER ROOMS OR LABORATORIES									
	7.The equipment in the facilities used for teaching is suitable.		8. The infrastructure and facilities of the faculty or school where I work		9.The material resources for the tasks assigned are suitable		10.Software tools are appropriate			11.The timetables make a better use of laboratories or computer rooms		12.I consider that the information recived tasks of support to teaching		13.Communication between teaching staff and support staff		Average of section
A. year	n°surv.	AVERAGE	n°surv.	AVERAGE	n°surv.	AVERAGE	n°surv.	AVERAGE		nºsurv.	AVERAGE	n°surv.	AVERAGE	n°surv.	AVERAGE	
24-25	14	3,79	16	4	16	4,12	14	3,64	3,9	2	*	2	*	2	*	
22-23	12	3,67	12	3,75	12	3,83	11	3,91	3,79	2	*	2	*	2	*	
20-21	14	3,57	16	3,44	14	3,79	15	4	3,69	5	3,8	5	3,4	5	3,4	3,53
18-19	14	3,5	16	3,56	16	3,56	14	3,14	3,45		*		*		*	
16-17	6	3,5	8	3	8	3,5	8	3,88	3,47		*		*		*	
14-15	4	3,25	4	3,25	4	3,25	4	3,25	3,25	2	*	2	*	2	*	



A. YEAR 24-25

	S	UGGESTIO	NS AND C	OMPLAINT	S	OVERALL									
	14.The existing system for dealing with suggestions and complaints		15.lf I made a suggestion, I consider that it was adequately dealt wi		Average of section	16.I have enough information to perform the tasks		17 students are well catered for in the information points		18.I am satisfied with the organisation of degrees		19.I consider that the developing of degrees is being adequate		Average of section	
A. year	n°surv.	AVERAGE	n°surv.	AVERAGE		n°surv.	AVERAGE	n°surv.	AVERAGE	nºsurv.	AVERAGE	n°surv.	AVERAGE		
24-25	16	3,31	14	3,43	3,37	15	3,6	13	4,46	11	3,64	11	3,73	3,86	
22-23	10	3,6	8	4	3,78	11	3,64	12	3,83	11	3,55	9	3,78	3,7	
20-21	15	3,4	10	3,3	3,36	16	3,44	14	4,07	10	3,7	10	3,8	3,74	
18-19	13	3,23	6	3	3,16	16	3,5	15	4,07	13	3,46	12	3,5	3,64	
16-17	5	3,6	3	3	3,38	9	3,78	9	4,11	4	3,75	4	3,75	3,88	
14-15	4	3,25	2	*	3,33	4	3	4	4	3	3,33	4	2,5	3,2	

^{*} The average item is calculated from three surveys rating.

Average of a section is calculated by weighting the number of responses for each item.

^{**} The last 6 courses are shown