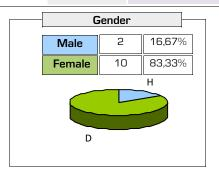
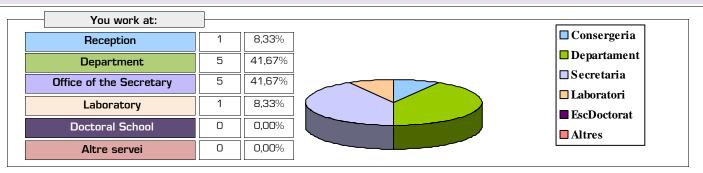


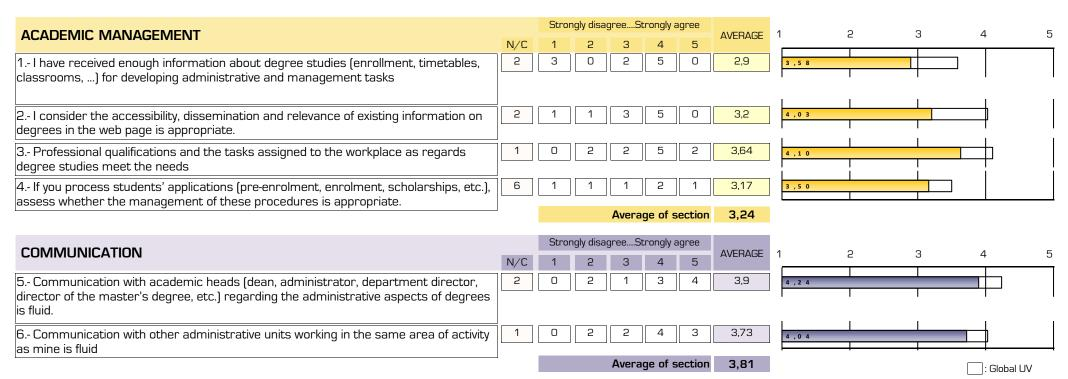
A. YEAR 24-25

CENTER:

CO10.- FACULTAT DE FARMÀCIA I CIÈNCIES DE L'ALIMENTACIÓ



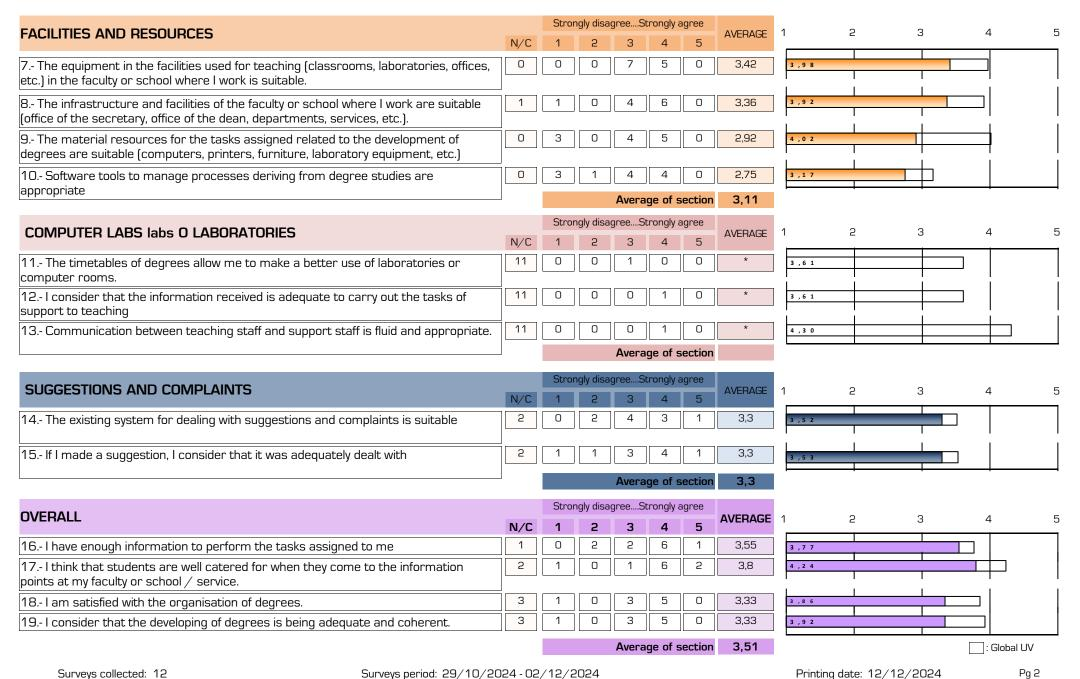




Printing date: 12/12/2024



A. YEAR 24-25





A. YEAR 24-25

	CO10 FACULTAT DE FARMÀCIA I CIÈNCIES DE L'ALIMENTACIÓ																		
		ACADEMIC MANAGEMENT										COMMUNICATION							
EVOLUTION 1.I have received enough information for developing tasks		degrees	information on ees in the web e is appropriate. 3.Professional qualifications are the tasks assigne meet the need		ations and assigned	4.If you process students' applications assessthe		Average of section	5.Communication with academic heads is fluid.		6.Communication with other administrative units is fluid		#.Communication with degree students is appropriate		Average of section				
A. year	Collected	n°surv.	AVERAGE	n°surv.	AVERAGE	n°surv.	AVERAGE	n°surv.	AVERAGE		nºsurv.	AVERAGE	nºsurv.	AVERAGE	n°surv.	AVERAGE			
24-25	12	10	2,9	10	3,2	11	3,64	6	3,17	3,24	10	3,9	11	3,73		*	3,81		
22-23	13	12	3,58	13	3,77	12	4	4	3,5	3,76	13	3,77	13	3,38		*	3,58		
20-21	18	13	3,31	16	3,75	17	3,88	2	*	3,69	17	3,59	16	3,81		*	3,7		
18-19	19	17	3,59	17	3,82	17	3,65	2	*	3,68	18	3,72	17	3,41		*	3,57		
16-17	16	13	3,85	14	3,79	12	3,92	6	3,83	3,84	15	4,67	16	4,25		*	4,45		
14-15	19	17	3,41	18	3,39	17	3,59	9	3,78	3,51	16	4,06	17	3,88		*	3,97		

Item deleted by modification of survey

	FACILITIES AND EQUIPMENT										COMPUTER ROOMS OR LABORATORIES								
	7.The equipment in the facilities used for teaching is suitable.		8.The infrastructure and facilities of the faculty or school where I work		9.The material resources for the tasks assigned are suitable		10.Software tools are appropriate		Average of section	make a l	11.The timetables make a better use of laboratories or computer rooms		12.I consider that the information recived tasks of support to teaching		13.Communication between teaching staff and support staff				
A. year	n°surv.	AVERAGE	n°surv.	AVERAGE	n°surv.	AVERAGE	n°surv.	AVERAGE		nºsurv.	AVERAGE	n°surv.	AVERAGE	n°surv.	AVERAGE				
24-25	12	3,42	11	3,36	12	2,92	12	2,75	3,11	1	*	1	*	1	*				
22-23	12	4	13	3,77	12	3,83	13	3,54	3,78		*		*		*				
20-21	17	3,41	17	3,71	17	3,76	14	3,29	3,55	6	3,5	6	3	6	3,33	3,28			
18-19	18	3,5	18	3,83	18	3,83	17	3,29	3,62	5	3,8	5	3,8	5	4,2	3,93			
16-17	15	3,8	16	4	16	4,06	16	3,75	3,9	4	4,25	4	3,75	4	4,25	4,08			
14-15	17	3,35	16	3,5	18	3,28	16	3,06	3,3	5	3,6	6	3,33	6	4,17	3,71			

Surveys collected: 12 Surveys period: 29/10/2024 - 02/12/2024 Printing date: 12/12/2024 Pg 3

Surveyed population: 50



Δ	YFΔF	24-25
М.		

	S	SUGGESTIO	NS AND C	COMPLAINT	S	OVERALL									
	14.The existing system for dealing with suggestions and complaints		sugg consider	made a estion, I that it was ely dealt with	Average of information to section perform the tasks		17 students are well catered for in the information points		18.I am satisfied with the organisation of degrees		19.I consider that the developing of degrees is being adequate		Average of section		
A. year	n°surv.	AVERAGE	n°surv.	AVERAGE		n°surv.	AVERAGE	n°surv.	AVERAGE	n°surv.	AVERAGE	n°surv.	AVERAGE		
24-25	10	3,3	10	3,3	3,3	11	3,55	10	3,8	9	3,33	9	3,33	3,51	
22-23	11	3,64	10	3,2	3,43	13	3,69	13	4,15	11	3,91	12	3,92	3,92	
20-21	16	2,88	14	2,57	2,73	17	3,76	16	4,19	14	4	13	4,08	4	
18-19	18	3,56	14	3,43	3,5	19	3,58	17	3,94	17	3,24	16	3,69	3,61	
16-17	15	3,93	15	4	3,97	16	3,94	16	4,31	16	3,88	14	3,71	3,97	
14-15	17	3,18	12	3,08	3,14	19	3,53	19	4,05	15	3,67	13	3,69	3,74	

^{*} The average item is calculated from three surveys rating.

Average of a section is calculated by weighting the number of responses for each item.

Surveys collected: 12 Surveys period: 29/10/2024 - 02/12/2024 Printing date: 12/12/2024 Pg 4

Surveyed population: 50

^{**} The last 6 courses are shown