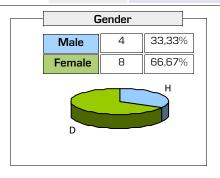
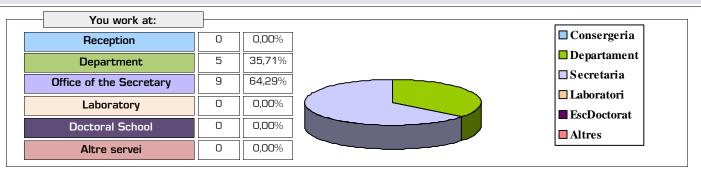


A. YEAR 24-25

CENTER:

CO14.- FACULTAT D'INFERMERIA I PODOLOGIA



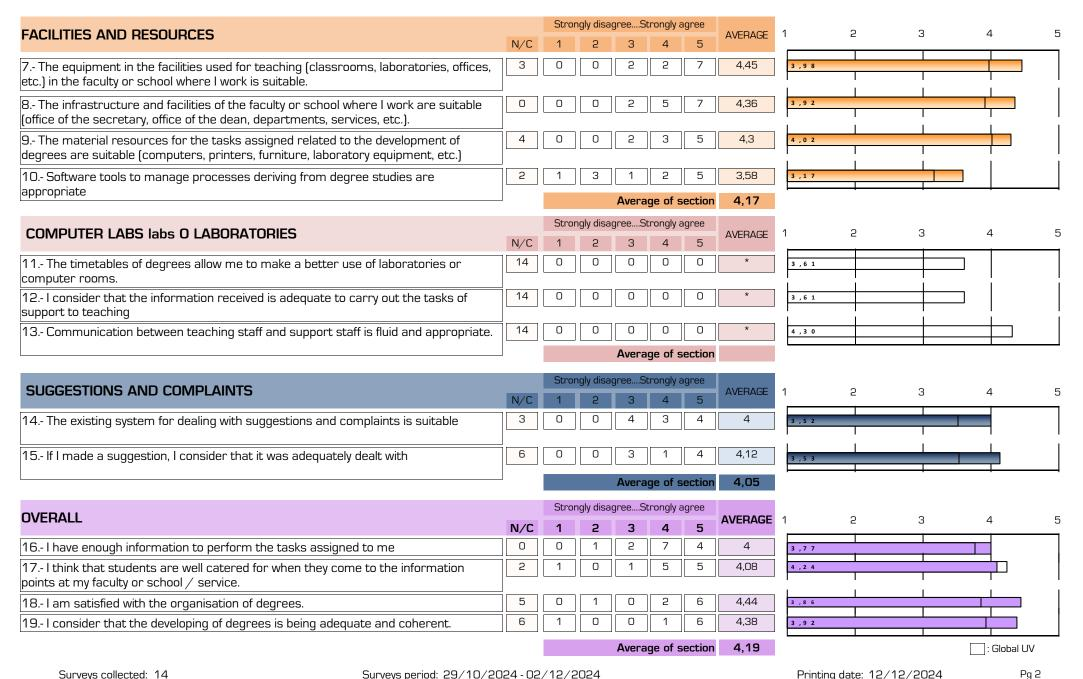


Strongly disagree....Strongly agree **ACADEMIC MANAGEMENT** 3 AVERAGE N/C 0 1.- I have received enough information about degree studies (enrollment, timetables, 5 2 2 4 3,89 classrooms, ...) for developing administrative and management tasks 2.- I consider the accessibility, dissemination and relevance of existing information on 0 0 0 4 6 4,6 4,03 degrees in the web page is appropriate. 3.- Professional qualifications and the tasks assigned to the workplace as regards 0 4,67 4,10 degree studies meet the needs 4.- If you process students' applications (pre-enrolment, enrolment, scholarships, etc.) 3 2 3.83 3,50 assess whether the management of these procedures is appropriate. Average of section 4.29 Strongly disagree....Strongly agree COMMUNICATION AVERAGE 5 N/C 5.- Communication with academic heads (dean, administrator, department director, 0 0 2 9 4,67 director of the master's degree, etc.) regarding the administrative aspects of degrees is fluid. 6.- Communication with other administrative units working in the same area of activity 6 4.08 as mine is fluid Average of section 4.38 Global UV

Printing date: 12/12/2024



A. YEAR 24-25



Surveyed population: 26



A. YEAR 24-25

		CO14 FACULTAT D'INFERMERIA I PODOLOGIA																
	ACADEMIC MANAGEMENT										COMMUNICATION							
EVOLUTION		enough information		2information on degrees in the web page is appropriate.		3.Professional qualifications and the tasks assigned meet the needs		4.If you process students' applications assessthe		Average of section	5.Communication with academic heads is fluid.		6.Communication with other administrative units is fluid		#.Communication with degree students is appropriate		Average of section	
A. year	Collected	n°surv.	AVERAGE	n°surv.	AVERAGE	n°surv.	AVERAGE	n°surv.	AVERAGE		nºsurv.	AVERAGE	n°surv.	AVERAGE	nºsurv.	AVERAGE		
24-25	14	9	3,89	10	4,6	9	4,67	6	3,83	4,29	12	4,67	12	4,08		*	4,38	
22-23	4	4	3,25	4	4,25	4	4	2	*	3,79	3	5	3	3,33		*	4,17	
20-21	5	5	4	5	4	5	4,2	2	*	4,06	4	4,75	4	3		*	3,88	
18-19	6	6	4	6	4,17	6	4	6	4,33	4,12	6	4,5	6	4,5		*	4,5	
16-17	4	4	4,25	4	5	4	4	2	*	4,5	4	4,5	4	4,5		*	4,5	
14-15	5	5	3,8	5	3,6	5	3,8	5	4	3,8	5	4,2	5	4		*	4,1	

Item deleted by modification of survey

				FACILITIE	S AND E	QUIPMENT	COMPUTER ROOMS OR LABORATORIES									
	7.The equipment in the facilities used for teaching is suitable.		8. The infrastructure and facilities of the faculty or school where I work		9.The material resources for the tasks assigned are suitable		10.Software tools are appropriate		0	11.The timetables make a better use of laboratories or computer rooms		12.I consider that the information recived tasks of support to teaching		13.Communication between teaching staff and support staff		Average of section
A. year	n°surv.	AVERAGE	n°surv.	AVERAGE	n°surv.	AVERAGE	n°surv.	AVERAGE		n°surv.	AVERAGE	n°surv.	AVERAGE	n°surv.	AVERAGE	
24-25	11	4,45	14	4,36	10	4,3	12	3,58	4,17		*		*		*	
22-23	3	5	4	5	4	5	4	4,5	4,87		*		*		*	
20-21	4	3,75	5	3,6	3	4	3	4,33	3,87		*		*		*	
18-19	3	3,67	6	3,67	6	3,67	6	4,17	3,81		*		*		*	
16-17	4	4	4	4,25	4	3,75	4	4,25	4,06		*		*		*	
14-15	5	4,4	5	4,2	4	4,5	5	4	4,26	1	*	1	*	1	*	

Printing date: 12/12/2024



A. YEAR 24-25

	S	SUGGESTIO	NS AND C	COMPLAINT	CS .	OVERALL									
	14.The existing system for dealing with suggestions and complaints		15.lf I made a suggestion, I consider that it was adequately dealt wi		Average of section	16.I have enough information to perform the tasks		17 students are well catered for in the information points		18.I am satisfied with the organisation of degrees		19.I consider that the developing of degrees is being adequate		Average of section	
A. year	n°surv.	AVERAGE	n°surv.	AVERAGE		n°surv.	AVERAGE	n°surv.	AVERAGE	n°surv.	AVERAGE	n°surv.	AVERAGE		
24-25	11	4	8	4,12	4,05	14	4	12	4,08	9	4,44	8	4,38	4,19	
22-23	3	4,33	3	4	4,17	4	3,75	4	3,75	4	3,5	3	3,67	3,67	
20-21	4	3,75	2	*	3,83	4	4,25	5	4,6	2	*	2	*	4,38	
18-19	5	3,4	4	4	3,67	6	3,83	6	4,5	6	3,83	5	4,2	4,09	
16-17	4	3,75	4	4,75	4,25	4	4,5	4	5	4	4,25	4	4,5	4,56	
14-15	4	4,25	4	4	4,12	5	4,2	5	3,8	5	3,6	5	4	3,9	

^{*} The average item is calculated from three surveys rating.

Average of a section is calculated by weighting the number of responses for each item.

Printing date: 12/12/2024

^{**} The last 6 courses are shown