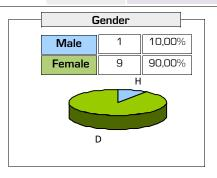
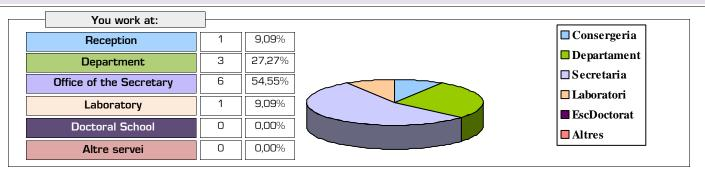


A. YEAR 24-25

CENTER:

CO24.- FACULTAT DE CIÈNCIES MATEMÀTIQUES



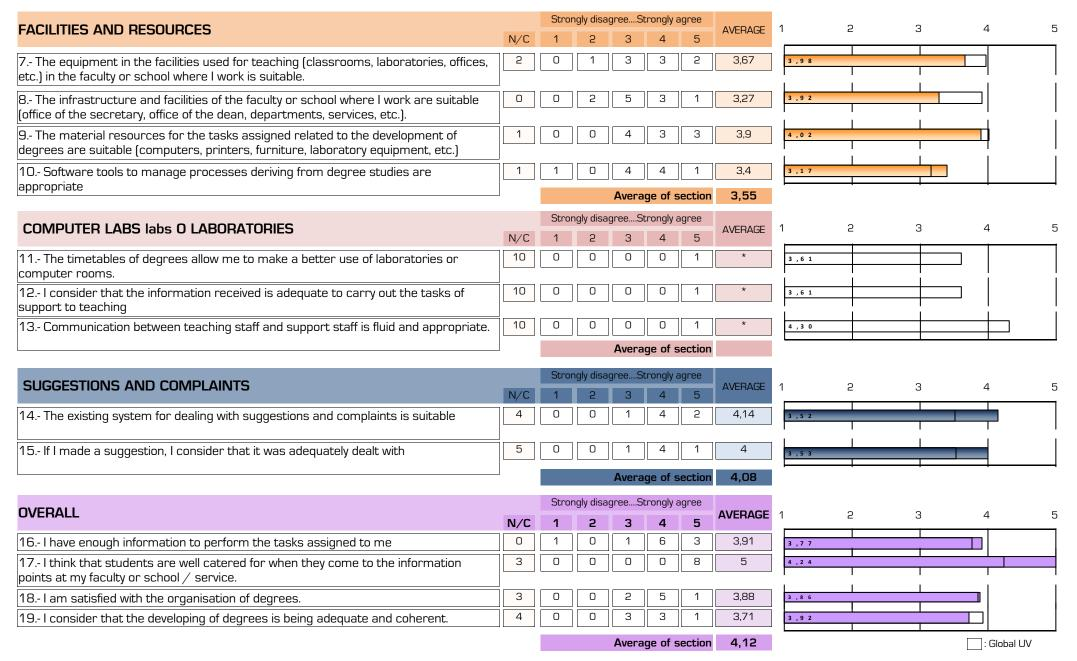


ACADEMIC MANAGEMENT	Strongly disagreeStrongly agre					agree	AVERAGE	1	2	3	4	5
ACADEIVIIC IVIAIVAGEIVIEIVI	N/C	1	2	3	4	5	AVERAGE	'				J
1 I have received enough information about degree studies (enrollment, timetables,	3	0	0	1	5	2	4,12	3 , 5 8				
classrooms,) for developing administrative and management tasks								l I	l I	ı	l I	ı
2 I consider the accessibility, dissemination and relevance of existing information on degrees in the web page is appropriate.	3	0	0	0	4	4	4,5	4 , 0 3				
3 Professional qualifications and the tasks assigned to the workplace as regards degree studies meet the needs	3	0	0	1	2	5	4,5	4 ,1 0				
4 If you process students' applications (pre-enrolment, enrolment, scholarships, etc.), assess whether the management of these procedures is appropriate.	5	0	0	1	3	2	4,17	3 ,5 0				
	J			Avera	ige of s	section	4,33					
COMMUNICATION		Strongly disagreeStrongly agree					AVERAGE	4	2	3	4	_
COMMUNICATION	N/C	1	2	3	4	5	AVERAGE	\		<u> </u>	4	5
5 Communication with academic heads (dean, administrator, department director,	1	0	0	1	2	7	4,6	4 , 2 4				
director of the master's degree, etc.) regarding the administrative aspects of degrees is fluid.								1	ı			I
6 Communication with other administrative units working in the same area of activity as mine is fluid	1	0	0	1	3	6	4,5	4 , 0 4				
	_			Avera	ge of s	section	4,55				: Glol	bal UV

Printing date: 12/12/2024



A. YEAR 24-25



Printing date: 12/12/2024



A. YEAR 24-25

		CO24 FACULTAT DE CIÈNCIES MATEMÀTIQUES																		
		ACADEMIC MANAGEMENT										COMMUNICATION								
EVOI	LUTION	1.I have received enough information for developing tasks		o o		3.Professional qualifications and the tasks assigned meet the needs		4.If you process students' applications assessthe		Average of section	5.Communication with academic heads is fluid.		6.Communication with other administrative units is fluid		#.Communication with degree students is appropriate		Average of section			
A. year	Collected	n°surv.	AVERAGE	n°surv.	AVERAGE	n°surv.	AVERAGE	n°surv.	AVERAGE		n°surv.	AVERAGE	n°surv.	AVERAGE	n°surv.	AVERAGE				
24-25	11	8	4,12	8	4,5	8	4,5	6	4,17	4,33	10	4,6	10	4,5		*	4,55			
22-23	6	4	4	4	4,5	4	4,75	1	*	4,46	4	4,25	4	4,25		*	4,25			
20-21	4	4	3,75	3	4,33	4	4,25	1	*	4,17	4	4,25	4	4		*	4,12			
18-19	6	6	4	6	4	6	4,5	3	5	4,29	6	4,67	6	4,33		*	4,5			
16-17	4	4	4,5	4	4,25	4	4,5	3	4	4,33	4	5	4	4,75		*	4,88			
14-15	3	2	*	2	*	3	3,67	1	*	3,88	3	5	3	4,33		*	4,67			

Item deleted by modification of survey

				FACILITIE	S AND E	QUIPMENT	COMPUTER ROOMS OR LABORATORIES									
	7.The equipment in the facilities used for teaching is suitable.				9.The material resources for the tasks assigned are suitable		10.Software tools are appropriate		Average of section	11.The timetables make a better use of laboratories or computer rooms		12.I consider that the information recived tasks of support to teaching		13.Communication between teaching staff and support staff		Average of section
A. year	n°surv.	AVERAGE	n°surv.	AVERAGE	n°surv.	AVERAGE	n°surv.	AVERAGE		n°surv.	AVERAGE	n°surv.	AVERAGE	n°surv.	AVERAGE	
24-25	9	3,67	11	3,27	10	3,9	10	3,4	3,55	1	*	1	*	1	*	
22-23	3	4,33	4	4,5	4	4,5	4	3,75	4,27		*		*		*	
20-21	3	4	4	4	4	4	2	*	4,08		*		*		*	
18-19	6	4,33	6	4,5	5	4,2	6	4,17	4,3		*		*		*	
16-17	4	4,5	4	4,5	4	4	4	4	4,25		*		*		*	
14-15	3	3,67	3	3,67	3	3,33	3	3,33	3,5	2	*	1	*	2	*	



Δ,	YFΔR	24-25

	S	SUGGESTIO	NS AND C	COMPLAINT	'S	OVERALL										
	14.The existing system for dealing with suggestions and complaints		sugg consider	made a estion, I that it was ly dealt with	Average of 16.I have enough information to section perform the tasks		17 students are well catered for in the information points		18.I am satisfied with the organisation of degrees		19.I consider that the developing of degrees is being adequate		Average of section			
A. year	n°surv.	AVERAGE	n°surv.	AVERAGE		n°surv.	AVERAGE	n°surv.	AVERAGE	nºsurv.	AVERAGE	n°surv.	AVERAGE			
24-25	7	4,14	6	4	4,08	11	3,91	8	5	8	3,88	7	3,71	4,12		
22-23	3	4,33	2	*	4,2	3	4,33	3	4,33	3	4	3	4	4,17		
20-21	3	3,67	3	3,33	3,5	4	4,25	3	4,67	3	4	3	4,33	4,31		
18-19	6	4,33	4	4,25	4,3	6	4,5	6	4,83	6	4,5	5	4,4	4,57		
16-17	4	3,75	4	3,25	3,5	4	4,25	4	4,75	4	4,5	4	4,5	4,5		
14-15	2	*	2	*	4	3	4,33	3	4,33	1	*	1	*	4,12		

^{*} The average item is calculated from three surveys rating.

Average of a section is calculated by weighting the number of responses for each item.

^{**} The last 6 courses are shown