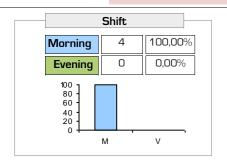

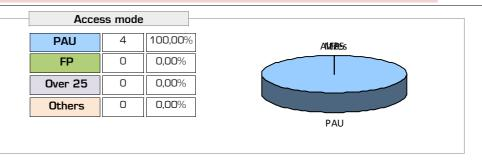
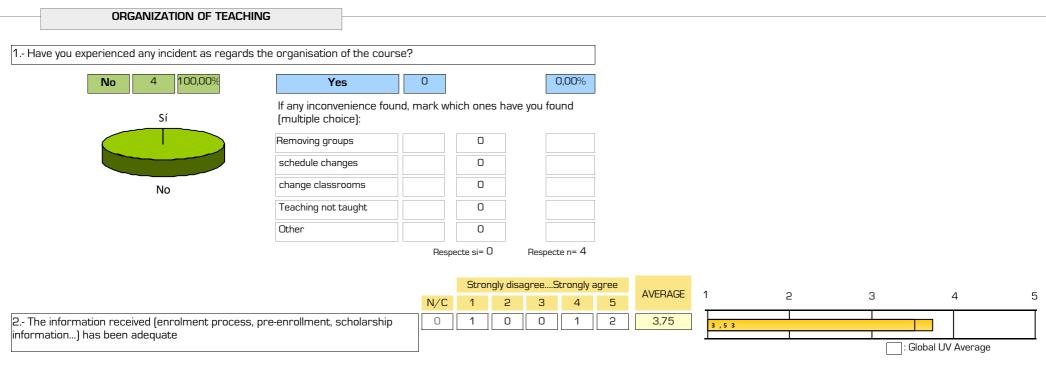
RUCT: 2500766

#### 1104.- GRADO EN CIENCIAS AMBIENTALES









Surveys collected: 4
Surveyed population: 72

Surveys period: 17/09/2024 - 13/10/2024

Pg. 1

Ρ(

Printing date: 12/11/2024

**ACADEMIC YEAR: 23-24** 

RUCT: 2500766

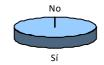
#### STUDENT ORIENTATION

Before joining the university, did you participate in activities to get to know the centers, degrees, and the campus of the University of Valencia? (guided tours, laboratory practices, talks, Olympics, competitions, etc.)

 Yes
 No

 4
 0

 100,00%
 0,00%

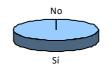


Before joining the University, did you have access to guides, publications and web pages about the degrees offer and the admission process of the University of Valencia?

 Yes
 No

 4
 0

 100,00%
 0,00%



If you answered yes to any of the two previous questions, did it influence you in choosing the degree?





3.- The activities or orientation courses to facilitate my academic integration (library use, virtual classroom, web page ...) have been useful to me


	A) /ED A CE										
N/C	1	2	3	4	5	AVERAGE					
0	0	0	2	0	2	4					
	Average of section										

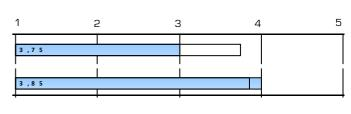


PLANNING EDUCATION		Stron	ıgly disa	greeS	Strongly	agree	AV/EDACE					
N	V/C	1	2	3	4	5	AVERAGE	1	2	3	4	5
4 The initial planning and the activities programmed in the teaching guides or in the programs of the different subjects have been respected	0	1	0	0	0	3	4	3,95				
and prings, and an and and an analysis and a second separate				Avera	age of s	section	4	1	i	1	·	1
INFRASTRUCTURES		Stron	ıgly disa	greeS	Strongly	agree	ΔVFRΔGF					

5.- The teaching spaces are suitable for the development of the degree program (theory classrooms, practice classrooms, computer rooms and laboratories)

6.- The learning spaces for work and group study (reading classrooms, spaces for group work) and their equipment are suitable





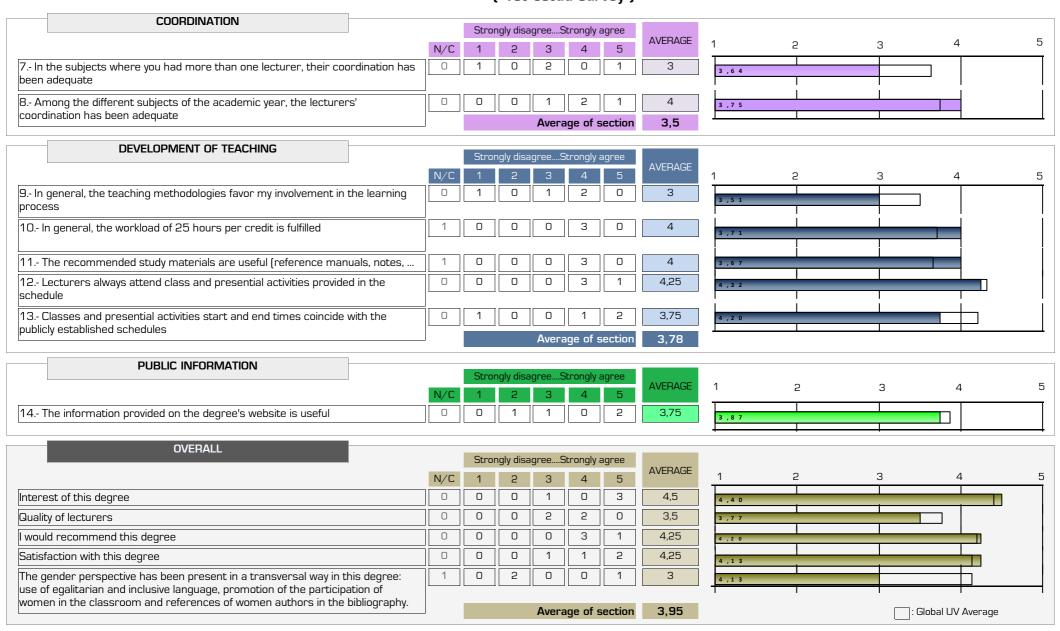
Printing date: 12/11/2024

: Global UV Average

**ACADEMIC YEAR: 23-24** 

Printing date: 12/11/2024

RUCT: 2500766





#### 1104.- GRADO EN CIENCIAS AMBIENTALES

		ORGANIZATIO	N OF TEA	ACHING		5	STUDENT ORIENT	PLAN	INFRASTRUCTURES									
EVOL	#.Incidents have been solved 2.The information received (enrol process,		(enrolment	activities have been		#.guidance activities have been held	#.I received satisfactory information	Average of section	#.guides provided have been helpful	4.The initial planninghave been respected		Average of section		teaching re suitable			Average of section	
A. year	Collected	nºsurv. AVERAGE	nºsurv.	AVERAGE	nºsurv.	AVERAGE	nºsurv. AVERAGE	nºsurv. AVERAC	GE	nºsurv. AVERAGE	nºsurv.	AVERAGE		nºsurv.	AVERAGE	nºsurv.	AVERAGE	
23-24	4	*	4	3,75	4	4	*	*	4	*	4	4	4	4	3	3	4	3,43
22-23	9	*	9	3,22	9	3,67	*	*	3,67	*	9	3,22	3,22	9	4	9	3,78	3,89
21-22	28	*	28	3,11	26	3,08	*	*	3,08	*	28	3,57	3,57	28	3,07	27	3,15	3,11
20-21	12	*	12	3,58	10	3,4	*	*	3,4	*	12	3,5	3,5	12	4,25	9	2,78	3,62
19-20	12	*	11	3,55	9	4,11	*	*	4,11	*	11	4,18	4,18	12	4,08	12	4,17	4,12
18-19	9	*	9	3,44	8	3,62	*	*	3,62	*	9	3,89	3,89	9	3,78	9	3,89	3,83

	COORDINATION						DEVELOPMENT OF TEACHING										PUBLIC INFORMATION		
	7.In a subject, coordination between lecturers		8.Coordination between lecturers of different subjects		Average of section	metho promote	J		workload of s per credit fulfilled	#.Suplementary academic activities		11.Recommended study materials are useful		rers always d class			Average of section	provid degree	information ded on the 's website is useful
A. year	nºsurv.	AVERAGE	nºsurv.	AVERAGE		nºsurv.	AVERAGE	nºsurv.	AVERAGE	nºsurv. AVERAG	= nºsur\	. AVERAGE	nºsurv.	AVERAGE	nºsurv.	AVERAGE		nºsurv.	AVERAGE
23-24	4	3	4	4	3,5	4	3	3	4	*	3	4	4	4,25	4	3,75	3,78	4	3,75
22-23	9	3,11	9	3	3,06	8	2,88	8	3,12	*	7	3,57	8	4	8	3,5	3,41	8	3,12
21-22	28	2,71	26	2,88	2,8	26	2,69	27	3,22	*	27	3,26	27	3,89	27	4	3,42	28	3,46
20-21	12	3,58	12	3,5	3,54	12	3	11	3,82	*	11	3,09	12	3,58	12	4,08	3,52	12	3,58
19-20	12	3,58	12	3,92	3,75	11	3,82	11	3,55	*	11	3,64	10	4,6	12	4,83	4,09	12	4,17
18-19	9	3,56	9	3,67	3,61	9	3,22	8	3,25	*	9	3,11	9	3,89	9	4	3,5	9	4

# Item deleted by modification of survey

**ACADEMIC YEAR: 23-24** 



						OVERALL					
	Interest of this degree		Quality o	of lecturers		ecommend degree		on with this gree	The perspection pre	Average of section	
A. year	nºsurv.	AVERAGE	nºsurv.	AVERAGE	nºsurv.	AVERAGE	nºsurv.	AVERAGE	nºsurv.	AVERAGE	
23-24	4	4,5	4	3,5	4	4,25	4	4,25	3	3	3,95
22-23	9	4,11	9	3	9	3,56	9	3,33		*	3,5
21-22	26	4,04	28	3,14	28	3,93	27	3,59		*	3,67
20-21	12	4,17	12	3,25	11	3,55	12	3,58		*	3,64
19-20	12	4,5	12	3,5	11	4,55	12	4,33		*	4,21
18-19	9	3,78	9	3,33	8	4	9	3,67		*	3,69

<sup>\*</sup> The average item is calculated from three surveys rating.

Average of a section is calculated by weighting the number of responses for each item.

**ACADEMIC YEAR: 23-24** 

RUCT: 2500766

Pg. 5

Printing date: 12/11/2024

<sup>\*\*</sup> The last 6 courses are shown