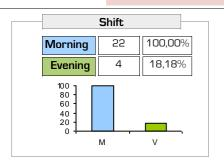
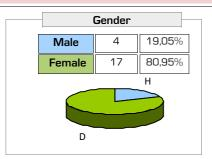
ACADEMIC YEAR: 23-24

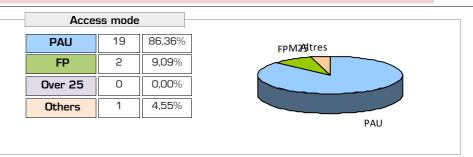
Printing date: 12/11/2024

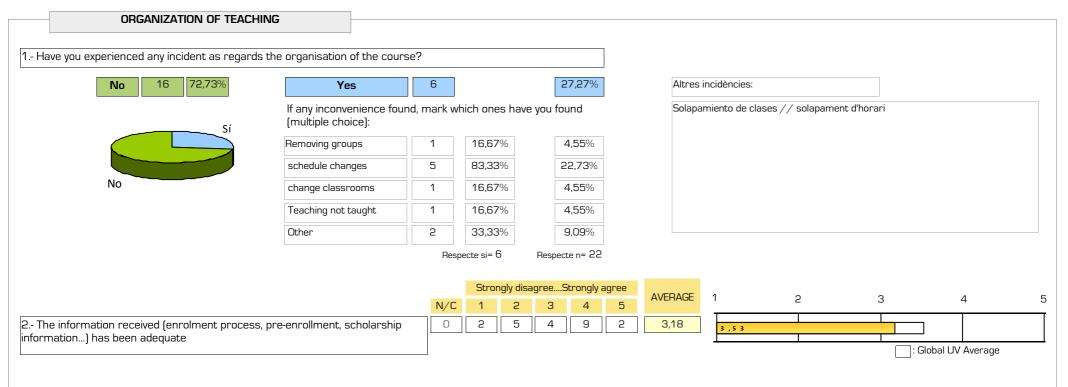
RUCT: 2502257

1206.- GRADO EN ODONTOLOGÍA









RUCT: 2502257

STUDENT ORIENTATION

Before joining the university, did you participate in activities to get to know the centers, degrees, and the campus of the University of Valencia? (quided tours, laboratory practices, talks, Olympics, competitions, etc.)

Yes No 12 10 54,55% 45,45%



Before joining the University, did you have access to guides, publications and web pages about the degrees offer and the admission process of the University of Valencia?

> Yes No 7 15 68,18% 31,82%

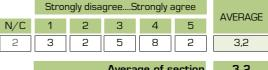


If you answered yes to any of the two previous questions, did it influence you in choosing the degree?

Yes No 9 9 50,00% 50,00%



3.- The activities or orientation courses to facilitate my academic integration (library use, virtual classroom, web page ...) have been useful to me



Average of section 3.2

4.- The initial planning and the activities programmed in the teaching guides or in the programs of the different subjects have been respected

DI ANNING EDI ICATIONI

INICOACTOUCTUDEC

| | AVERAGE | | | | | | | | | | |
|-----|--------------------|---|---|---|---|---------|--|--|--|--|--|
| N/C | 1 | 2 | 3 | 4 | 5 | AVERAGE | | | | | |
| 0 | 0 | 6 | 6 | 7 | 3 | 3,32 | | | | | |
| | Average of section | | | | | | | | | | |

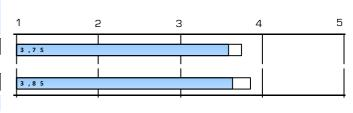


| INFRASTRUCTURES |
|-----------------|
| |

5.- The teaching spaces are suitable for the development of the degree program (theory classrooms, practice classrooms, computer rooms and laboratories)

6.- The learning spaces for work and group study (reading classrooms, spaces for group work) and their equipment are suitable

| | Stron | AVERAGE | | | | |
|-----|-------|---------|---|----|---|---------|
| N/C | 1 | 2 | 3 | 4 | 5 | AVERAGE |
| 0 | 2 | 2 | 4 | 9 | 5 | 3,59 |
| | | | | | | |
| 0 | 0 | 3 | 4 | 13 | 2 | 3,64 |
| | | 3,61 | | | | |



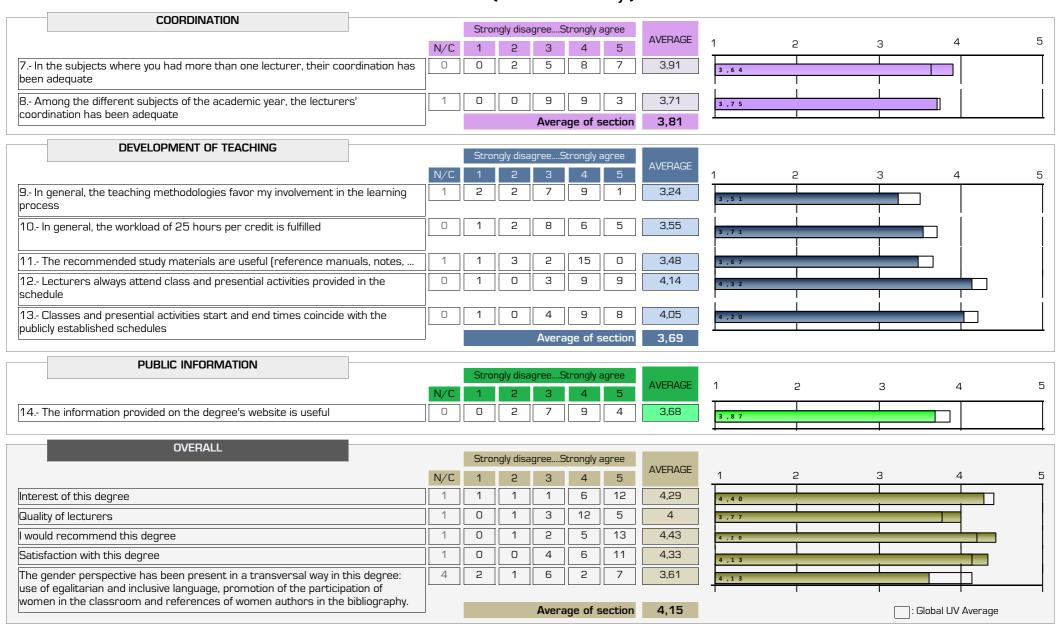
Printing date: 12/11/2024

: Global UV Average

ACADEMIC YEAR: 23-24

Printing date: 12/11/2024

RUCT: 2502257





ACADEMIC YEAR: 23-24

1206.- GRADO EN ODONTOLOGÍA

| ORGANIZATION OF TEACHING | | | | | | 9 | STUDENT ORIENT | TATION | | PLANI | INFRASTRUCTURES | | | | | | | |
|--------------------------|-----------|------------------------------|---------|---------|---|---------|--|---------------------------------------|--------------------|---|---|---------|--------------------|---------------------|---------|---------|---------|--------------------|
| EVOLUTION | | #.Incidents have been solved | | | 3orientation activities have been usefull | | #.guidance activities have been held | #.I received satisfactory information | Average of section | #.guides provided have been helpful | 4.The initial planninghave been respected | | Average of section | spaces are suitable | | 3 | | Average of section |
| A. year | Collected | nºsurv. AVERAGE | nºsurv. | AVERAGE | nºsurv. | AVERAGE | nºsurv. AVERAGE | nºsurv. AVERA0 | GE . | nºsurv. AVERAGE | nºsurv. | AVERAGE | | nºsurv. | AVERAGE | nºsurv. | AVERAGE | |
| 23-24 | 22 | * | 22 | 3,18 | 20 | 3,2 | * | * | 3,2 | * | 22 | 3,32 | 3,32 | 22 | 3,59 | 22 | 3,64 | 3,61 |
| 22-23 | 15 | * | 15 | 4 | 14 | 4,29 | * | * | 4,29 | * | 15 | 3,47 | 3,47 | 15 | 3,73 | 15 | 4,53 | 4,13 |
| 21-22 | 16 | * | 16 | 3 | 16 | 4,12 | * | * | 4,12 | * | 16 | 3,44 | 3,44 | 16 | 3,5 | 15 | 4 | 3,74 |
| 20-21 | 17 | * | 17 | 3,24 | 16 | 3,69 | * | * | 3,69 | * | 16 | 3,19 | 3,19 | 17 | 2,88 | 16 | 2,44 | 2,67 |
| 19-20 | 9 | * | 9 | 4 | 9 | 3,89 | * | * | 3,89 | * | 9 | 3,33 | 3,33 | 9 | 3,67 | 9 | 3,67 | 3,67 |
| 18-19 | 7 | * | 7 | 3,57 | 7 | 3,71 | * | * | 3,71 | * | 7 | 3,57 | 3,57 | 7 | 2,86 | 7 | 3,86 | 3,36 |

| | | COO | DRDINAT | ION | | DEVELOPMENT OF TEACHING | | | | | | | | | PUBLIC INFORMATION | | | | |
|---------|-----------|-----------------------------------|---------|--|--------------------------|--|---------|---|---------|------------------------------------|---|---------|-------------------------------------|---------|--|---------|--------------------------|--------------------|---|
| | coordinat | subject, ion between turers | between | rdination lecturers of nt subjects | Average of section | 9teaching methodologies promote students' involvement | | 10.The workload of 25 hours per credit is fulfilled | | #.Suplementary academic activities | 11.Recommended study materials are useful | | 12.Lecturers always attend class | | 13.Start and end times coincide with the established | | Average of section | provid degree's | information led on the s website is useful |
| A. year | nºsurv. | AVERAGE | nºsurv. | AVERAGE | | nºsurv. | AVERAGE | nºsurv. | AVERAGE | nºsurv. AVERAGE | nºsurv. | AVERAGE | nºsurv. | AVERAGE | nºsurv. | AVERAGE | | nºsurv. | AVERAGE |
| 23-24 | 22 | 3,91 | 21 | 3,71 | 3,81 | 21 | 3,24 | 22 | 3,55 | * | 21 | 3,48 | 22 | 4,14 | 22 | 4,05 | 3,69 | 22 | 3,68 |
| 22-23 | 15 | 3,6 | 15 | 3,6 | 3,6 | 15 | 3,87 | 12 | 3,92 | * | 14 | 4,29 | 15 | 3,87 | 15 | 3,87 | 3,96 | 15 | 4,27 |
| 21-22 | 15 | 3,73 | 16 | 3,62 | 3,68 | 16 | 3,5 | 16 | 3,56 | * | 14 | 3,43 | 16 | 4,44 | 16 | 3,94 | 3,78 | 16 | 3,69 |
| 20-21 | 17 | 3,35 | 16 | 2,94 | 3,15 | 17 | 3,53 | 15 | 3,53 | * | 16 | 3,25 | 17 | 4,47 | 17 | 3,82 | 3,73 | 16 | 3,88 |
| 19-20 | 9 | 3,56 | 9 | 3,33 | 3,44 | 9 | 3,44 | 7 | 3,57 | * | 9 | 4,22 | 9 | 4,33 | 9 | 3,67 | 3,86 | 9 | 4,22 |
| 18-19 | 7 | 3,57 | 7 | 3,57 | 3,57 | 7 | 2,86 | 6 | 3,17 | * | 7 | 3 | 7 | 3,86 | 7 | 4,29 | 3,44 | 7 | 3,29 |

Item deleted by modification of survey

Printing date: 12/11/2024



| | | | | | | | | | • | | | | |
|---------|-------------------------|---------|----------------------|---------|----------------------------------|---------|---------|------------------------|---------------------|--------------------|------|--|--|
| | OVERALL | | | | | | | | | | | | |
| | Interest of this degree | | Quality of lecturers | | I would recommend this degree | | | ion with this egree | The perspection pre | Average of section | | | |
| A. year | nºsurv. | AVERAGE | nºsurv. | AVERAGE | nºsurv. | AVERAGE | nºsurv. | AVERAGE | nºsurv. | AVERAGE | | | |
| 23-24 | 21 | 4,29 | 21 | 4 | 21 | 4,43 | 21 | 4,33 | 18 | 3,61 | 4,15 | | |
| 22-23 | 15 | 4,8 | 15 | 3,87 | 15 | 4,53 | 15 | 4,47 | | * | 4,42 | | |
| 21-22 | 16 | 4,38 | 16 | 4,06 | 16 | 4,06 | 16 | 4,12 | | * | 4,16 | | |
| 20-21 | 17 | 4,59 | 17 | 3,82 | 17 | 4,06 | 16 | 4,25 | | * | 4,18 | | |
| 19-20 | 9 | 4,22 | 9 | 4 | 9 | 4,11 | 9 | 4 | | * | 4,08 | | |
| 18-19 | 7 | 3,86 | 7 | 3,71 | 7 | 4,29 | 7 | 4 | | * | 3,96 | | |

^{*} The average item is calculated from three surveys rating.

Average of a section is calculated by weighting the number of responses for each item.

ACADEMIC YEAR: 23-24

RUCT: 2502257

^{**} The last 6 courses are shown