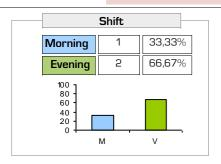
EVALUATION OF DEGREE STUDIES (1st estud survey)

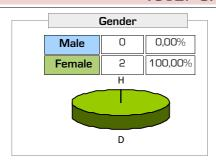
ACADEMIC YEAR: 23-24

Printing date: 12/11/2024

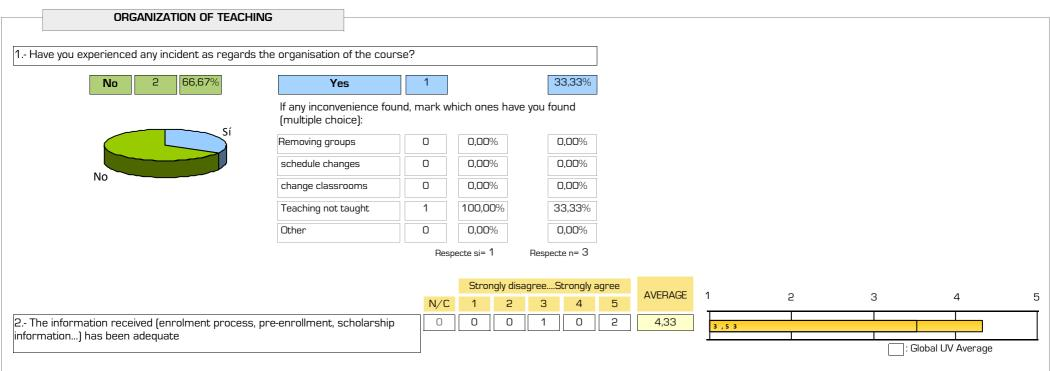
RUCT: 2501493

1302.- GRADO EN CRIMINOLOGÍA





PAU	3	100,00%	AN#RES
FP	0	0,00%	
Over 25	0	0,00%	
Others	0	0,00%	



Surveys period: 17/09/2024 - 13/10/2024

Pg. 1

EVALUATION OF DEGREE STUDIES (1st estud survey)

ACADEMIC YEAR: 23-24

RUCT: 2501493

STUDENT ORIENTATION

Before joining the university, did you participate in activities to get to know the centers, degrees, and the campus of the University of Valencia? (quided tours, laboratory practices, talks, Olympics, competitions, etc.)

Yes No 2 1 66,67% 33,33%



Before joining the University, did you have access to guides, publications and web pages about the degrees offer and the admission process of the University of Valencia?

> Yes No 2 1 66,67% 33,33%

Yes No 2 Π 0,00% 100,00%

influence you in choosing the degree?

3.- The activities or orientation courses to facilitate my academic integration (library use, virtual classroom, web page ...) have been useful to me

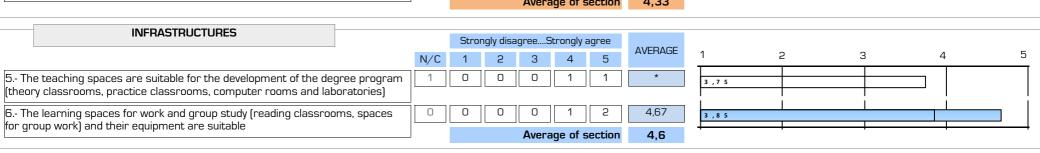
Strongly disagree....Strongly agree **AVERAGE** 5 N/C 0 0 0 0 2 1 4.33 4.33

Average of section

Printing date: 12/11/2024

If you answered yes to any of the two previous questions, did it

PLANNING EDUCATION Strongly disagree....Strongly agree **AVERAGE** 3 5 N/C 4.- The initial planning and the activities programmed in the teaching guides or in 0 0 0 0 2 4,33 the programs of the different subjects have been respected Average of section 4.33



: Global UV Average

Surveys collected: 3 Surveyed population: 114 Surveys period: 17/09/2024 - 13/10/2024

Pg. 2

EVALUATION OF DEGREE STUDIES (1st estud survey)

Printing date: 12/11/2024

RUCT: 2501493





EVALUATION OF DEGREE STUDIES (1st estud survey)

ACADEMIC YEAR: 23-24

1302.- GRADO EN CRIMINOLOGÍA

		ORGANIZATIO	N OF TEA	ACHING		5	STUDENT ORIENT	PLAN	INFRASTRUCTURES									
EVOLUTION		#.Incidents have been solved			3orientation activities have been usefull		#.guidance activities have been held	#.I received satisfactory information	satisfactory of		4.The initial planninghave been respected		Average of section	J		6.The learning spaces are suitable		Average of section
A. year	Collected	nºsurv. AVERAGE	nºsurv.	AVERAGE	nºsurv.	AVERAGE	nºsurv. AVERAGE	nºsurv. AVERA0	GE	nºsurv. AVERAGE	nºsurv.	AVERAGE		nºsurv.	AVERAGE	nºsurv.	AVERAGE	
23-24	3	*	3	4,33	3	4,33	*	*	4,33	*	3	4,33	4,33	2	*	3	4,67	4,6
22-23	15	*	15	3,6	14	3,93	*	*	3,93	*	15	3,67	3,67	14	3,64	13	4,46	4,04
21-22	12	*	12	3,25	12	3,42	*	*	3,42	*	12	3,75	3,75	12	3,5	12	3,75	3,62
20-21	38	*	38	3,55	34	3,62	*	*	3,62	*	37	3,7	3,7	37	3,68	30	3,33	3,52
19-20	15	*	15	3,87	15	3,87	*	*	3,87	*	15	3,67	3,67	15	3,67	15	4,07	3,87
18-19	13	*	13	3,46	13	3,69	*	*	3,69	*	11	3,73	3,73	13	3,77	13	4,54	4,15

		COO	ORDINAT	ION			DEVELOPMENT OF TEACHING												PUBLIC INFORMATION		
	7.In a subject, coordination betweer lecturers				Average of section	methodologies		10.The workload of 25 hours per credit is fulfilled		#.Suplementary academic activities		11.Recommended study materials are useful		12.Lecturers always attend class		13.Start and end times coincide with the established		Average of section	provid degree's	The information rovided on the gree's website is useful	
A. year	nºsurv.	AVERAGE	nºsurv.	AVERAGE		nºsurv.	AVERAGE	nºsurv.	AVERAGE	nºsurv. A	AVERAGE	nºsurv.	AVERAGE	nºsurv.	AVERAGE	nºsurv.	AVERAGE		nºsurv.	AVERAGE	
23-24	3	4	3	4	4	3	4	3	4,33		*	3	4	3	4	3	4	4,07	3	4,33	
22-23	15	3	14	3,21	3,1	14	3,71	14	3,86		*	15	3,53	15	4,13	14	4	3,85	14	3,64	
21-22	11	3,27	12	3,75	3,52	12	3,25	11	3,73		*	12	3,25	12	2,75	11	3,73	3,33	12	3,5	
20-21	36	3,44	37	3,89	3,67	38	3,58	33	3,91		*	38	3,89	38	3,45	38	4,08	3,78	37	3,89	
19-20	15	3,87	15	3,53	3,7	15	3,8	11	4,09		*	14	3,5	15	3,73	15	4,07	3,83	15	4,13	
18-19	12	3,75	13	3,85	3,8	12	2,92	7	4,14		*	12	3,92	13	4,31	13	4,31	3,91	12	4	

Item deleted by modification of survey

Printing date: 12/11/2024



EVALUATION OF DEGREE STUDIES (1st estud survey)

4,1

	OVERALL													
	Interest of this degree		Quality of lecturers		I would recommend this degree		Satisfaction with this degree		The q perspective pres	Average of section				
A. year	nºsurv.	AVERAGE	nºsurv.	AVERAGE	nºsurv.	AVERAGE	nºsurv.	AVERAGE	nºsurv.	AVERAGE				
23-24	3	5	3	4	3	4,67	3	4,33	2	*	4,5			
22-23	15	4,4	15	3,67	15	3,93	15	4,07		*	4,02			
21-22	12	4,25	12	3,5	12	4,17	12	4,08		*	4			
20-21	38	4,26	38	3,76	37	4,08	38	3,92		*	4,01			
19-20	15	4,47	15	3,73	15	4,2	15	4,13		*	4,13			

4,15

13

4,23

13

3,69

4,31

13

18-19

13

ACADEMIC YEAR: 23-24

RUCT: 2501493

Printing date: 12/11/2024

^{*} The average item is calculated from three surveys rating.

Average of a section is calculated by weighting the number of responses for each item.

^{**} The last 6 courses are shown