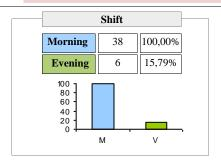



(3th estud survey)

RUCT: 2501685

1203.- GRADO EN LOGOPEDIA



Yes



ORGANIZATION OF TEACHING

1.- Have you experienced any incident as regards the organisation of the course?

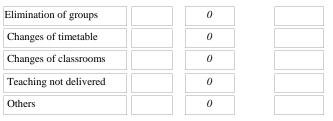
100,00%



38

No

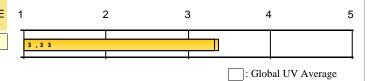
0 If any inconvenience found, mark which ones have you found (multiple choice):



Respecte si = 0Respecte n=38

Strongly disagree....Strongly agree AVERAGE 1 N/C 5 2 5 12 15 0 4 3,37

0,00%



2.- The information received (enrolment process, pre-enrollment, scholarship information...) has been adequate

Surveys collected: 38 Surveyed population: 57

Surveys period: 13/09/2023 - 22/10/2023

Printing date: 31/10/2023

ACADEMIC YEAR: 22-23

VNIVERSITAT ID VALÈNCIA

(3th estud survey)

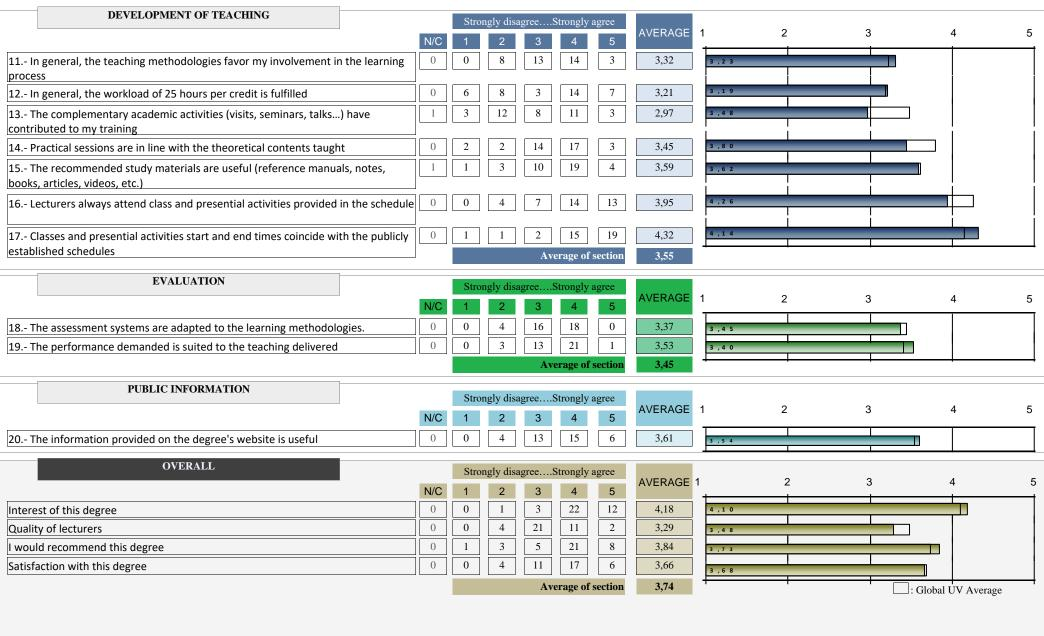


2501685



(3th estud survey)

EVALUATION OF DEGREE STUDIES



Printing date: 31/10/2023

EVALUATION OF DEGREE STUDIES

VNIVERSITAT ID VALÈNCIA

(3th estud survey)

1203.- GRADO EN LOGOPEDIA

ACADEMIC YEAR:

22-23

		ORGANIZATIO	ON OF TE	EACHING			PLAN	NING E	DUCATION					AINING GRAMME	INFRASTRUCTURES					
EVOLUTION		#.Incidents have been solved	received (enrolment		#.guides provided have been helpful	3.The inicial planning have been respected		O ,		5.contents have not been repeated		Average of section	studied and their		7.The teaching spaces are suitable		8.The learning spaces are suitable		Average of section	
A. year	Collected	n°surv. AVERAGI	E n°surv.	AVERAGE	n°surv. AVERAGE	nºsurv.	AVERAGE	n°surv.	AVERAGE	n°surv.	AVERAGE		n°surv.	AVERAGE	nºsurv.	AVERAGE	n°surv.	AVERAGE	١	
22-23	38	*	38	3,37	*	37	3,73	37	3,57	38	2,53	3,27	38	3,55	38	3,37	38	3,11	3,24	
21-22	18	**	18	3,83	3fc	18	4,06	18	3,72	18	2,83	3,54	18	3,78	18	3,33	14	3,79	3,53	
20-21	31	aje	30	3,73	β¢	30	3,8	30	3,73	31	3,39	3,64	30	3,83	31	3,81	26	3,5	3,67	
19-20	16	*	16	2,69	»(c	16	3,31	16	3,25	16	2,31	2,96	16	3,38	16	3,62	16	3,25	3,44	
18-19	37	*	36	3,64	β¢	37	3,73	37	3,62	36	2,08	3,15	37	3,43	37	2,92	37	3,65	3,28	
17-18	29	*	29	3,86	*	29	3,69	29	3,59	29	3,41	3,56	29	3,76	29	3,45	28	3,71	3,58	

	COORDINATION						DESENVOLUPAMENT DE L'ENSENYAMENT													
	9.In a subject coordination between lecturers		10.Coordination between lecturers of different subjects		Average 11teaching methodologies section favoy my		12.The workload of 25 hours per credit is fulfilled		13.Complementary academic activities		14.Practical sessions are in line with the theory		15.Recommended study materials are useful		16.Lecturers always attend class		17.Start and end times coincide with the established		Average of section	
A. year	n°surv.	AVERAGE	n°surv.	AVERAGE		n°surv.	AVERAGE	n°surv.	AVERAGE	n°surv.	AVERAGE	nºsurv.	AVERAGE	n°surv.	AVERAGE	n°surv.	AVERAGE	nºsurv.	AVERAGE	
22-23	38	3,63	38	3,26	3,45	38	3,32	38	3,21	37	2,97	38	3,45	37	3,59	38	3,95	38	4,32	3,55
21-22	18	3,83	18	3,56	3,69	18	3,06	17	3,71	15	3,53	18	3,89	17	3,59	18	4,06	18	4,22	3,73
20-21	31	3,74	31	3,74	3,74	31	3,71	28	3,64	24	3,83	31	4,26	30	4,13	31	4,55	31	4,58	4,12
19-20	16	2,94	16	2,75	2,84	16	2,94	15	3,13	14	3,43	16	3,12	15	3,8	16	4,38	16	4,19	3,57
18-19	37	3,54	37	3,05	3,3	36	3,39	32	3,75	34	3,94	37	3,97	35	4,2	37	4,35	35	4,26	3,98
17-18	27	3,89	29	3,45	3,66	29	3,31	26	3,69	29	3,83	29	3,72	28	4,18	29	3,72	28	3,79	3,75

Item deleted by modification of survey

22-23

VNIVERSITAT ID VALÈNCIA

(3th estud survey)

		EV	ALUATI	ION			UBLIC RMATION	OVERALL												
	18.The assessment systems are adapted to the		19.The performance demanded is suited to the teaching		Average of section	20.The information provided on the website		Interest of this degree		Quality of lecturers		I would recommend this degree		Satisfaction with this degree		Average of section				
A. year	n°surv.	AVERAGE	n°surv.	AVERAGE		n°surv.	AVERAGE	n°surv.	AVERAGE	nºsurv.	AVERAGE	n°surv.	AVERAGE	n°surv.	AVERAGE					
22-23	38	3,37	38	3,53	3,45	38	3,61	38	4,18	38	3,29	38	3,84	38	3,66	3,74				
21-22	18	3,61	18	3,61	3,61	16	4,12	18	4,39	18	3,22	18	4,06	18	3,83	3,88				
20-21	30	3,7	31	3,65	3,67	29	4,24	29	4,59	30	3,57	30	4,43	29	4,28	4,21				
19-20	16	3,56	16	3,06	3,31	16	3,31	16	4,06	16	3,19	16	3,88	16	3,81	3,73				
18-19	34	3,68	35	3,54	3,61	35	3,86	36	4,25	36	3,75	36	4,22	36	3,97	4,05				
17-18	27	3,67	28	3,71	3,69	26	3,92	28	4,29	28	3,39	29	4,17	29	4	3,96				

^{*} The average item is calculated from three surveys rating.

Average of a section is calculated by weighting the number of responses for each item.

^{**} The last 6 courses are shown