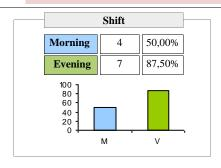
22-23

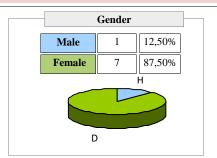


(3th estud survey)

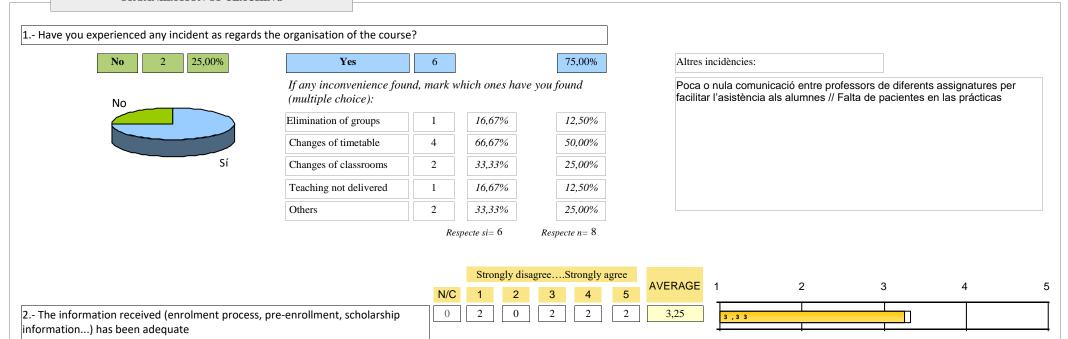
**RUCT: 2502259** 

### 1208.- GRADO EN PODOLOGÍA





#### ORGANIZATION OF TEACHING



Surveys collected: 8
Surveyed population: 48

Surveys period: 13/09/2023 - 22/10/2023

Printing date: 31/10/2023

: Global UV Average

### **EVALUATION OF DEGREE STUDIES**

**ACADEMIC YEAR:** 

22-23

2502259

(3th estud survey)



Printing date: 31/10/2023

Surveys period: 13/09/2023 - 22/10/2023

Pg. 2

2502259



(3th estud survey)

EVALUATION OF DEGREE STUDIES

DEVELOPMENT OF TEACHING Strongly disagree....Strongly agree AVERAGE 2 3 5 0 2,5 11.- In general, the teaching methodologies favor my involvement in the learning process 3.2 12.- In general, the workload of 25 hours per credit is fulfilled 3 2 3,5 13.- The complementary academic activities (visits, seminars, talks...) have contributed to my training 14.- Practical sessions are in line with the theoretical contents taught 3.25 2 2 15.- The recommended study materials are useful (reference manuals, notes, 3,38 3,62 books, articles, videos, etc.) 16.- Lecturers always attend class and presential activities provided in the schedule 0 0 2 5 0 3,5 4,26 3,25 4,14 17.- Classes and presential activities start and end times coincide with the publicly 0 established schedules Average of section 3,23 **EVALUATION** Strongly disagree....Strongly agree AVERAGE 1 2 3 5 2 2 0 18.- The assessment systems are adapted to the learning methodologies. 2 1 2,29 0 2 3 2 0 2,38 19.- The performance demanded is suited to the teaching delivered 3,40 Average of section 2.33 PUBLIC INFORMATION Strongly disagree....Strongly agree AVERAGE 1 2 3 5 5 0 2 3 1 3,57 20.- The information provided on the degree's website is useful OVERALL Strongly disagree....Strongly agree **AVERAGE 1** N/C 5 3 3,75 Interest of this degree 0 5 0 0 2 2 0 3 Quality of lecturers 3,48 I would recommend this degree 2 0 1 3 1 3,14 0 0 3 4 0 3,38 Satisfaction with this degree 3,68 3.32 Average of section : Global UV Average

Printing date: 31/10/2023

## **EVALUATION OF DEGREE STUDIES**

**ACADEMIC YEAR:** 

(3th estud survey)

# 1208.- GRADO EN PODOLOGÍA

		ORGANIZATI	ON OF TE	EACHING			PLAN	NING E	DUCATION					AINING GRAMME	INFRASTRUCTURES					
EVOLUTION		#.Incidents have been solved	en received (enrolment		#.guides provided have been helpful	planning have been respected atti		abil attitu	4.Knowledge, abilities and attitudes in the		5.contents have not been repeated		6.The subjects studied and their contents are		7.The teaching spaces are suitable		8.The learning spaces are suitable		Average of section	
A. year	Collected	n°surv. AVERAGI	E n°surv.	. AVERAGE	n°surv. AVERAGE	n°surv.	AVERAGE	$n^o surv. \\$	AVERAGE	n°surv.	AVERAGE		n°surv.	AVERAGE	n°surv.	AVERAGE	nºsurv.	AVERAGE	١	
22-23	8	*	8	3,25	*	8	2,12	7	2,86	8	2,75	2,57	8	3,25	8	3,25	8	2,75	3	
21-22	7	**	7	2,71	»Įc	7	2,43	7	2,71	7	2,86	2,67	7	2,71	7	2,71	7	3	2,86	
20-21	11	aje.	11	3,09	βįc	11	2,36	11	2,36	11	2	2,24	11	2,55	11	2,45	10	2,5	2,48	
19-20	8	*	8	2,5	»(c	8	3	8	4,12	8	3,62	3,58	8	4	8	2	8	2,5	2,25	
18-19	4	*	4	3	*	4	3	4	3,75	4	2,75	3,17	4	4,25	4	1,5	4	2,5	2	
17-18	5	*	5	2,6	*	5	3,6	5	3,2	4	2,25	3,07	5	3,6	5	2,2	5	2,6	2,4	
		COODDINA							DECENI	ZOL LIDA MEN	T DE LIE	NICTONIX	MENT							

	COORDINATION						DESENVOLUPAMENT DE L'ENSENYAMENT													
	9.In a subject coordination between lecturers		10.Coordination between lecturers of different subjects		Average of section	methodologies		12.The workload of 25 hours per credit is fulfilled		13.Complementary academic activities		14.Practical sessions are in line with the theory		15.Recommended study materials are useful		16.Lecturers always attend class		17.Start and end times coincide with the established		Average of section
A. year	n°surv.	AVERAGE	n°surv.	AVERAGE		n°surv.	AVERAGE	n°surv.	AVERAGE	n°surv.	AVERAGE	n°surv.	AVERAGE	n°surv.	AVERAGE	nºsurv.	AVERAGE	nºsurv.	AVERAGE	
22-23	8	3,38	8	2,12	2,75	8	2,5	5	3,2	8	3,5	8	3,25	8	3,38	8	3,5	8	3,25	3,23
21-22	7	2,86	7	2,14	2,5	7	2,43	6	2,83	6	3,5	7	3,57	7	3,29	7	3,29	7	3,14	3,15
20-21	11	2,18	11	1,82	2	11	2,55	11	2,45	10	2,4	11	2,55	11	2,55	10	2	11	2	2,36
19-20	8	3,38	8	2,62	3	8	3,75	7	4,14	8	2,75	8	3,5	7	4	8	4	8	3,62	3,67
18-19	4	4,25	3	3	3,71	4	3,75	3	3	4	4,25	4	4	4	3,75	4	3,75	4	4,25	3,85
17-18	5	3,2	5	2,8	3	5	2,8	3	2,67	4	2,75	5	3,6	5	3,8	5	3,6	5	3,4	3,28

# Item deleted by modification of survey

22-23

22-23



(3th estud survey)

**ACADEMIC YEAR:** 

		EV	ALUATI	ION			UBLIC RMATION			OVERALL									
	18.The assessment systems are adapted to the		19.The performance demanded is suited to the teaching		Average of section	provided on the		Interest of this degree		Quality of lecturers		I would recommend this degree		Satisfaction with this degree		Average of section			
A. year	n°surv.	AVERAGE	n°surv.	AVERAGE		n°surv.	AVERAGE	n°surv.	AVERAGE	$n^o surv. \\$	AVERAGE	nºsurv.	AVERAGE	n°surv.	AVERAGE				
22-23	7	2,29	8	2,38	2,33	7	3,57	8	3,75	8	3	7	3,14	8	3,38	3,32			
21-22	7	3,14	7	2,57	2,86	7	2,86	7	3	7	3,29	7	2,29	7	2,71	2,82			
20-21	10	2,3	10	2	2,15	9	2,33	8	3,38	8	2,12	8	2,5	8	2,5	2,62			
19-20	8	3,5	7	3,43	3,47	7	2,86	8	4,5	8	3,88	8	3,62	8	3,75	3,94			
18-19	4	3,5	4	3	3,25	3	3	3	4,67	4	3,5	4	3,25	4	3,25	3,6			
17-18	5	3	5	3	3	5	3,4	3	4	5	3,2	5	3,6	5	3,6	3,56			

<sup>\*</sup> The average item is calculated from three surveys rating.

Average of a section is calculated by weighting the number of responses for each item.

Printing date: 31/10/2023

<sup>\*\*</sup> The last 6 courses are shown