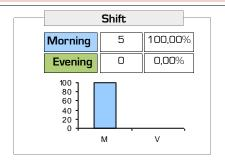
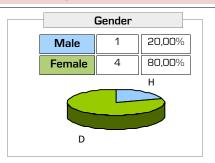
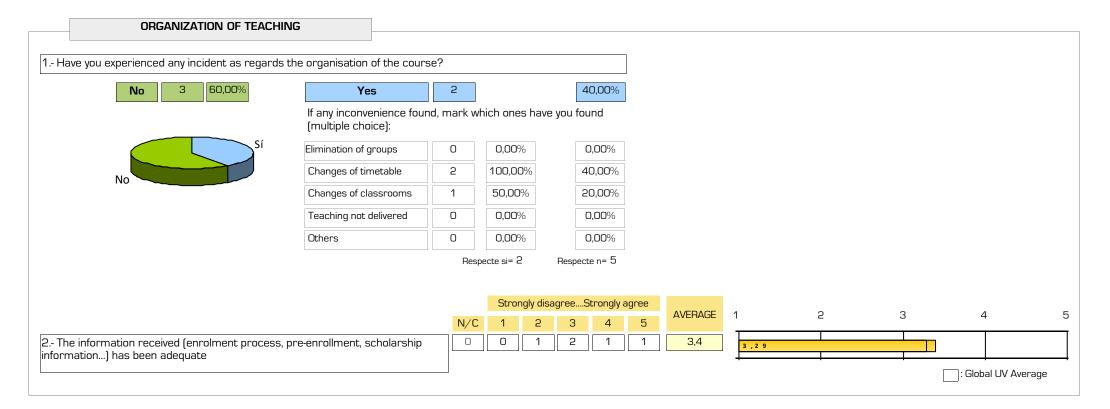
ACADEMIC YEAR: 23-24

Printing date: 19/12/2024

1211.- DOBLE GRADO EN FARMACIA Y NUTRICIÓN HUMANA Y DIETÉTICA









ACADEMIC YEAR: 23-24

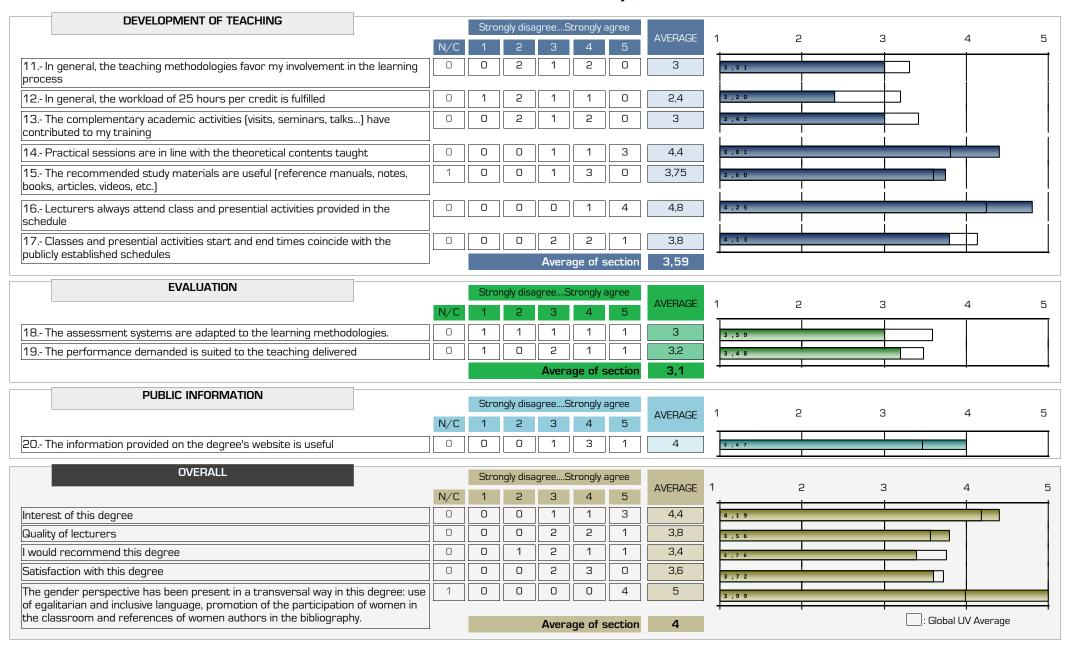
Printing date: 19/12/2024





ACADEMIC YEAR: 23-24

Printing date: 19/12/2024





ACADEMIC YEAR: 23-24

1211.- DOBLE GRADO EN FARMACIA Y NUTRICIÓN HUMANA Y DIETÉTICA

		ORGANIZATIO		PLAN	DUCATION			INING RAMME	INFRASTRUCTURES										
EVOLUTION		#.Incidents have been solved	received	nformation (enrolment cess,)				4.Knowledge, abilities and attitudes in the guides		5.contents have not been repeated		of			7.The teaching spaces are suitable		8.The learning spaces are suitable		Average of section
A. year	Collected	nºsurv. AVERAGE	nºsurv.	AVERAGE	nºsurv. AVERAGE	nºsurv.	AVERAGE	nºsurv.	AVERAGE	nºsurv.	AVERAGE		nºsurv.	AVERAGE	nºsurv.	AVERAGE	nºsurv.	AVERAGE	
23-24	5	*	5	3,4	*	5	3,6	5	3,6	5	2,6	3,27	5	3,6	5	4,4	5	4,6	4,5

		CO	ORDINAT	ION		DESENVOLUPAMENT DE L'ENSENYAMENT														
	9.In a subject coordination between lecturers		10.Coordination between lecturers of different subjects		Average of section	methodologies favoy 25 hours per cred		per credit is			14.Practical sessions are in line with the theory		15.Recommended study materials are useful		16.Lecturers always attend class		17.Start and end times coincide with the established		Average of section	
A. year	nºsurv.	AVERAGE	nºsurv.	AVERAGE		nºsurv.	AVERAGE	nºsurv.	AVERAGE	nºsurv.	AVERAGE	nºsurv.	AVERAGE	nºsurv.	AVERAGE	nºsurv.	AVERAGE	nºsurv.	AVERAGE	
23-24	5	3,6	5	3,2	3,4	5	3	5	2,4	5	3	5	4,4	4	3,75	5	4,8	5	3,8	3,59

Item deleted by modification of survey



ACADEMI	CV	EVD.	23-	2/
ALADEIVII	LI	CAK:	حى-	24

	EVALUATION					PUBLIC INFORMATION			OVERALL												
	18.The assessment systems are adapted to the learning methodologies.		19.The performance demanded is suited to the teaching delivered		Average of section	provided on the		Interest of this degree		Quality of lecturers		I would recommend this degree		Satisfaction with this degree		The gender perspective has been present		Average of section			
A. year	nºsurv.	AVERAGE	nºsurv.	AVERAGE		nºsurv.	AVERAGE	nºsurv.	AVERAGE	nºsurv.	AVERAGE	nºsurv.	AVERAGE	nºsurv.	AVERAGE	nºsurv.	AVERAGE				
23-24	5	3	5	3,2	3,1	5	4	5	4,4	5	3,8	5	3,4	5	3,6	4	5	4			

^{*} The average item is calculated from three surveys rating.

Average of a section is calculated by weighting the number of responses for each item.

^{* *} The last 6 courses are shown