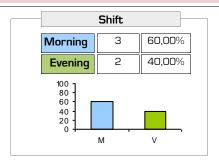

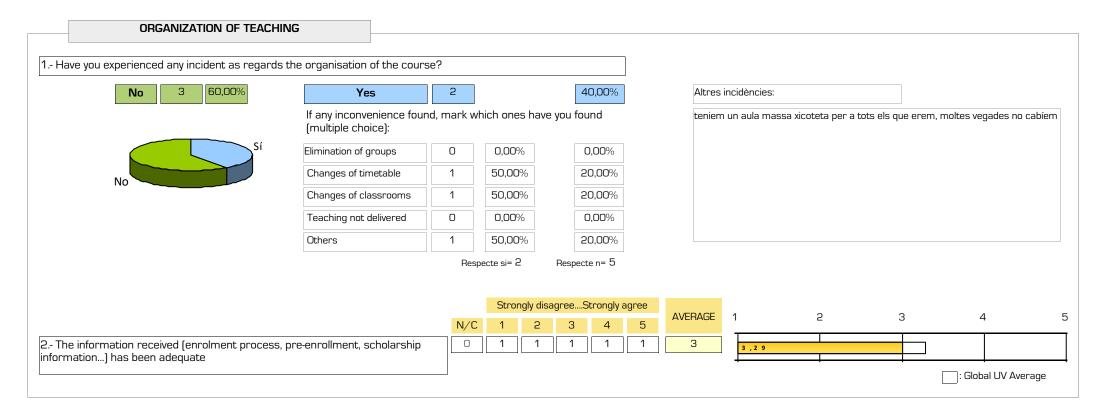
**ACADEMIC YEAR: 23-24** 

RUCT: 2501493

#### 1302.- GRADO EN CRIMINOLOGÍA







Surveys collected: 5
Surveyed population: 91

Surveys period: 17/09/2024 - 13/10/2024

Printing date: 12/11/2024

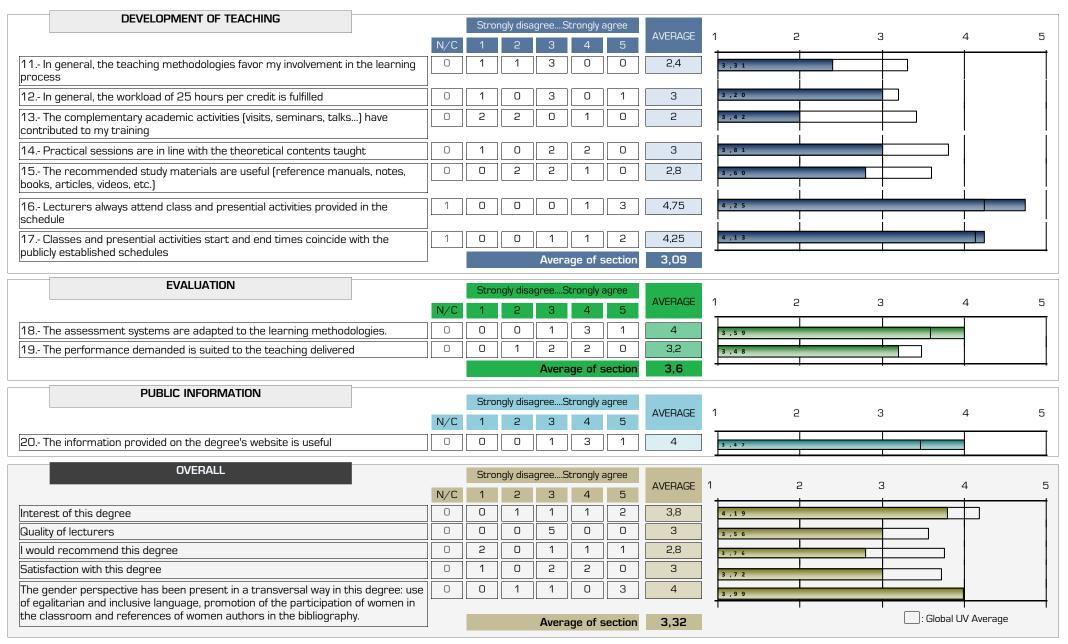
Printing date: 12/11/2024





**ACADEMIC YEAR: 23-24** 

Printing date: 12/11/2024





**ACADEMIC YEAR: 23-24** 

#### 1302.- GRADO EN CRIMINOLOGÍA

		ORGANIZATIO		PLANNING EDUCATION										INFRASTRUCTURES						
EVOLUTION		#.Incidents have been solved			#.guides provided have been helpful		3.The inicial planning have been respected		4.Knowledge, abilities and attitudes in the guides		5.contents have not been repeated		Average of section	6.The subjects studied and their contents are suited		7.The teaching spaces are suitable		8.The learning spaces are suitable		Average of section
A. year	Collected	nºsurv. AVERAGE	nºsurv.	AVERAGE	nºsurv. A	VERAGE	nºsurv.	AVERAGE	nºsurv.	AVERAGE	nºsurv.	AVERAGE		nºsurv.	AVERAGE	nºsurv.	AVERAGE	nºsurv.	AVERAGE	
23-24	5	*	5	3		*	5	3,6	5	3,8	5	1,2	2,87	5	3,2	5	2,6	5	3,2	2,9
22-23	11	*	11	3,09		*	11	3,36	11	3,73	11	2,55	3,21	10	3,8	11	3,09	10	3,5	3,29
21-22	12	*	12	2,92		*	12	3,58	12	3,25	12	3,08	3,31	12	3,25	12	2,92	11	3,27	3,09
20-21	37	*	37	2,81		*	37	3,16	36	3,42	37	2,59	3,05	37	3,41	37	2,95	35	3	2,97
19-20	12	*	12	3,67		*	12	3,58	12	3,5	12	2,58	3,22	12	3,67	12	3,92	12	3,75	3,83
18-19	13	*	13	3,31		*	13	3,85	13	3,77	13	2,38	3,33	13	3,77	13	3,54	13	3,77	3,65

	COORDINATION						DESENVOLUPAMENT DE L'ENSENYAMENT																																															
	9.In a subject coordination between lecturers		10.Coordination between lecturers of different subjects		between lecturers of		between lecturers of		between lecturers of		between lecturers of		between lecturers of		between lecturers of		between lecturers of		between lecturers of		between lecturers of		between lecturers of		between lecturers of		between lecturers of		between lecturers of		between lecturers of		between lecturers of		between lecturers of		between lecturers of		Average of section	methodo	ceaching ologies favoy olvement	25 hours	workload of s per credit is fulfilled		nplementary iic activities	are in li	ical sessions ne with the heory	study ma	mmended sterials are seful		rers always d class	times co	rt and end pincide with stablished	Average of section
A. year	nºsurv.	AVERAGE	nºsurv.	AVERAGE		nºsurv.	AVERAGE	nºsurv.	AVERAGE	nºsurv.	AVERAGE	nºsurv.	AVERAGE	nºsurv.	AVERAGE	nºsurv.	AVERAGE	nºsurv.	AVERAGE	"																																		
23-24	5	2,2	5	2,8	2,5	5	2,4	5	3	5	2	5	3	5	2,8	4	4,75	4	4,25	3,09																																		
22-23	11	2,91	11	3,09	3	11	3,55	10	3,4	11	3,45	9	3,89	11	3,18	11	3,82	11	4,36	3,66																																		
21-22	12	2,33	12	2,42	2,38	11	3	12	3,83	12	3	12	3,25	12	2,92	12	4	11	4,09	3,44																																		
20-21	37	2,97	37	3,16	3,07	37	3,03	36	2,92	37	2,76	37	3,14	37	3,3	37	3,76	37	4,05	3,28																																		
19-20	12	3,67	12	3,17	3,42	12	3,5	10	4,1	11	4,27	10	3,8	10	4	12	4,08	11	4,27	4																																		
18-19	13	2,92	13	3,38	3,15	13	3,62	12	3,75	13	3,08	13	3,69	13	3,77	13	4,23	13	4,38	3,79																																		

# Item deleted by modification of survey



	EVALUATION						JBLIC RMATION	OVERALL													
	18.The assessment systems are adapted to the learning methodologies.		19.The performance demanded is suited to the teaching delivered		of	provid	information ed on the bsite			Quality of lecturers		I would recommend this degree		Satisfaction with this degree		The gender perspective has been present		Average of section			
A. year	nºsurv.	AVERAGE	nºsurv.	AVERAGE		nºsurv.	AVERAGE	nºsurv.	AVERAGE	nºsurv.	AVERAGE	nºsurv.	AVERAGE	nºsurv.	AVERAGE	nºsurv.	AVERAGE				
23-24	5	4	5	3,2	3,6	5	4	5	3,8	5	3	5	2,8	5	3	5	4	3,32			
22-23	11	3,45	11	3,82	3,64	11	3,18	11	4,64	11	3,45	11	4,45	11	4,18		*	4,18			
21-22	12	3,25	12	3,25	3,25	12	3,25	12	4	12	3,25	12	3,17	12	3,17		*	3,4			
20-21	35	3,34	36	3,17	3,25	36	2,92	36	3,81	36	3,61	35	3,4	36	3,31		*	3,53			
19-20	11	3,73	11	3,45	3,59	12	3,67	11	4,18	11	3,91	11	3,91	11	3,82		*	3,95			
18-19	13	3,69	13	3,85	3,77	13	3,23	12	4,42	12	3,58	12	3,92	12	3,58		*	3,88			

<sup>\*</sup> The average item is calculated from three surveys rating.

Average of a section is calculated by weighting the number of responses for each item.

**ACADEMIC YEAR: 23-24** 

<sup>\*\*</sup> The last 6 courses are shown