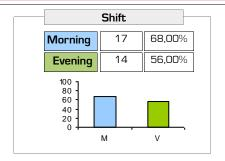
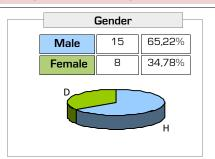
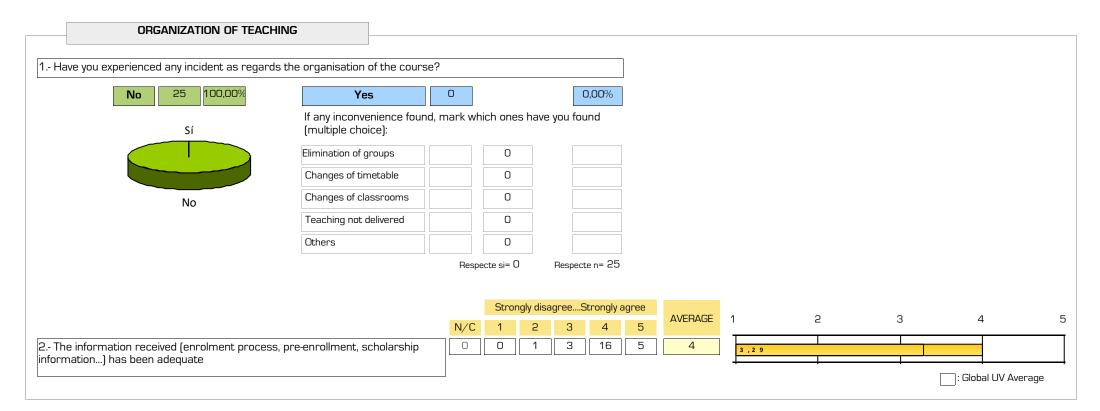
ACADEMIC YEAR: 23-24

RUCT: 2503664

1406.- GRADO EN CIENCIA DE DATOS







Surveys collected: 25
Surveyed population: 65

Surveys period: 17/09/2024 - 13/10/2024

Printing date: 12/11/2024

ACADEMIC YEAR: 23-24

Printing date: 12/11/2024

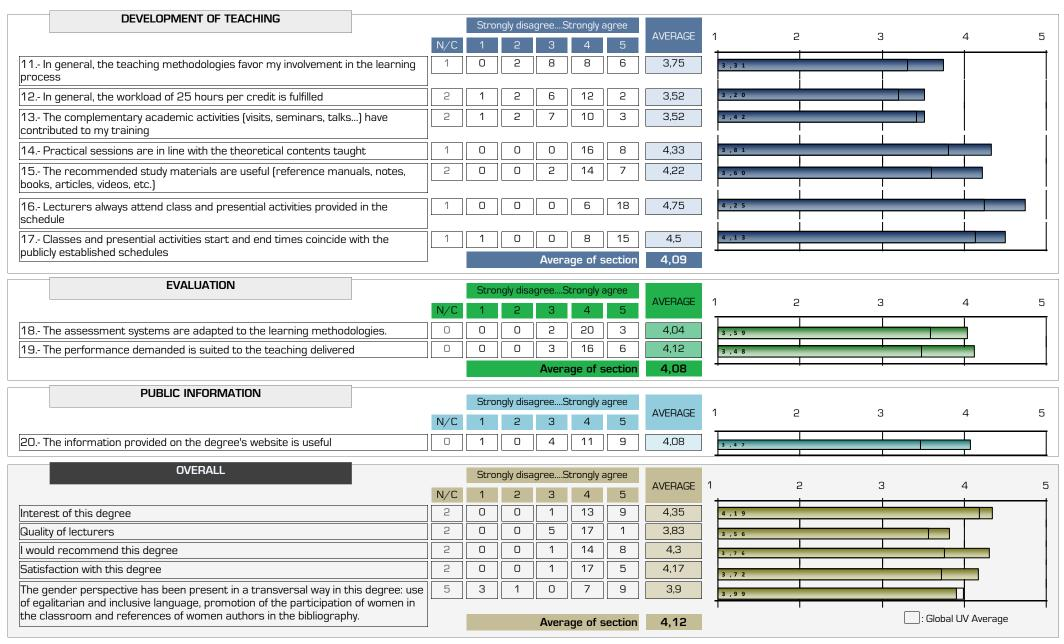
RUCT: 2503664





ACADEMIC YEAR: 23-24

Printing date: 12/11/2024





ACADEMIC YEAR: 23-24

1406.- GRADO EN CIENCIA DE DATOS

		ORGANIZATIO	N OF TE	ACHING		DUCATION		NINING GRAMME	INFRASTRUCTURES										
EVOLUTION		#.Incidents have been solved	2.The information received (enrolment process,)					4.Knowledge, abilities and attitudes in the guides		5.contents have not been repeated		Average of section	6.The subjects studied and their contents are suited		7.The teaching spaces are suitable		8.The learning spaces are suitable		Average of section
A. year	Collected	nºsurv. AVERAGE	nºsurv.	AVERAGE	nºsurv. AVERAGE	nºsurv.	AVERAGE	nºsurv.	AVERAGE	nºsurv.	AVERAGE		nºsurv.	AVERAGE	nºsurv.	AVERAGE	nºsurv.	AVERAGE	
23-24	25	*	25	4	*	24	4,12	24	4,08	24	3,54	3,92	24	4,08	25	4,52	24	4,33	4,43
22-23	9	*	9	3,56	*	9	4,11	9	3,67	9	3,44	3,74	9	3,67	9	3,89	9	3,89	3,89
21-22	34	*	33	3,67	*	33	4,06	33	3,94	32	3,28	3,77	34	3,41	34	3,74	33	3,85	3,79
20-21	20	*	19	3	*	20	3,65	20	3,8	20	1,85	3,1	20	3,55	20	3,75	18	3,39	3,58
		COODDINA			DESCRIPTION AND A SERVICE DE LICENSES PARTIES														

	COORDINATION						DESENVOLUPAMENT DE L'ENSENYAMENT														
	9.In a subject coordination between lecturers		10.Coordination between lecturers of different subjects		Average of section	11teaching methodologies favoy my involvement		12.The workload of 25 hours per credit is fulfilled		13.Complementary academic activities		14.Practical sessions are in line with the theory		15.Recommended study materials are useful		16.Lecturers always attend class		17.Start and end times coincide with the established		Average of section	
A. year	nºsurv.	AVERAGE	nºsurv.	AVERAGE		nºsurv.	AVERAGE	nºsurv.	AVERAGE	nºsurv.	AVERAGE	nºsurv.	AVERAGE	nºsurv.	AVERAGE	nºsurv.	AVERAGE	nºsurv.	AVERAGE		
23-24	24	3,88	24	4,08	3,98	24	3,75	23	3,52	23	3,52	24	4,33	23	4,22	24	4,75	24	4,5	4,09	
22-23	9	3,89	9	3,33	3,61	9	3,11	9	3,44	9	3,33	9	3,89	8	3,38	9	4,11	9	4,33	3,66	
21-22	34	3,76	34	3,62	3,69	33	3,45	33	3,18	32	3,62	31	4,03	31	3,61	33	4,58	33	4,58	3,87	
20-21	20	3,35	20	2,6	2,98	20	3,4	19	2,21	19	3,47	20	3,85	19	3,84	20	4,5	20	4,65	3,72	

Item deleted by modification of survey



		E/	/ALUATIO	NC			JBLIC RMATION	OVERALL													
	18.The assessment systems are adapted to the learning methodologies.		19.The performance demanded is suited to the teaching delivered		of	provided on the		Interest of this degree		Quality of lecturers		I would recommend this degree		Satisfaction with this degree		The gender perspective has been present		Average of section			
A. year	nºsurv.	AVERAGE	nºsurv.	AVERAGE		nºsurv.	AVERAGE	nºsurv.	AVERAGE	nºsurv.	AVERAGE	nºsurv.	AVERAGE	nºsurv.	AVERAGE	nºsurv.	AVERAGE				
23-24	25	4,04	25	4,12	4,08	25	4,08	23	4,35	23	3,83	23	4,3	23	4,17	20	3,9	4,12			
22-23	9	3,56	9	3,67	3,61	9	3,33	9	4	9	3,44	9	3,89	9	3,67		*	3,75			
21-22	32	3,78	32	3,78	3,78	29	3,52	33	4,21	33	3,79	33	4,06	32	3,91		*	3,99			
20-21	20	3,7	20	3,6	3,65	18	3,56	20	4,3	20	3,7	20	4,1	20	3,85		*	3,99			

^{*} The average item is calculated from three surveys rating.

Average of a section is calculated by weighting the number of responses for each item.

ACADEMIC YEAR: 23-24

^{* *} The last 6 courses are shown