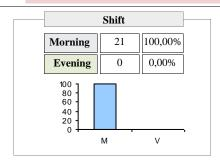
21-22

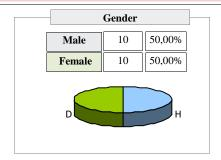
EVALUATION OF DEGREE STUDIES.

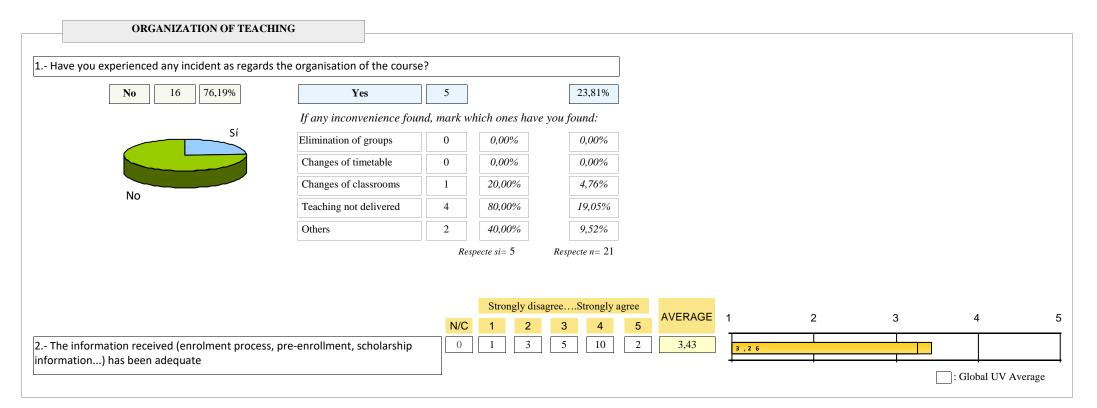
ACADEMIC YEAR:

(3th estud survey)

1922.- PROGRAMA DOBLE TITULACIÓN DERECHO-CIENCIAS POLÍTICAS







Surveys collected: 21
Surveyed population: 73

Surveys period: 13/09/2022 - 14/10/2022

Printing date: 19/10/2022



ACADEMIC YEAR:

21-22

(3th estud survey)



: Global UV Average

Surveys collected: 21
Surveyed population: 73

Surveys period: 13/09/2022 - 14/10/2022

Pg. 2

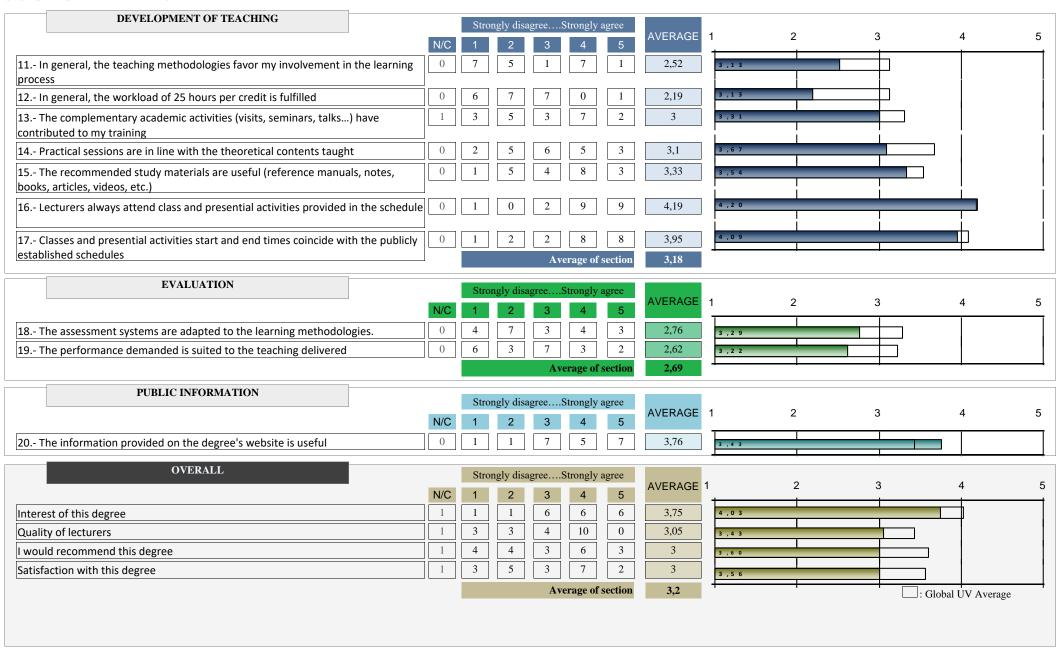
Printing date: 19/10/2022

EVALUATION OF DEGREE STUDIES.

ACADEMIC YEAR:

21-22

(3th estud survey)



Surveys collected: 21 Surveys period: 13/09/2022 - 14/10/2022

Printing date: 19/10/2022

Pg. 3



ACADEMIC YEAR:

21-22

1922

VNIVERSITAT ID VALÈNCI

(3th estud survey)

 Surveys collected: 21
 Surveys period: 13/09/2022 - 14/10/2022
 Printing date: 19/10/2022
 Printing date: 19/10/2022

EVALUATION OF DEGREE STUDIES.

ACADEMIC YEAR:

21-22

(3th estud survey)

1922.- PROGRAMA DOBLE TITULACIÓN DERECHO-CIENCIAS POLÍTICAS

ORGANIZATION OF TEACHING							PLAN	NING E	DUCATION					AINING GRAMME	INFRASTRUCTURES					
EVOLUTION		#.Incidents have been solved	2.The information received (enrolment process,)		#.guides provided have been helpful			O ,		5.contents have not been repeated		Average of section	6.The subjects studied and their contents are		7.The teaching spaces are suitable		8.The learning spaces are suitable		Average of section	
A. year	Collected	n°surv. AVERAG	E nºsurv.	AVERAGE	n°surv. AVERAGE	n°surv.	AVERAGE	n°surv.	AVERAGE	nºsurv.	AVERAGE		n°surv.	AVERAGE	n°surv.	AVERAGE	n°surv.	AVERAGE	ن ا	
21-22	21	*	21	3,43	*	21	2,86	21	3,1	21	1,81	2,59	20	3,35	21	3,14	21	3,29	3,21	
20-21	26	*	26	3,23	**	26	3,19	26	3,31	26	1,73	2,74	26	3,35	26	3,5	25	3,08	3,29	
19-20	16	3/4	16	3,19	ρļc	16	3	16	2,94	16	1,5	2,48	15	3,2	16	3,56	16	3,06	3,31	
18-19	21	*	21	3,24	**	21	3	21	3	21	1,9	2,63	21	3,19	21	3,33	21	3,67	3,5	
17-18	14	*	14	2,64	*	14	2,29	14	2,36	14	1,14	1,93	14	2,86	14	3,43	14	3,29	3,36	
16-17	17	*	17	2,59	ης	17	2,76	17	2,41	17	1,47	2,22	17	2,59	17	2,94	17	3,24	3,09	
		COORDINA	TION							DEGENIA	OLUDAMEN		NICENIE	A CENTE						

	COORDINATION						DESENVOLUPAMENT DE L'ENSENYAMENT													
	9.In a subject coordination between lecturers		10.Coordination between lecturers of different subjects		Average of section	11teaching methodologies favoy my		12.The workload of 25 hours per credit is fulfilled		13.Complementary academic activities		14.Practical sessions are in line with the theory		15.Recommended study materials are useful		16.Lecturers always attend class		17.Start and end times coincide with the established		Average of section
A. year	n°surv.	AVERAGE	n°surv.	AVERAGE		nºsurv.	AVERAGE	n°surv.	AVERAGE	n°surv.	AVERAGE	n°surv.	AVERAGE	n°surv.	AVERAGE	nºsurv.	AVERAGE	n°surv.	AVERAGE	
21-22	21	2,62	21	2,95	2,79	21	2,52	21	2,19	20	3	21	3,1	21	3,33	21	4,19	21	3,95	3,18
20-21	25	2,52	25	2,84	2,68	26	3,27	22	2,18	26	3,15	26	3,27	26	3,46	26	3,85	26	4,15	3,36
19-20	16	2,88	16	2,81	2,84	16	2,56	15	2,47	15	3,4	16	3,12	16	3,31	16	3,62	16	3,94	3,21
18-19	21	2,57	21	2,43	2,5	20	2,75	20	2,65	21	3,1	21	3,05	21	3,48	21	3,95	20	4,05	3,29
17-18	13	1,62	13	1,69	1,65	14	2,57	14	2	14	2,21	14	3	14	3,5	14	3,43	14	3,36	2,87
16-17	17	1,88	17	2,41	2,15	17	2,24	16	2,19	17	2,47	17	2,82	17	3,12	17	2,76	17	2,88	2,64

Item deleted by modification of survey

VNIVERSITAT ID VALÈNCIA

EVALUATION OF DEGREE STUDIES.

ACADEMIC YEAR:

(3th estud survey)

		EV	ALUATI	ION			PUBLIC OVERALL INFORMATION												
	18.The assessment systems are adapted to the		19.The performance demanded is suited to the teaching		Average of section	provided on the		Interest of this degree		Quality of lecturers		I would recommend this degree		Satisfaction with this degree		Average of section			
A. year	n°surv.	AVERAGE	n°surv.	AVERAGE		$n^{\mathbf{o}}surv.$	AVERAGE	n°surv.	AVERAGE	$n^o surv. \\$	AVERAGE	n°surv.	AVERAGE	n°surv.	AVERAGE				
21-22	21	2,76	21	2,62	2,69	21	3,76	20	3,75	20	3,05	20	3	20	3	3,2			
20-21	25	2,84	25	2,84	2,84	25	3,56	25	4,04	25	3,12	25	3,04	25	3,32	3,38			
19-20	16	2,75	16	2,75	2,75	15	3,07	16	4,12	16	3,31	16	3,5	16	3,44	3,59			
18-19	21	2,9	21	3,14	3,02	20	3,4	19	4,16	19	3,16	19	3,53	19	3,47	3,58			
17-18	14	2,64	14	2,36	2,5	14	2,64	14	3,64	14	2,93	14	2,43	14	2,5	2,88			
16-17	16	2,38	16	2,12	2,25	16	3,12	16	3,06	16	2	16	2,44	16	2,44	2,48			

^{*} The average item is calculated from three surveys rating.

Average of a section is calculated by weighting the number of responses for each item.

21-22

^{**} The last 6 courses are shown