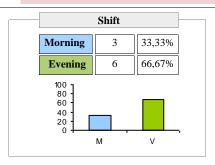
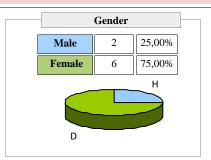
ACADEMIC YEAR:

22-23

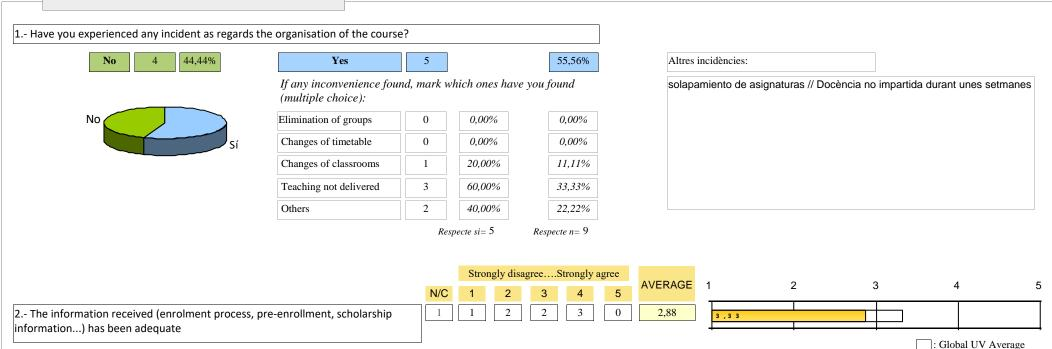
(3th estud survey)

1924.- DOBLE GRADO CCPOLÍTICAS-SOCIOLOGIA





ORGANIZATION OF TEACHING



Surveys collected: 9
Surveyed population: 58

Surveys period: 13/09/2023 - 22/10/2023

Printing date: 31/10/2023

Pg. 1



ACADEMIC YEAR:

22-23



(3th estud survey)

: Global UV Average

Printing date: 31/10/2023




ACADEMIC YEAR:

22-23

Printing date: 31/10/2023

(3th estud survey)



ACADEMIC YEAR:

22-23

(3th estud survey)

1924.- DOBLE GRADO CCPOLÍTICAS-SOCIOLOGIA

#.Incidents have been solved Process,) #.Incidents have been solved Process, Process	Average of section
22-23 9 * 8 2,88 * 9 3,67 8 4 8 2,12 3,28 8 3,5 9 3,78 9 4	Έ
21.22 9 * 9 322 * 9 356 9 356 9 244 319 9 333 9 244 6 383	3,89
21 22	3
19-20 11 * 11 2,82 * 11 2,73 11 2,36 11 1,45 2,18 11 2,55 11 3 11 2,91	2,95
18-19 6 * 6 3,5 * 6 2,83 6 2,83 6 1,17 2,28 6 2,17 6 3,67 6 3	3,33
17-18 6 * 6 3,17 * 6 3,83 6 3,5 6 1,5 2,94 6 3,33 6 3,17 6 4,17	3,67
16-17 6 * 6 3,17 * 6 3,33 6 2,83 6 2 2,72 5 2 6 2,67 6 2,67	2,67

	COORDINATION						DESENVOLUPAMENT DE L'ENSENYAMENT													
	9.In a subject coordination between lecturers		10.Coordination between lecturers of different subjects		Average of section	of methodologies				13.Complementary academic activities		14.Practical sessions are in line with the theory		15.Recommended study materials are useful		16.Lecturers always attend class		17.Start and end times coincide with the established		Average of section
A. year	n°surv.	AVERAGE	n°surv.	AVERAGE		nºsurv.	AVERAGE	nºsurv.	AVERAGE	nºsurv.	AVERAGE	n°surv.	AVERAGE	nºsurv.	AVERAGE	n°surv.	AVERAGE	nºsurv.	AVERAGE	
22-23	9	3,22	9	2,67	2,94	9	2,67	9	2,89	8	3	9	3,22	9	3,89	9	4,44	9	4,56	3,53
21-22	9	3,44	9	2,78	3,11	9	2,89	9	2,22	8	3	9	4	9	3,67	9	3,22	9	3,67	3,24
19-20	11	2,45	11	1,91	2,18	11	2,09	11	1,91	11	2,27	11	2,91	11	2,91	11	3,36	11	3,36	2,69
18-19	6	2,67	6	2,33	2,5	6	1,67	5	1,6	6	2,17	6	3,17	6	3,67	6	3,83	6	4,5	2,98
17-18	5	2,4	6	3	2,73	6	3	6	3,17	6	3	6	4	6	4,17	6	3,5	6	3	3,4
16-17	6	1,67	6	1,83	1,75	6	1,33	5	1,8	5	1,6	6	2,5	6	3	6	3,83	5	2,6	2,41

Item deleted by modification of survey

ACADEMIC YEAR:

22-23

(3th estud survey)

		EV	ALUATI	ION			UBLIC RMATION	OVERALL											
	18.The assessment systems are adapted to the		19.The performance demanded is suited to the teaching		Average of section	20.The information provided on the website		Interest of this degree		Quality of lecturers		I would recommend this degree		Satisfaction with this degree		Average of section			
A. year	nºsurv.	AVERAGE	nºsurv.	AVERAGE		n°surv.	AVERAGE	n°surv.	AVERAGE	$n^o surv. \\$	AVERAGE	n°surv.	AVERAGE	n°surv.	AVERAGE				
22-23	8	3,12	9	2,78	2,94	9	3	9	4	9	3,78	9	3,11	9	3,11	3,5			
21-22	9	3,33	9	3,22	3,28	9	2,89	9	4,11	9	3,11	9	3,33	9	3,33	3,47			
19-20	11	2,55	11	2,36	2,45	11	2,64	11	3,27	11	2,18	11	2,73	11	2,73	2,73			
18-19	6	2,67	6	2,17	2,42	6	3,83	5	2,4	5	1,8	5	1,6	5	1,6	1,85			
17-18	6	3,67	6	3,33	3,5	6	3	6	4,33	6	2,67	6	3	6	3	3,25			
16-17	6	2	5	2	2	4	3,5	5	3	5	2,2	5	2,6	5	2	2,45			

^{*} The average item is calculated from three surveys rating.

Average of a section is calculated by weighting the number of responses for each item.

Printing date: 31/10/2023

Pg. 5

^{**} The last 6 courses are shown