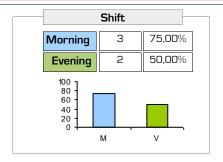
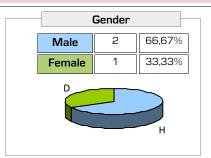
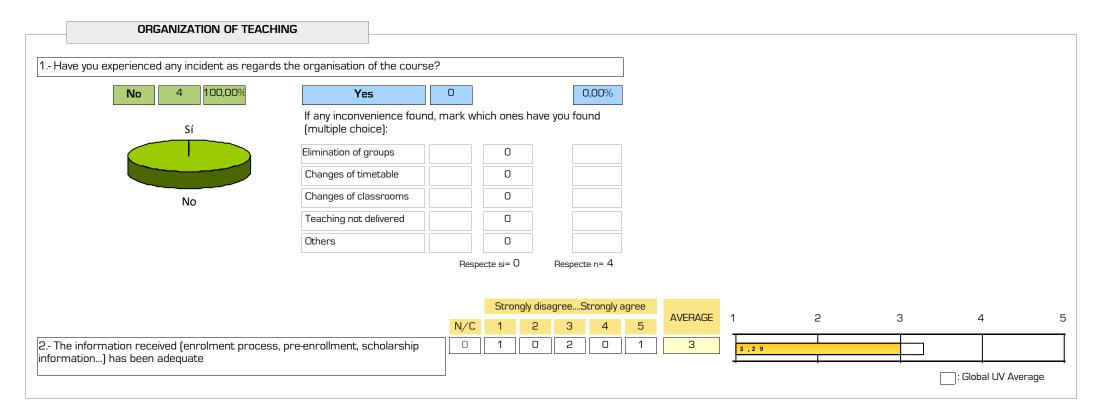
**ACADEMIC YEAR: 23-24** 

Printing date: 19/12/2024

### 1928.- DOBLE GRADO EN FÍSICA Y EN MATEMÁTICAS









**ACADEMIC YEAR: 23-24** 



Surveys collected: 4 Surveys period: 17/09/2024 - 13/10/2024

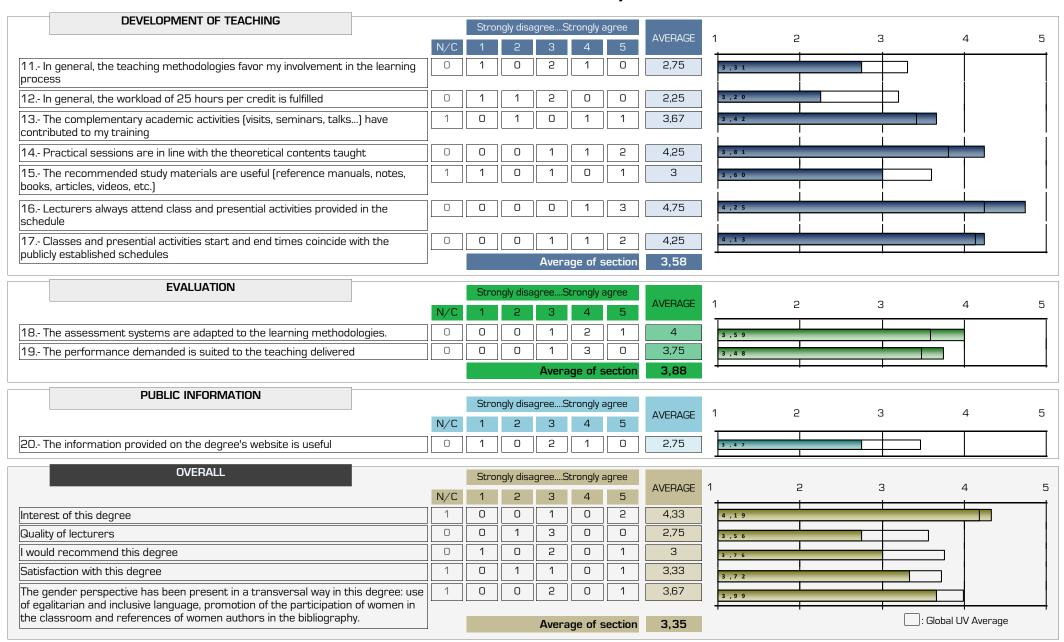
Printing date: 19/12/2024

Pg. 2



#### **ACADEMIC YEAR: 23-24**

Printing date: 19/12/2024





**ACADEMIC YEAR: 23-24** 

### 1928.- DOBLE GRADO EN FÍSICA Y EN MATEMÁTICAS

	ORGANIZATION OF TEACH				PLANNING EDUCATION									INING RAMME	INFRASTRUCTURES				
EVOL	UTION	#.Incidents have been solved	2.The information received (enrolment process,)					4.Knowledge, abilities and attitudes in the guides		5.contents have not been repeated		of	6.The subjects studied and their contents are suited				8.The learning spaces are suitable		Average of section
A. year	Collected	nºsurv. AVERAGE	nºsurv	. AVERAGE	nºsurv. AVERAGE	nºsurv.	AVERAGE	nºsurv.	AVERAGE	nºsurv.	AVERAGE		nºsurv.	AVERAGE	nºsurv.	AVERAGE	nºsurv.	AVERAGE	
23-24	4	*	4	3	*	4	4,25	4	4,25	4	4,25	4,25	4	4,5	4	3,75	4	4	3,88
		DECENIVALIDAMENT DE L'ENGENIVAMENT																	

		COO	ORDINAT	TION		DESENVOLUPAMENT DE L'ENSENYAMENT														
	9.In a subject coordination between lecturers		10.Coordination between lecturers of different subjects		Average of section	methodologies favoy 25 hours per credit is				14.Practical sessions are in line with the theory		15.Recommended study materials are useful		16.Lecturers always attend class		17.Start and end times coincide with the established		Average of section		
A. year	nºsurv.	AVERAGE	nºsurv.	AVERAGE		nºsurv.	AVERAGE	nºsurv.	AVERAGE	nºsurv.	AVERAGE	nºsurv.	AVERAGE	nºsurv.	AVERAGE	nºsurv.	AVERAGE	nºsurv.	AVERAGE	
23-24	4	3,5	4	3	3,25	4	2,75	4	2,25	3	3,67	4	4,25	3	3	4	4,75	4	4,25	3,58

# Item deleted by modification of survey



$\Lambda \Gamma \Lambda I$	DEMIC	^ VE	ND·	23.	.24
ALAI	JEIVIII	- IC	AD.		

	EVALUATION					PUBLIC INFORMATION			OVERALL											
	18.The assessment systems are adapted to the learning methodologies.		demanded is suited to the teaching				provided on the		Interest of this degree		Quality of lecturers		I would recommend this degree		Satisfaction with this degree		The gender perspective has been present			
A. year	nºsurv.	AVERAGE	nºsurv.	AVERAGE		nºsurv.	AVERAGE	nºsurv.	AVERAGE	nºsurv.	AVERAGE	nºsurv.	AVERAGE	nºsurv.	AVERAGE	nºsurv.	AVERAGE			
23-24	4	4	4	3,75	3,88	4	2,75	3	4,33	4	2,75	4	3	3	3,33	3	3,67	3,35		

<sup>\*</sup> The average item is calculated from three surveys rating.

Average of a section is calculated by weighting the number of responses for each item.

<sup>\* \*</sup> The last 6 courses are shown