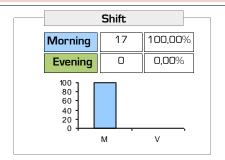
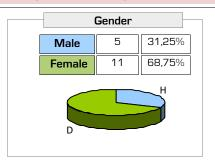
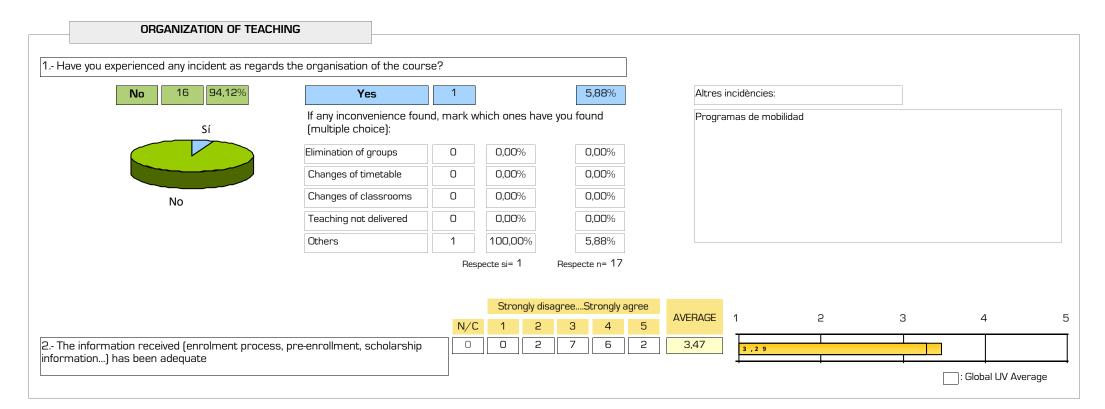
Printing date: 19/12/2024

1933.- DOBLE GRADO EN DERECHO Y EN ECONOMÍA









ACADEMIC YEAR: 23-24

Printing date: 19/12/2024

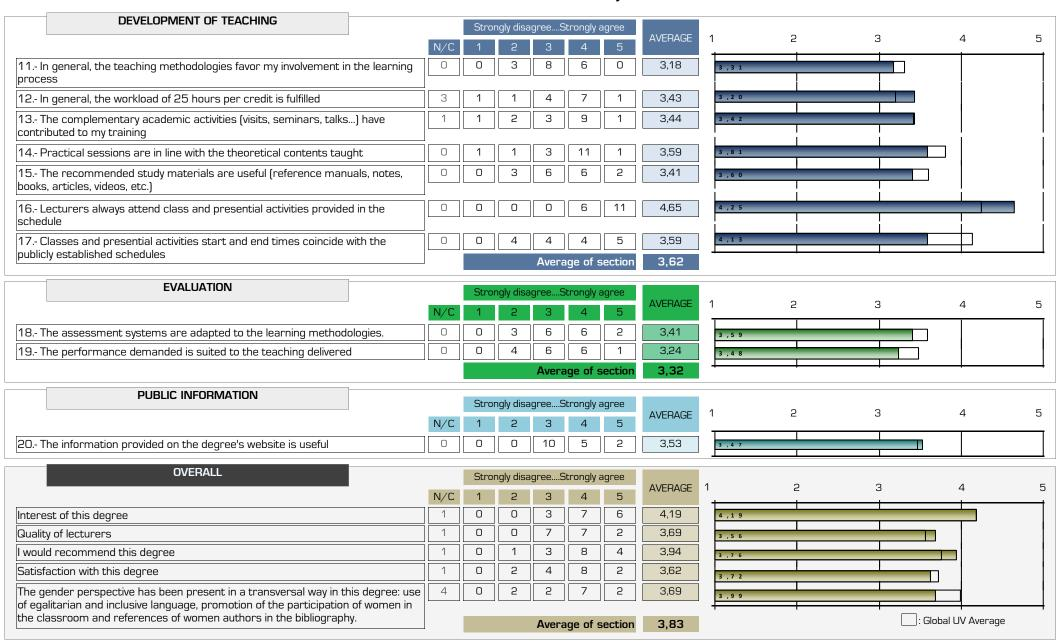


: Global UV Average



ACADEMIC YEAR: 23-24

Printing date: 19/12/2024



Surveys collected: 17



ACADEMIC YEAR: 23-24

1933.- DOBLE GRADO EN DERECHO Y EN ECONOMÍA

	ORGANIZATION OF TEACHING					DUCATION		INING SRAMME	INFRASTRUCTURES										
EVOLU	UTION	#.Incidents have been solved	2.The information received (enrolment process,)			3.The inicial planning have been respected and attitudes in the guides			ts have not repeated	of			7.The teaching spaces are suitable				Average of section		
A. year	Collected	nºsurv. AVERAGE	nºsurv.	. AVERAGE	nºsurv. AVERAGE	nºsurv.	AVERAGE	nºsurv.	AVERAGE	nºsurv.	AVERAGE		nºsurv.	AVERAGE	nºsurv.	AVERAGE	nºsurv.	AVERAGE	
23-24	17	*	17	3,47	*	17	3,71	17	3,59	17	3,24	3,51	17	3,76	17	3,35	15	3,73	3,53
	COORDINATION									DESENV	DLUPAMEN	NT DE L'E	NSENYA	MENT					

		COC	DRDINAT	ION		DESENVOLUPAMENT DE L'ENSENYAMENT														
	9.In a subject coordination between lecturers		10.Coordination between lecturers of different subjects		Average of section	methodologies favoy 25 hours per credit is				are in li	14.Practical sessions are in line with the theory		15.Recommended study materials are useful		16.Lecturers always attend class		17.Start and end times coincide with the established			
A. year	nºsurv.	AVERAGE	nºsurv.	AVERAGE		nºsurv.	AVERAGE	nºsurv.	AVERAGE	nºsurv.	AVERAGE	nºsurv.	AVERAGE	nºsurv.	AVERAGE	nºsurv.	AVERAGE	nºsurv.	AVERAGE	
23-24	16	3,25	16	3,44	3,34	17	3,18	14	3,43	16	3,44	17	3,59	17	3,41	17	4,65	17	3,59	3,62

Item deleted by modification of survey



			<i>/</i> - ^ -		0 0 4
ACA	DEM	IIC Y	YEAH	!: 2	3-24

	EVALUATION					PUBLIC INFORMATION			OVERALL											
	systems a to the	18.The assessment systems are adapted to the learning methodologies.		19.The performance demanded is suited to the teaching delivered		20.The information provided on the website		Interest of this degree		Quality of lecturers		I would recommend this degree		Satisfaction with this degree		The gender perspective has been present		Average of section		
A. year	nºsurv.	AVERAGE	nºsurv.	AVERAGE		nºsurv.	AVERAGE	nºsurv.	AVERAGE	nºsurv.	AVERAGE	nºsurv.	AVERAGE	nºsurv.	AVERAGE	nºsurv.	AVERAGE			
23-24	17	3,41	17	3,24	3,32	17	3,53	16	4,19	16	3,69	16	3,94	16	3,62	13	3,69	3,83		

^{*} The average item is calculated from three surveys rating.

Average of a section is calculated by weighting the number of responses for each item.

^{* *} The last 6 courses are shown