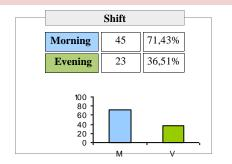
23

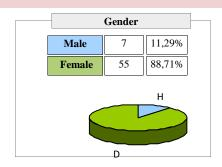
ACADEMIC YEAR: 22-23

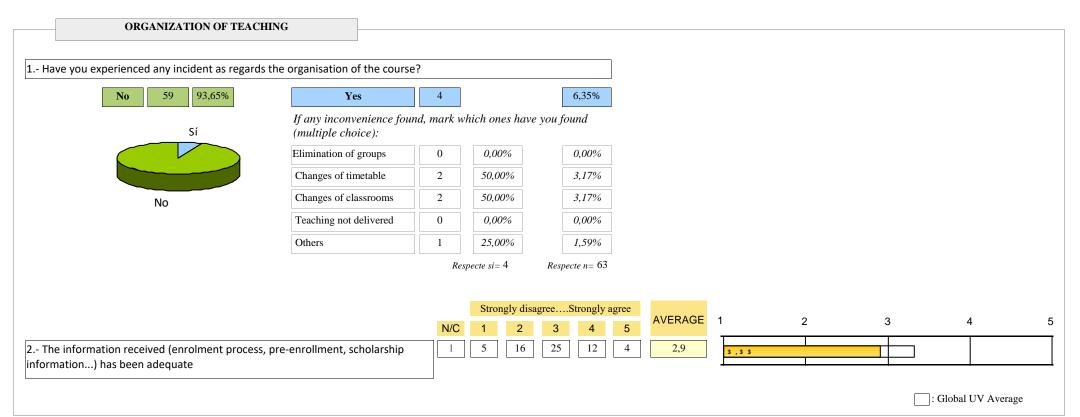


(3th estud survey)

GRADO EN MAESTRO/A EN EDUCACIÓN INFANTIL (VALENCIA); GRADO EN MAESTRO/A DE EDUCACION INFANTIL (ONTINYENT);







Surveys collected: 63
Surveyed population: 309

Surveys period: 13/09/2023 - 22/10/2023

Printing date: 31/10/2023

2500876

2500876

VNIVERSITAT ID VALÈNCIA

(3th estud survey)

ACADEMIC YEAR:



: Global UV Average

Printing date: 31/10/2023

Surveys collected: 63
Surveyed population: 309

Surveys period: 13/09/2023 - 22/10/2023

Pg. 2

EVALUATION OF DEGREE STUDIES

(3th estud survey)

DEVELOPMENT OF TEACHING Strongly disagree....Strongly agree AVERAGE 3 5 5 23 21 11.- In general, the teaching methodologies favor my involvement in the learning 0 10 4 3,14 process 18 21 10 12.- In general, the workload of 25 hours per credit is fulfilled 3.41 24 13.- The complementary academic activities (visits, seminars, talks...) have 6 6 3 13 11 3,54 contributed to my training 15 23 17 3,79 14.- Practical sessions are in line with the theoretical contents taught 20 20 15.- The recommended study materials are useful (reference manuals, notes, 2 7 11 3,52 3,62 books, articles, videos, etc.) 22 25 10 4.15 16.- Lecturers always attend class and presential activities provided in the schedule 21 30 0 0 11 4,25 17.- Classes and presential activities start and end times coincide with the publicly established schedules Average of section 3,69 **EVALUATION** Strongly disagree....Strongly agree AVERAGE 3 5 4 18.- Els sistemes d'avaluació s'adequen a les metodologies d'aprenentatge 0 6 9 26 18 3,08 2 6 21 20 8 6 19.- The performance demanded is suited to the teaching delivered 3.3 Average of section 3.19 PUBLIC INFORMATION Strongly disagree....Strongly agree AVERAGE 3 5 N/C 8 6 22 16 10 3.23 20.- The information provided on the degree's website is useful OVERALL Strongly disagree....Strongly agree AVERAGE 2 3 N/C 5 7 25 4 25 4,11 Interest of this degree 4,10 0 2 8 23 28 2 Quality of lecturers 3.32 3,48 2 3 17 23 17 3.81 I would recommend this degree Satisfaction with this degree 0 4 4 19 27 9 3,52 3,68 Average of section 3,69 : Global UV Average

Surveys collected: 63 Surveyed population: 309

Surveys period: 13/09/2023 - 22/10/2023

Printing date: 31/10/2023

2500876

Pg. 4

VNIVERSITAT ID VALÈNCIA

ACADEMIC YEAR:

(3th estud survey)

			_ 40/1																	
		ORGANIZATION OF TEACHING				PLANNING EDUCATION								TRAINING PROGRAMME		INFRASTRUCTURES				
EVOLUTION		#.Incider have bee solved .	en received (enrolmen		rolment	#.guides provided have been helpful		3.The inicial planning have been respected		4.Knowledge, abilities and attitudes in the		5.contents have not been repeated		6.The subjects studied and their contents are		7.The teaching spaces are suitable		8.The learning spaces are suitable		Average of section
A. year	Collected	n°surv. AVI	ERAGE	E n°surv. AVE	ERAGE 1	n°surv. AVE	ERAGE nos	ırv. AVERAC	GE n°surv	. AVERAG	E n°surv	. AVERAGE		n°surv.	AVERAGE	n°surv.	AVERAGE	n°surv.	AVERAGE	·
22-23	63		*	62 2	2,9		* 6	3,44	63	3,4	62	2,55	3,13	63	3,21	63	3,32	63	3,6	3,46
21-22	45		*	45 3	,18		* 4	5 3,42	45	3,38	44	2,93	3,25	43	3,3	45	3,49	45	3,73	3,61
20-21	60		*	60 3	,15		* 5	9 3,58	60	3,5	60	2,82	3,3	59	3,12	60	3,38	57	3,26	3,32
19-20	104		*	104 3	,04		* 10	3,53	103	3,33	104	2,85	3,24	104	3,36	104	3,29	103	3,34	3,31
18-19	36		*	36	3		* 3	4 3,59	34	3,44	35	2,31	3,11	36	2,86	36	3,42	36	3,28	3,35
17-18	51		*	51 3	,16		* 5	1 3,27	50	3,04	50	2,08	2,8	51	2,82	51	2,94	51	3,14	3,04
		COORDINATION					DESENVOLUPAMENT DE L'ENSENYAMENT													
	9.In a subject coordination between lecturers		n between lecturers of of		methodologies		12.The workload of 25 hours per credit is fulfilled		13.Comple academic a				15.Recommended study materials are useful		16.Lecturers always attend class		17.Start and end times coincide with the established		Average of section	
A. year	nºsurv. A'	VERAGE 1	n°surv.	AVERAGE		n°surv.	AVERAGE	n°surv. AV	/ERAGE	nºsurv. A	VERAGE	n°surv. AV	'ERAGE	nºsurv.	AVERAGE	n°surv.	AVERAGE	nºsurv.	AVERAGE	
22-23	61	3,02	57	2,95	2,98	63	3,14	59	3,41	57	3,54	62	3,79	60	3,52	60	4,15	63	4,25	3,69
21-22	43	3,28	43	3,3	3,29	45	3,49	44	3,64	38	3,58	44	3,7	45	3,8	45	4,27	45	4,29	3,83
20-21	59	2,75	59	3,07	2,91	59	3,02	58	3,07	56	3,45	59	3,61	59	3,53	60	4,38	58	4,19	3,61
19-20	104	3,2	103	3,02	3,11	104	3,23	98	3,32	98	3,55	103	3,59	100	3,64	103	4,18	103	4,26	3,69
18-19	36	2,42	35	2,83	2,62	35	3,26	33	3,73	34	3,5	36	3,5	35	3,57	36	4	36	4,39	3,71
17-18	51	2,8	50	2,82	2,81	51	2,94	47	3,43	49	3,45	51	3,57	49	3,65	51	3,82	51	4,25	3,59

Item deleted by modification of survey

Surveys collected: 63
Surveyed population: 309

Surveys period: 13/09/2023 - 22/10/2023 Printing date: 31/10/2023

2500876



(3th estud survey)

		EV	ALUATI	ION			UBLIC RMATION	OVERALL										
	18.The assessment systems are adapted to the		19.The performance demanded is suited to the teaching		Average of section	provid	D.The information Interest of this degree website		Quality of lecturers		I would recommend this degree		Satisfaction with this degree		Average of section			
A. year	n°surv.	AVERAGE	n°surv.	AVERAGE		n°surv.	AVERAGE	n°surv.	AVERAGE	$n^o surv. \\$	AVERAGE	n°surv.	AVERAGE	n°surv.	AVERAGE			
22-23	63	3,08	61	3,3	3,19	62	3,23	62	4,11	63	3,32	62	3,81	63	3,52	3,69		
21-22	45	3,18	44	3,34	3,26	43	3,51	45	4,2	45	3,51	45	3,89	45	3,73	3,83		
20-21	57	3,51	58	3,5	3,5	57	3,51	57	4,09	58	3,41	57	3,7	58	3,6	3,7		
19-20	103	3,24	102	3,19	3,21	99	3,27	99	4,18	101	3,41	101	3,91	101	3,56	3,76		
18-19	35	3,11	34	3,35	3,23	33	3,48	34	3,94	34	3,26	34	3,94	33	3,58	3,68		
17-18	51	3,16	50	3,2	3,18	49	3,51	50	3,98	51	3,24	51	3,73	51	3,45	3,6		

^{*} The average item is calculated from three surveys rating.

Average of a section is calculated by weighting the number of responses for each item.

Surveys collected: 63
Surveyed population: 309

Surveys period: 13/09/2023 - 22/10/2023 Printing date: 31/10/2023

ACADEMIC YEAR:

^{**} The last 6 courses are shown