

RUCT: 5600319

( Doctoral estud survey )

# Academic Year: 23-24

#### 3111 - PROGRAMA DE DOCTORADO EN DESARROLLO LOCAL Y COOPERACIÓN INTERNACIONAL

#### Gender:

Male	9	50,00%	
Female	9	50,00%	



# Home university

Universitat de València	10	62,50%	
Other	6	37,50%	

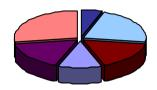


#### Other university:

Universidad de Las Palmas de Gran Canaria // Universidad del Azuay // UNED // Universidad de La Habana // UFM / IBEI

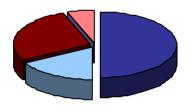
#### Age

< 25	25 a 29	30 a 34	35 a 39	40 a 49	> 49	
1	4	3	2	3	5	Answers
6,00%	22,00%	17,00%	11,00%	17,00%	28,00%	18 (100,00%)



#### Current employment status

5	16,67% 27,78%
5	27,78%
0	0,00%
0	0,00%
1	5,56%



Answers 18 (100,00%)

#### Other employment status:

Number of surveys: 18

Surveyed population: 50

Printing date: 15/04/2024



RUCT: 5600319

( Doctoral estud survey )

Academic Year: 23-24 3111 - PROGRAMA DE DOCTORADO EN DESARROLLO LOCAL Y COOPERACIÓN INTERNACIONAL

		Freq	uency	Respor	ise			
		Strongly	disagı	eeS	trongly			1 2 3 4 5
TRAINING PROGRAMME	N/C	1	2	3	4	5	AVERAGE	
1. Prior to enrolment, I was informed about the lines of research of the doctoral programme	0	2	2	1	4	9	3,89	3 , 7 7
2. So far, the training activities that I have carried out throughout the doctoral programme has been interesting	0	4	1	4	3	6	3,33	3 , 6 8
to develop my research		Averag	e of se	ction			3,61	
							0,01	
DEVELOPMENT OF RESULTS OF TEACHING								
3.1. Development of strategies for the analysis of theories, foundations, and research approaches and methods.	2	1	1	3	4	7	3,94	4 , 0 9
4.1. Making an original contribution to scientific research that is recognized by the international scientific community.	2	2	1	2	4	7	3,81	4 , 0 9
5.1. Ability to design a research project where situations are identified in which to apply the research contributions.	2	1	0	2	6	7	4,13	4 , 0 7
5.2. Skills to generate new knowledge.	2	1	1	1	6	7	4,06	4 , 2 0
6.1. Autonomy to initiate, manage and lead innovative research teams and projects and scientific collaborations.	2	2	0	2	4	8	4,00	3 ,9 7
6.2. Skills to perform collaborative work.	2	2	3	1	5	5	3,50	4 , 0 9
6.3. Competence to transfer research knowledge to society.	2	1	1	3	5	6	3,88	4 , 0 3
6.4. Skills to work in multidisciplinary contexts.	2	1	2	1	4	8	4,00	4 ,1 2
7.1. Ability to investigate with social responsibility and scientific integrity.	2	1	1	2	3	9	4,13	4 , 2 5
8.1. Ability to write research reports / articles.	2	2	0	1	7	6	3,94	4 ,1 8
8.2. Competence to disclose and expose the research results to any audience.	2	1	1	1	5	8	4,13	4 , 1 1
9.1. Skills to make progress in cultural, social or technological aspects.	2	1	1	4	3	7	3,88	3 , 9 7
9.2. Skills to promote innovation.	2	2	0	3	5	6	3,81	3 , 9 2
		Avera	ge of so	ection			3,94	

Number of surveys: 18 *Surveys period:* 20/02/2024 - 01/04/2024

Surveyed population: 50 Printing date: 15/04/2024



Academic Year: 23-24

### **EVALUATION OF DOCTORAL STUDIES PROGRAMMES**

RUCT: 5600319

( Doctoral estud survey )

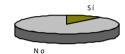
3111 - PROGRAMA DE DOCTORADO EN DESARROLLO LOCAL Y COOPERACIÓN INTERNACIONAL

#### MONITORING AND SUPERVISION 13 10. My tutor is providing me adequate guidance throughout the doctoral programme 0 0 3 4,50 5 3,44 11. So far, I have been able to develop the activities of the doctoral program that I have planned 0 2 2 5 4 12. My tutor or thesis supervisor is supervising my research plan regularly 0 0 5 11 4.47 13. Until now, I have had enough information to carry out my research plan 2 0 4,00 14. In general, the academic orientation that I have received so far for the development of my studies has been 0 3,56 adequate Scale used: 1 to 5 Average of section 3.99 X,XX : Global UV Average

#### MOBILITY PROGRAMMES: ERASMUS, INTERNATIONAL PROGRAMME OR OTHERS

15. Have you participated in any mobility programme during your doctoral studies?

Yes	2	11,11%
No	16	88,89%



		Free	quency	Respor	ise							
		Strongly	y disag	reeS	trongly	y agree		1	2	3	4	5
Only those who have answered "Yes	N/C	1	2	3	4	5	AVERAGE		_	1		<del></del>
16. I believe that the academic-research level at the host university/institution was suitable	0	0	0	0	0	2	*	4 , 7 0			$\overline{}$	
17. I think that the academic recognition of my study period in the host country was adequate	0	0	0	0	0	2	*	4 , 5 9		_	$\overline{}$	
18. Attention and information received from the Universitat de València before, during and after my mobility period was satisfactory	0	0	0	0	1	1	*	3 , 7 2	 			]
19. This mobility period helped me improve my language skills	0	0	0	1	1	0	*	4,41			$\Rightarrow$	
20. I believe that the mobility period improved my research capacity	0	0	0	0	0	2	*	4 , 6 4	<del>-</del>	_	$\overline{}$	
Indicates your level of satisfaction with:		Strongl	y dissa	tisfied.	Stron	gly sa		1	1		1	1
21. Financial aid received	1	0	0	0	1	0	*	3 , 2 0				
22. Teaching staff at the host university	0	0	0	0	0	2	*	4 , 5 0				
23. Mobility period that I spent at the other university or institution	0	0	0	0	0	2	*	4 , 5 9				
		Averag	ge of se	ction			*			Scale used:	1 to 5	
								v vv · Gl	obol IIV Avo	rogo		

X,XX : Global UV Average

Number of surveys: 18 Surveys period: 20/02/2024 - 01/04/2024

Surveyed population: 50 Printing date: 15/04/2024



RUCT: 5600319

( Doctoral estud survey )

Academic Year: 23-24 3111 - PROGRAMA DE DOCTORADO EN DESARROLLO LOCAL Y COOPERACIÓN INTERNACIONAL

N/C	1, 1	•	Respon								
14/0	trongiy <b>1</b>	y disag	reeS	trongly <b>4</b>	_	AVERAGE	1	2	3	4	5
1	1	2	3	7	4	3,65	3,98			-	
1	1	2	2	3	9	4,00	4 , 1 8				
	Averag							ı			I
	Averag	ge oj se	cuon			3,82					
0	3	3	4	6	2	3,06	3 , 8 5	1		⊒  י	
0	1	1	6	8	2	3,50	3 , 7 7			]	
1	2	2	3	7	3	3,41	3 , 8 7			$\supset  $	
	Averag	ge of se	ction			3.32	-	•	<del>-</del>	•	•
N/C	Strongly <b>1</b>	y dissat <b>2</b>	isfied	Strong.				T			
2	1	1	2	6	6	3,94	4 , 2 9				
5	1	1	0	7	4	3,92	4 , 0 1				
3	1	0	3	7	4	3,87	3,62				
4	1	5	1	4	3	3,21	3 , 7 1			]	
3	1	3	3	4	4	3,47	3,98	<u> </u>		7	ľ
	0 0 1 N/C 2 5 3 4	0 3  0 1  1 2  Average  Strongly  N/C 1  2 1  5 1  3 1  4 1	0 3 3  0 1 1  1 2 2  Average of se  Strongly dissate  N/C 1 2  2 1 1  5 1 1  3 1 0  4 1 5	Average of section  0 3 3 4  0 1 1 6 1 2 2 3  Average of section  Strongly dissatisfied  N/C 1 2 3  2 1 1 2  5 1 1 0 3 1 0 3 4 1 5 1	Average of section    0	Average of section    0	Average of section  3,82  0 3 3 4 6 2 3,06  0 1 1 6 8 2 3,50 1 2 2 3 7 3 3,41  Average of section  3,32  Strongly dissatisfiedStrongly sati:  N/C 1 2 3 4 5 AVERAGE  2 1 1 2 6 6 3,94 5 1 1 0 7 4 3,92 3 1 0 3 7 4 3,87 4 1 5 1 4 3 3,21	Average of section  3,82  0 3 3 4 6 2 3,06 3,85  0 1 1 6 8 2 3,50 3,77  1 2 2 3 7 3 3,41  Average of section  3,32  Strongly dissatisfiedStrongly sati:  N/C 1 2 3 4 5 AVERAGE  2 1 1 2 6 6 3,94  5 1 1 0 7 4 3,92  3 1 0 3 7 4 3,87  3 ,6 2  4 1 5 1 4 3 3,21  3,7 1	Average of section  3,82  0 3 3 4 6 2 3,06  1 1 6 8 2 3,50  1 2 2 3 7 3 3,41  Average of section  3,32  Strongly dissatisfiedStrongly satis.  N/C 1 2 3 4 5 AVERAGE  2 1 1 2 6 6 3,94  5 1 1 0 7 4 3,92  3 1 0 3 7 4 3,87  4 1 5 1 4 3 3,21  3 7 1	Average of section  3,82  0 3 3 4 6 2 3,06  1 1 6 8 2 3,50  1 2 2 3 7 3 3,41  Average of section  3,32  Strongly dissatisfiedStrongly satis.  N/C 1 2 3 4 5 AVERAGE  2 1 1 2 6 6 3,94  5 1 1 0 7 4 3,92  3 1 0 3 7 4 3,87  4 1 5 1 4 3 3,21  3 7 1	Average of section  3,82  0 3 3 4 6 2 3,06  1 1 6 8 2 3,50  1 2 2 3 7 3 3,41  Average of section  3,32  Strongly dissatisfiedStrongly sati:  N/C 1 2 3 4 5 AVERAGE  2 1 1 2 6 6 6 3,94  5 1 1 0 7 4 3,92  3 1 0 3 7 4 3,87  3 ,6 2  3 ,7 1

Number of surveys: 18 *Surveys period:* 20/02/2024 - 01/04/2024

Surveyed population: 50



Academic Year: 23-24

#### **EVALUATION OF DOCTORAL STUDIES PROGRAMMES**

RUCT: 5600319

( Doctoral estud survey )

3111 - PROGRAMA DE DOCTORADO EN DESARROLLO LOCAL Y COOPERACIÓN INTERNACIONAL

# 3111.- Programa de Doctorat en Desenvolupament Local i Cooperació Internacional

										DEVELOPMENT OF RESULTS OF TEACHING									
			TRAINI	NG PROGRA	MME			MECES A			MECES B	OF RESULT	MECES C						
EVOL	LUTION	was infor	enrolment, I med about of research	activities	training has been sting	Average of section	strategi analysis	elopment of es for the of theories, ions. and	Average MECES A	4.1. Making contribuscientific region is recognized.	ution to	Average MECES B	5.1. Ability to research where situal identified in	project ations are	5.2. Skills to new known	to generate owledge.	Average MECES C		
A. year	Collected	n°surv. A'	VERAGE	n°surv. A	VERAGE			VERAGE			VERAGE		n°surv. A		n°surv. (	AVERAGE			
23-24	18	18	3,89	18	3,33	3,61	16	3,94	3,94	16	3,81	3,81	16	4,12	16	4,06	4,09		
22-23	38	37	4,19	37	3,95	4,07	36	4,31	4,31	32	4,12	4,12	35	4,14	35	4,43	4,29		
21-22	56	55	4,13	54	4,09	4,11	24	4,46	4,46	23	4,39	4,39	24	4,21	23	4,48	4,34		
20-21	11	11	4,09	11	3,45	3,77		*	3,44		*	3,22		*		*	4,22		
19-20	17	17	3,76	17	3,41	3,59		*	3,62		*	3,56		*		*	4,12		
18-19	22	21	4,24	22	4,09	4,16		*	4,19		*	4,24		*		*	4,57		
							DE	VELOPMEN'	Γ OF RESUL	TS OF TEACH	IING								
					MECES D						MECES E				MECES F				
	6.1. Auto		6.2. Skills			petence to		tills to work i			Ability to	Average MECES		ity to write		mpetence to	Average MECES		
	initiate, ma lead inn		collabora	tive work.		research e to society		disciplinary ontexts.	D	iiivootiga	ite with sociansibility and	E		h reports / icles.		and expose arch results to	F		
	research to	eams and								scienti	ific integrity.				any	audience.			
A. year	n°surv. A	VERAGE	n <sup>o</sup> surv.	AVERAGE	n°surv.	AVERAGE	E nºsu	rv. AVERAC	GE	n°surv	. AVERAGE		n°surv.	AVERAGE	n°surv.	AVERAGE			
23-24	16	4	16	3,5	16	3,88	16	4	3,84	16	4,12	4,12	16	3,94	16	4,12	4,03		
22-23	32	4,31	34	4,35	33	4,36	34	4,59	4,41	35	4,57	4,57	36	4,47	34	4,44	4,46		
21-22	22	4,32	22	4,27	24	4,29	23	4,57	4,36	24	4,54	4,54	23	4,39	24	4,5	4,45		
20-21		*		*		*		*	4,44		*	4,11		*		*	4,22		
19-20		*		*		*		*	4		*	4,25		*		*	4,12		
18-19		*		*		*		*	4,29		*	4,71		*		*	4,52		
		DEVELOPN	MENT OF RESUMECES G	ULTS OF TEA	ACHING					N	MONITORIN	IG AND SU	PERVISION						
	9.1. Skills progress in social or tect aspe	n cultural, chnological ects.	9.2. Skills innov	to promote ration.	MECES	Average of section	10. My to providin adequate g througho	g me juidance out the	able to de activitie doctoral pro	s of the ogram that I	supervisoresearch pl	visor is sing my an regularly	had e informati out my re	now, I have enough on to carry esearch plan	academi that I hav far	general, the ic orientation e received so for the	Average of section		
A. year	n°surv. A			AVERAGE				VERAGE		VERAGE		VERAGE		AVERAGE		AVERAGE			
23-24		3,88	16	3,81	3,84	3,94	18	4,5	18	3,44	17	4,47	17	4	18	3,56	3,99		
22-23	31	4,48	30	4,4	4,44	4,38	38	4,53	38	4,13	38	4,42	38	4,16	38	4,34	4,32		
21-22	24	4,29	24	4,38	4,33	4,39	54	4,52	56	4,11	56	4,21	56	4,27	55	4,22	4,26		
20-21		*		*	4,22	3,98	11	3,73	11	4,18	11	3,55	11	4,18	11	3,45	3,82		
19-20		*		*	4,25	3,99	17	3,71	17	3,88	17	3,53	17	4,12	17	3,53	3,75		
18-19		*		*	4,52	4,44	22	4,23	22	4,23	22	4,14	22	4,55	22	4,14	4,25		



RUCT: 5600319

Average

4,42

4,03

4,49

( Doctoral estud survey )

3111 - PROGRAMA DE DOCTORADO EN DESARROLLO LOCAL Y COOPERACIÓN INTERNACIONAL Academic Year: 23-24

A	cadem	ic Year: 23	-24		311	1 - PROGRA	AMA DE I	OCTORAL	O EN DE	SAKKULLU	LUCAL	COOPERA	ICION IN	TERNACIO	JNAL	
						MOBILITY	PROGRAM	MES: ERASMI	US, INTERNA	ATIONAL PROC	GRAMME O	R OTHERS				
	acader level	elieve that the mic-research at the host sity/institution	academi of my stu	ink that the c recognition udy period in country was	information information in the U	ention and on received Iniversitat de ia before.	period h improve n	s mobility nelped me ny language kills	mobil improved	eve that the ity period my research pacity		ancial aid ceived		hing staff at t university	I spent a	ty period that at the other or institution
A. year		AVERAGE		AVERAGE		AVERAGE		AVERAGE		AVERAGE	n°surv.	AVERAGE	n°surv.	AVERAGE	n°surv.	AVERAGE
23-24	2	*	2	*	2	*	2	*	2	*	1	*	2	*	2	*
22-23	9	4,33	8	4,25	6	3,83	8	3,62	9	4,44	9	3,56	9	4,44	8	4,12
21-22	8	4,88	7	4,14	6	4	7	4,86	8	4,5	7	3,86	8	4,5	8	4,5
20-21	3	4,67	3	5	3	4,33	2	*	3	4,67	3	3,33	3	4,67	3	4,67
19-20	5	4	5	4,4	4	4,25	4	4	5	4	5	3	5	4,6	5	4
18-19	13	4,54	13	4,69	12	4,25	13	4,46	13	4,77	12	3,75	13	4,77	12	4,58
							DO	CTORAL THE	SIS							
A woor	compe thesis a the	objectives and stences of my are clear from beginning	assessr are suita publishe	rements and ment criteria able and are	researd provided b super	ance and th support by my thesis visor for	superviso acco	r, my thesis or has been essible	preparing thesis is the resu	time spent my doctoral in line with ult obtained	doctora improving tra	mpleting my thesis I'm my research	satisfied expe	ar, I have d my initial ctations	Average of section	
A. year	n surv.	AVERAGE *	n surv.	AVERAGE *	n°surv. A	*	n°surv. A	*	n surv. A	AVERAGE *	n surv. A	VERAGE *	n surv.	AVERAGE *	*	
23-24		*		*		*		*		*		*		*	*	
		*		*		*		*		*		*		*	*	
21-22	1.1		10		11		1.1		11		1.1		11			
20-21	11	4,27	10	3,6	11	3,91	11	3,73	11	3,82	11	4,36	11	3,64	3,91	
19-20	17	3,76	17	3,65	17	3,47	17	3,88	17	3,65	17	4,29	17	3,76	3,78	
18-19	21	4,24	21	3,95	21	4,38	21	4,62	21	4,14	21	4,76	21	4,24	4,33	
		FACILITII	ES AND RI	ESOURCES				ACADEM	IIC MANAG	EMENT						
A. year	material su	e facilities and resources are uitable	mate	he library erials are cessible AVERAGE	Average of section	33. The sprovided Doctoral Specification with no surv. A	by the chool for th issues	34. The inf provided Doctoral S website is u	on the School's	35. The organd planning doctoral probeen addingsury. AV	ng of the gram has equate	Average of section				
23-24	17	3,65	17	4	3.82	18	3,06	18	3,5	17	3,41	3.32				
22-23	33		35		4,37	37	3.57	37		37		3,83				
21-22	45	4,36	54	4,37	4,37	54	4.02	54	3,84 4.04	53	4,08	4.12				
		, .		4,26	, -		, -				,-	,				
20-21	11	4,18	11	3,82	2 65	11	3,73	10	3,5	10	3,7	3,65				
19-20	17	3,71	17	3,59	3,65	17	3,88	17	3,76	17	3,82	3,82				
18-19	22	4,14	21	4,67	4,4	20	4,15	21	4,24	21	4,33	4,24				

Academic Year: 23-24

## **EVALUATION OF DOCTORAL STUDIES PROGRAMMES**

RUCT: 5600319

( Doctoral estud survey )

3111 - PROGRAMA DE DOCTORADO EN DESARROLLO LOCAL Y COOPERACIÓN INTERNACIONAL

					GLOBAL					
	Satisfaction with the teaching staff		teaching staff infrastruc		Activitats transversals i específiques del programa de doctorat	My personal experience, both academic and extracurricular, at the		I would r this o prog	Average of section	
A. year	n°surv.	AVERAGE	n°surv.	AVERAGE	n°surv. AVERAGE	n°surv.	AVERAGE	n°surv.	AVERAGE	
23-24	16	3,94	13	3,92	*	15	3,47	16	3,5	3,7
22-23	38	4,37	30	4,4	*	26	4,38	38	4,42	4,39
21-22	47	4,47	39	4,36	*	36	4	50	4,3	4,3
20-21	11	4,09	11	4,09	*	11	3,73	11	3,64	3,89
19-20	15	3,73	16	3,94	*	15	3,73	16	3,75	3,79
18-19	21	4,67	21	4,38	*	18	4,39	21	4,48	4,48

<sup>\*</sup> The average item is calculated from three surveys rating.

Average of a section is calculated by weighting the number of responses for each item.