

5

Enrollment:

Total respondents:

EVALUATION OF OFFICIAL MASTERS COURSES. ACADEMIC YEAR: 23-24

RUCT: 4315792

(End-Of-Course Survey. STUDENTS)

2219 - MÁSTER UNIVERSITARIO EN ENFERMERÍA ONCOLÓGICA Yes No Yes No Are you working while following your 4 Have you received any kind of 4 Master's Degree? scholarship/grant for this Master's Degree? 20.00% 80.00% 20.00% 80.00% Frequency Response 2 5 TRAINING PROGRAMME AVERAGE N/C 1 2 3 5 0 2 1. The objectives and graduate profile of the Master's Degree were described clearly in a transparent way 3,60 3,20 0 2. The subjects taught during the Master's Degree and their content were appropriate for the objectives of MD 0 3,51 3. I belive that there has been an appropriate balance between theory and practice 0 3.80 3 ,1 0 2 3,68 4. I belive that the content of the Master's Degree was significantly different from ... my graduate course 0 0 3,40 5. The sequence of the subjects was satisfactory and avoided gaps and repetitions 3,40 0 Average of section 3,48 ORGANITZACIÓ DE L'ENSENYAMENT 6. The information in the educational programmes or guides of the subjects was extensive and detailed 3.20 4,80 0 0 0 0 4 7. The educational programmes or guides were available before I enrolled 2 8. The organization and management of the Master's Degree were satisfactory 3,40 9. The information given to students to manage/organize the Master's Degree was satisfactory 4.00 0 0 3 10. The means of communication used to disseminate information on the different aspects of the Master's De 4,00 0 0 0 11. The initial planning and programmed activities were adhered to 4.00 0 0 0 0 3 12. I belive that coordination between teaching staff was satisfactory 3,60 Average of section 3.86 INFRASTRUCTURE 13. The classrooms and their equipment were appropriate for the Master's Degree 4,25 4.50 0 0 3 14. The areas set aside for working and studying and their equipment were appropriate 15. The laboratories, workshops and experimental areas and their equipment were appropriate for teaching. 4.50 16. I consider that the library and reading room facilities were satisfactory 4.25 0 0 0 4,00 17. The quantity, quality and accessibility of information in the library ... were appropriate 0 4,3 Average of section STUDENT TUTORIALS 18. The tutorial needs were met to my satisfaction 4,40 4,80 0 0 19. The professors adhered to the schedule established for tutorials 4

4,6

Average of section

25

Period of survey: 21/05/2024 - 25/06/2024

Scale used: 1 to 5

: Global UV Average

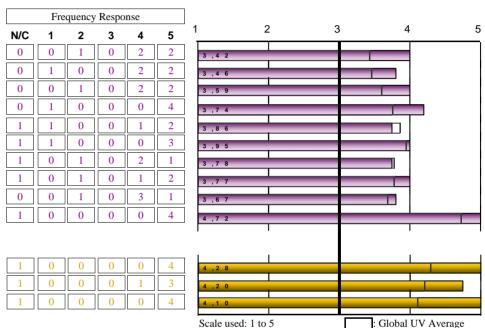


EVALUATION OF OFFICIAL MASTERS COURSES. ACADEMIC YEAR: 23-24 (End-Of-Course Survey. STUDENTS)

RUCT: 4315792

| | 0 | 1 | 2-4 | 5-7 | 8-10 | >10 |
|---|-------|-------|--------|--------|--------|--------|
| | 0 | 0 | 1 | 2 | 1 | 1 |
| 20. Total hours spent in tutorials during this course | 0,00% | 0,00% | 20,00% | 40,00% | 20,00% | 20,00% |

| TEACHING-LEARNING PROCESS | AVERAGE | | | | | | | | | |
|---|---------|--|--|--|--|--|--|--|--|--|
| 21. In general, the teaching methodologies used encouraged students to get involved in the subject | 4,00 | | | | | | | | | |
| 22. The teaching/learning methodologies used developed the skills of analysis and synthesis | | | | | | | | | | |
| 23. The practical work in the modules adequately supported the theoretical element | | | | | | | | | | |
| 24. The recommended course material was appropriate for educational requeriments | | | | | | | | | | |
| 25. The bibliography of the different modules was appropriate and up-to-date | | | | | | | | | | |
| 26. The initial work schedule was fulfilled satisfactorily with regard to course contents, etc. | | | | | | | | | | |
| 27. The knowledge, skills and approaches proposed in the educational guides or programmes were develope | | | | | | | | | | |
| 28. In general, the appraisal procedures and criteria were in line with the proposed objectives | | | | | | | | | | |
| 29. The standard demanded in the appraisal was in line with the teaching given | | | | | | | | | | |
| 30. I regulary attended the 'in situ' classes and other activities programmed in the Masters course | | | | | | | | | | |
| TEACHING APPROACH Average of section | 4,02 | | | | | | | | | |
| 31. The professors complied with the scheduled timetable | | | | | | | | | | |
| 32. The professors demonstrated that they had satisfactory knowledge of the subjects in question | 4,75 | | | | | | | | | |
| 33. The professors had a positive attitude towards the students | 5,00 | | | | | | | | | |
| Average of section | 4.92 | | | | | | | | | |






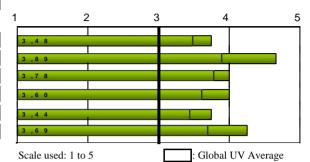
EVALUATION OF OFFICIAL MASTERS COURSES. ACADEMIC YEAR: 23-24

RUCT: 4315792

(End-Of-Course Survey. STUDENTS)

| OVERALL | | AVERAGE |
|--|--------------------|---------|
| Satisfaction with the Masters course | | 3,75 |
| Quality of the teaching staff | | 4,67 |
| Relevance of the postgraduate course | | 4,00 |
| Good value for money | | 4,00 |
| Recommend this Master's Degree to other students | | 3,75 |
| Usefulness of the postgraduate course | | 4,25 |
| | Average of section | 4.04 |







EVALUATION OF OFFICIAL MASTERS COURSES. ACADEMIC YEAR: 23-24 (End-Of-Course Survey. STUDENTS)

| | | | | | | | 221 | 9 - MÁS | TER UNI | VERSI | TARIO EN | N ENFER | MERÍA | ONCOLO | ÓGICA | | | | | | | |
|---|---|--------------------------------|--------------------|------------------------------|-----------------------|---|---------------------|------------------------|---------------|--|-------------------------|------------------------------|--|-----------------------------------|----------------------------------|---|---------------|--|----------|-----------------------|-----------------------------------|-------|
| | | | | | | | | TRAI | NING PRO | GRAMMI | Ξ | | | | | | COUR | RSE ORGA | NISATI | ION | | |
| EVOLUTION 1. The objective and graduate profile clearly. | | raduate | their content were | | baland | 3 an appropiate balance between theory and practice | | different from my | | 5. The sequence of the subjects was satisfactory | | in (| 6. The informati in guides was extensive | | guides vailable be enrolle | e before I Management | | nent were | nt were | | | |
| | Collecte | | | no. resp. | average | no. resp | | no. resp | average | no. resp. | | no. resp. | average | | no. res | 1 ' | ge no | | verage | no. resp. | average | • |
| 23-24 | 5 | 23-22 | | 5 | 3,6 | 5 | 3,2 | 5 | 3,8 | 5 | 3,4 | 5 | 3,4 | 3,48 | 5 | 3,2 | | 5 | 4,8 | 5 | 3,4 | |
| 22-23 | 12 | 22-22 | 19 | 11 | 3,82 | 12 | 3 | 12 | 3,08 | 12 | 3,17 | 12 | 2,92 | 3,19 | 11 | 3,45 | i | 11 | 4,27 | 12 | 3,5 | |
| 1-22 | 5 | 21-22 | 19 | 5 | 3,2 | 5 | 2,8 | 5 | 1,8 | 5 | 2,4 | 5 | 1,6 | 2,36 | 5 | 2,2 | | 4 | 3,5 | 5 | 2,6 | |
| 0-21 | 10 | 20-22 | | 10 | 3,1 | 10 | 2,2 | 10 | 1,9 | 10 | 2,3 | 10 | 2,1 | 2,32 | 10 | 2,5 | | 9 | 3,44 | 10 | 1,7 | |
| 19-20 | 9 | 19-22 | 19 | 9 | 3,78 | 9 | 3 | 9 | 2,11 | 9 | 3,89 | 9 | 3,11 | 3,18 | 9 | 3,67 | ' | 9 . | 4,11 | 9 | 2,44 | |
| 8-19 | 13 | 18-22 | 19 | 13 | 4,15 | 13 | 3,85 | 13 | 3,62 | 13 | 4 | 13 | 2,92 | 3,71 | 13 | 3,54 | | 11 | 3,73 | 13 | 3,46 | |
| | | | | | COURSE | ORGAN | ISATION | | | | | | | | INFR | ASTRUCT | URE | | | | | |
| | Information to students to manage/organize 10. The means of communication were appropriate | | ication | planning and | | | | Average of section | and equipn | assrooms d their nent were | wor | Areas for king and and their | 15. Labo experimer and equi | ital areas | read | e library a ding room cilities | | library documenta archives | iry o | Average of section | | |
| . year | no. resp. | average | no. | . resp. | average | no. resp. | average | no. resp. | average | | no. resp. | | no. resp | . average | no. resp. | average | no. resp | o. averag | ge no. | resp. ave | erage | |
| 3-24 | 5 | 4 | | 5 | 4 | 5 | 4 | 5 | 3,6 | 3,86 | 4 | 4,25 | 4 | 4,5 | 4 | 4,5 | 4 | 4,25 | | 4 4 | ļ | 4,30 |
| 2-23 | 10 | 3,6 | 1 | 10 | 3,3 | 10 | 3,9 | 12 | 3,33 | 3,62 | 12 | 3,92 | 12 | 3,83 | 12 | 3,67 | 10 | 3,7 | | 84 | 1 | 3,81 |
| 1-22 | 5 | 2,6 | | 4 | 3,25 | 5 | 3,4 | 5 | 3,2 | 2,94 | 5 | 2,2 | 5 | 2,6 | 5 | 2,6 | 5 | 2,6 | | 5 3 | 3 | 2,60 |
| 0-21 | 10 | 2,5 | 1 | 10 | 2 | 10 | 2,1 | 10 | 1,9 | 2,29 | 9 | 2,78 | 9 | 2,33 | 8 | 2,5 | 9 | 2,44 | 1 | 10 3, | ,6 | 2,76 |
| 9-20 | 9 | 3,44 | | 8 | 3,88 | 9 | 2,22 | 9 | 2,89 | 3,23 | 9 | 4 | 9 | 4,11 | 9 | 4,11 | 9 | 4,44 | | 8 4, | ,5 | 4,23 |
| 8-19 | 12 | 4,17 | 1 | 10 | 3,8 | 11 | 4 | 13 | 3,85 | 3,78 | 13 | 3,38 | 13 | 3,62 | 12 | 3,67 | 13 | 3,85 | 1 | 10 3, | ,9 | 3,67 |
| | | | | | | | | | | TE | ACHING-LE | EARNING F | ROCESS | | | | | | | | | |
| | gem involv | ncoura_ ent the ement of | lo | 22met ogies s analysis | skills of vectors and | the the | quately to oretical | 24. recomm course r | naterial a | to-d | ohy was e and up- fu | | was actorily | 27. Knowled skills and approaches | d prosin crite | 8. Apprais ocedures a eria approp | and oriate | 29. The st demanded apprais | d in the | attende situ' clas | egulary ed the 'in sses and | d sec |
| . year | no. resp. | average | | | | no. resp. | average | no. resp. | | io. resp. | | o. resp. a | | | erage no. 1 | | rage r | | average | no. resp. | | |
| 23-24 | 5 | 4 | | 5 | 3,8 | 5 | 4 | | 4,2 | | 3,75 | _ 4 | 4 | 4 3 | ,75 | 4 | · | 5 | 3,8 | 4 | _ 5 | 4, |
| 2-23 | 11 | 3,18 | 1 | 12 | 3,33 | 12 | 3,42 | 10 | 3,3 | 10 | 3,9 | | 3,75 | 11 3 | ,36 1 | - — — <u> </u> | | | 3,58 | 12 | 4,5 | 3 |
| 1-22 | 5 | 3 | | 5 | 3 | 5 | 3 | 5 | | 5 | 3,4 | 5 | 3,6 | 5 | 2,8 | 2, | 8 | 5 | 3 | 3 | 4,67 | 3 |
| 0-21 | 10 | 2,2 | 1 | 10 | 2,1 | 10 | 2,5 | 8 | 2,38 | 10 | 3,5 | 10 | 1,9 | 10 | 21 | 01, | 9 | 10 | 1,9 | 10 | 4,4 | 2 |
| 9-20 | 9 | 3,56 | | 9 | 3,33 | 8 | 2,25 | 9 | 3,56 | 9 | 3,67 | 9 | 3 | 9 3 | ,11 9 | 3,1 | 1 | 9 | 3,89 | 9 | 4,67 | 3 |
| 8-19 | 13 | 3,77 | 1 | 13 | 3,92 | 13 | 3,77 | 12 | 4 | 13 | 4,08 | 12 | 3,75 | 12 4 | ,08 | 3 4 | | 13 | 4,23 | 13 | 4,92 | 4, |



EVALUATION OF OFFICIAL MASTERS COURSES. ACADEMIC YEAR: 23-24 (End-Of-Course Survey. STUDENTS)

| | | STUD | ENT TUTO | DRIALS | | TEACHING APPROACH | | | | | | | | |
|---------|---|---------|--------------------|--|------|---|---------|--|---------|--------------------|---------|------|--|--|
| | 18. The tutorial needs were met to my satisfaction 19. The professors adhered to the schedule for tutorials | | Average of section | 31. The professors complied with the scheduled timetable | | 32. The professors demonstrated knowledge | | 33. The professors had a positive attitude towards | | Average of section | | | | |
| A. year | no. resp. | average | no. resp. | average | | no. resp. | average | no. resp. | average | no. resp. | average | | | |
| 23-24 | 5 | 4,4 | 5 | 4,8 | 4,60 | 4 | 5 | 4 | 4,75 | 4 | 5 | 4,92 | | |
| 22-23 | 9 | 3,89 | 9 | 4,67 | 4,28 | 12 | 4,08 | 12 | 4,42 | 12 | 4,25 | 4,25 | | |
| 21-22 | 4 | 4,5 | 4 | 4 | 4,25 | 5 | 4 | 5 | 3,2 | 5 | 4,2 | 3,80 | | |
| 20-21 | 8 | 2,88 | 8 | 2,88 | 2,88 | 9 | 2,11 | 9 | 2,44 | 9 | 2,78 | 2,44 | | |
| 19-20 | 9 | 4,11 | 9 | 4,11 | 4,11 | 9 | 4 | 9 | 4,33 | 9 | 4,56 | 4,30 | | |
| 18-19 | 11 | 4,45 | 11 | 4,55 | 4,50 | 13 | 4,23 | 13 | 4,46 | 13 | 4,77 | 4,49 | | |

| | OVERALL | | | | | | | | | | | | |
|---------|--|---------|-----------|----------------------|-----------|-----------------------|-----------|-------------------|-----------|------------------------------------|-----------------------------------|---------|--------------------|
| | Satisfaction with the Master's Degree | | | y of the ng staff | | ce of the s Degree | | value for oney | Master's | nend this Degree to students | Usefulness of the Master's Degree | | Average of section |
| A. year | no. resp. | average | no. resp. | average | no. resp. | average | no. resp. | average | no. resp. | average | no. resp. | average | |
| 23-24 | 4 | 3,75 | 3 | 4,67 | 4 | 4 | 4 | 4 | 4 | 3,75 | 4 | 4,25 | 4,04 |
| 22-23 | 11 | 3,27 | 10 | 4,2 | 11 | 4 | 11 | 3,55 | 11 | 2,73 | 11 | 3,27 | 3,49 |
| 21-22 | 4 | 2,25 | 4 | 3,75 | 4 | 3,25 | 4 | 3 | 4 | 2 | 4 | 2,75 | 2,83 |
| 20-21 | 9 | 1,89 | 9 | 2,67 | 9 | 3,11 | 9 | 2,11 | 9 | 2 | 9 | 2,56 | 2,39 |
| 19-20 | 9 | 3,11 | 9 | 4,22 | 9 | 3,44 | 9 | 2,89 | 9 | 3 | 9 | 3,22 | 3,31 |
| 18-19 | 13 | 4,31 | 13 | 4,46 | 13 | 4,31 | 12 | 4,08 | 13 | 4,38 | 13 | 4,23 | 4,30 |

^{*} Average of a section is calculated by weighting the number of responses for each item.