

EVALUATION OF OFFICIAL MASTERS COURSES. ACADEMIC YEAR: 23-24

RUCT: 4313942

(End-Of-Course Survey. STUDENTS)

2252 - MÁSTER UNIVERSITARIO EN HISTORIA DE LA CIENCIA Y COMUNICACIÓN CIENTÍFICA

Yes No Yes No Are you working while following your 7 0 Have you received any kind of 0 7 Master's Degree? scholarship/grant for this Master's Degree? 100,00% 0.00% 0.00% 100.00% Frequency Response 2 5 TRAINING PROGRAMME AVERAGE N/C 1 2 3 5 0 0 5 1. The objectives and graduate profile of the Master's Degree were described clearly in a transparent way 4.29 0 4,43 0 0 2. The subjects taught during the Master's Degree and their content were appropriate for the objectives of MD 0 4 3,51 3. I belive that there has been an appropriate balance between theory and practice 4.57 0 0 3 ,1 0 3,68 4. I belive that the content of the Master's Degree was significantly different from ... my graduate course 0 0 6 4.86 0 5. The sequence of the subjects was satisfactory and avoided gaps and repetitions 4.14 0 4,46 Average of section ORGANITZACIÓ DE L'ENSENYAMENT 6. The information in the educational programmes or guides of the subjects was extensive and detailed 4.29 4,83 0 0 0 5 7. The educational programmes or guides were available before I enrolled 3 8. The organization and management of the Master's Degree were satisfactory 4,43 0 9. The information given to students to manage/organize the Master's Degree was satisfactory 4.00 0 0 10. The means of communication used to disseminate information on the different aspects of the Master's De 4,17 0 0 5,00 0 0 11. The initial planning and programmed activities were adhered to 4,71 0 0 0 0 2 12. I belive that coordination between teaching staff was satisfactory Average of section 4.49 INFRASTRUCTURE 4,33 13. The classrooms and their equipment were appropriate for the Master's Degree 14. The areas set aside for working and studying and their equipment were appropriate 4.00 0 0 0 2 15. The laboratories, workshops and experimental areas and their equipment were appropriate for teaching. 3 .7 7 16. I consider that the library and reading room facilities were satisfactory * 6 0 0 0 0 4 , 0 9 3,75 17. The quantity, quality and accessibility of information in the library ... were appropriate 0 Average of section STUDENT TUTORIALS

~	_	 	. –	_	_	_	_	 	_

18. The tutorial needs were met to my satisfaction		4,71
19. The professors adhered to the schedule established for tutorials		4,80
	Average of section	4 75

36 Total respondents: Enrollment:

Period of survey: 21/05/2024 - 25/06/2024

Scale used: 1 to 5

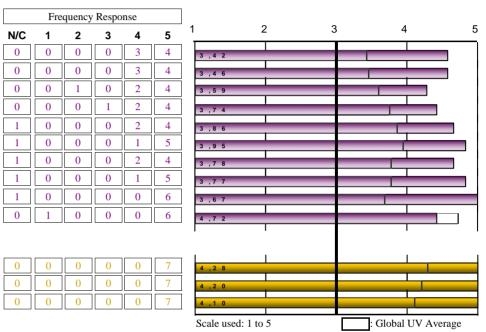
: Global UV Average



RUCT: 4313942

	0	1	2-4	5-7	8-10	>10
	1	1	0	2	0	3
20. Total hours spent in tutorials during this course	14,00%	14,00%	0,00%	29,00%	0,00%	43,00%


TEACHING-LEARNING PROCESS	AVERAGE							
21. In general, the teaching methodologies used encouraged students to get involved in the subject	4,57							
22. The teaching/learning methodologies used developed the skills of analysis and synthesis								
23. The practical work in the modules adequately supported the theoretical element								
24. The recommended course material was appropriate for educational requeriments								
25. The bibliography of the different modules was appropriate and up-to-date								
26. The initial work schedule was fulfilled satisfactorily with regard to course contents, etc.								
27. The knowledge, skills and approaches proposed in the educational guides or programmes were develope								
28. In general, the appraisal procedures and criteria were in line with the proposed objectives								
29. The standard demanded in the appraisal was in line with the teaching given	5,00							
30. I regulary attended the 'in situ' classes and other activities programmed in the Masters course	4,43							
TEACHING APPROACH Average of section	4,62							
31. The professors complied with the scheduled timetable	5,00							
32. The professors demonstrated that they had satisfactory knowledge of the subjects in question								
33. The professors had a positive attitude towards the students	5,00							
Average of section	n 5							

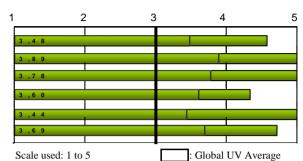




RUCT: 4313942

OVERALL		AVERAGE
Satisfaction with the Masters course		4,57
Quality of the teaching staff		5,00
Relevance of the postgraduate course		5,00
Good value for money		4,33
Recommend this Master's Degree to other students		5,00
Usefulness of the postgraduate course		4,71
	Average of section	4,78







				223	52 - MAS	IEK UN	IVEKSI	IAKIU E	л пізт	OKIA D	E LA CIE	NCIA I	COMIUNI	CACION	JENTIF	ICA				
							TRAI	NING PRO	GRAMME	}						COURSE	ORGANIS	ATION		
EVOLUTION		1. The objectives and graduate profile clearly		their co	ubjects and ntent were priate	balanc	balance between		4 content was different from my graduate course		5. The sequence of the subjects was satisfactory		in gu	6. The information in guides was extensive		7 guides were available before I enrolled		. Organization inagement we satisfactory	ere	
A. year	Collected	Cod	no. resp.	average	no. resp.	average	no. resp.	average	no. resp.	average	no. resp.	average		no. resp	. average	e no. re	sp. avera	ge no.	resp. avera	ige
23-24	7	23-2252	7	4,29	7	4,43	7	4,57	7	4,86	7	4,14	4,46	7	4,29	6	4,83		7 4,43	3
22-23	15	22-2252	15	4,33	15	4,33	15	4,2	13	4,92	15	4,2	4,38	15	4,4	14	4,14	1	4,13	3
21-22	7	21-2252	7	4,29	7	4,14	6	4,5	6	4,83	7	3,86	4,30	6	4	6	4,33		7 4	
20-21	18	20-2198	17	4,29	17	4,41	16	4,44	17	4,82	18	4,22	4,44	18	4,44	16	4,06	1	4,59)
19-20	17	19-2198	16	4,31	17	4,35	15	4,13	11	4,73	17	3,88	4,25	17	4,24	15	4,13	1	4,35	5
18-19	13	18-2198	13	4,23	13	3,92	13	3,38	12	4,5	13	3,46	3,89	13	3,69	11	3,64	1	4,08	3
COURSE ORGANISATION INFRASTRUCTURE																				
	students to comm		10. The m commun were app	ication	11. The plannin prograr	g and nmed	12. Coor between staff sat	teaching	Average of section	equip	Classrooms nd their oment were	wo studyi	Areas for rking and ng and their	15. Labora experiments and equipr	al areas	16. The lik reading faciliti	room	docui	library and imentary hives	Average of section
A. year	no. resp.	average	no. resp.	average	no. resp.	average	no. resp.	average		no. res	p. average	no. resp	o. average	no. resp.	verage r	no. resp.	average	no. resp.	average	
23-24	7	4	6	4,17	7	5	7	4,71	4,49	3	4,33	4	4	11	*	1	*	4	3,75	4,00
22-23	15	4,2	15	4,33	15	4,33	15	4,33	4,27	9	4,44	9	4,33	5	4,2	5	3,8	8	4,12	4,22
21-22	7	4,14	66	4,33	7	4,43	7	4,71	4,28	2	*	2	*		*	1	*	3	4,67	
20-21	17	4,24	17	4,12	17	4,82	17	4,71	4,43	8	4,12	8	3,38	4	3,5	6	4	12	4,5	4,00
19-20	17	4,29	17	4	16	4,44	17	4,41	4,27	9	4	6	4	4	3,5	5	4,4	10	4,3	4,09
18-19	13	4,31	13	3,92	13	4,77	13	4,15	4,09	8	3,62	8	4	6	3,5	6	3,5	8	3,62	3,67
									TEA	ACHING-I	LEARNING 1	PROCESS	8							
	21. End	nt the nent of	22met logies s analysis	skills of vs and	23. The property work adequate the theorem	uately to etical	24. T recomm course m	ended naterial	25. T bibliograp appropriate	hy was and up-	26. The initians schedule fulfilled satis	was	27. Knowled skills and approache	d prod	. Appraisal cedures an ia appropri	nd der	The standa manded in the appraisal	the a	30. I regulary attended the 'itu' classes a	in of and section
A. year	no. resp.	average	no. resp.	average	no. resp.	average 1	no. resp.	average r	no. resp.	average	no. resp. a	verage	no. resp. av	erage no. res	sp. avera	ge no. r	esp. aver	age no	. resp. avera	ige
23-24	7	4,57	7	4,57	7	4,29	7	4,43	6	4,67	6	4,83	6 4	,67 6	4,83	8 6	5		7 4,43	
22-23	15	4,4	15	4,47	_ 14	4,5	15	4,47	15	4,47	15	4,4	15	4,4 15	4,27	7 15	4,4		15 4,47	
21-22	6	3,83	6	4,17	5	4,4	6	4,33	6	4,33	6	4,5	6 4	4,33 6	4,17	6	4,5		6 4,67	
20-21	17	4,47	17	4,59	14	4,5	17	4,65	17	4,76	17	4,76	16 4	1 7	4,53	B 18	4,5	1	16 5	4,63
19-20	17	4,35	17	4,18	14	4,36	15	4,47	17	4,41	15	4,67	16 4	16	4,5	16	4,38	31	17 4,59	
18-19	13	4	12	4,08	12	3,92	13	4	13	3,92	13	4,77	13 4	1 ,08 13	4,31	1 13	4,08	3 1	12 4,25	4,14



		STUD	ENT TUTO	DRIALS		TEACHING APPROACH									
	needs we	· · · · · · · · · · · · · · · · · · ·		Average of section			32. The professors demonstrated knowledge		33. The professors had a positive attitude towards		Average of section				
A. year	no. resp.	average	no. resp.	average		no. resp.	average	no. resp.	average	no. resp.	average				
23-24	7	4,71	5	4,8	4,75	7	5	7	5	7	5	5,00			
22-23	12	4,33	11	4,55	4,43	15	4,53	15	4,73	15	4,6	4,62			
21-22	7	4,43	4	4,75	4,55	6	4,67	6	4,83	6	5	4,83			
20-21	17	4,59	14	4,93	4,74	18	4,83	18	4,89	18	4,89	4,87			
19-20	12	4,83	12	4,67	4,75	16	4,75	17	4,82	17	4,88	4,82			
18-19	11	4,27	13	4,23	4,25	13	4,62	13	4,85	13	4,92	4,79			

	OVERALL														
		etion with er's Degree		of the ng staff		ce of the s Degree	Good value for money		Master's	nend this Degree to students	Usefulness of the Master's Degree		Average of section		
A. year	no. resp.	average	no. resp.	average	no. resp.	average	no. resp.	average	no. resp.	average	no. resp.	average			
23-24	7	4,57	7	5	7	5	6	4,33	7	5	7	4,71	4,78		
22-23	15	4,4	15	4,53	15	4,47	15	4,33	15	4,4	15	4,33	4,41		
21-22	6	4,17	6	4,67	6	4,5	6	4	6	4,33	6	4,33	4,33		
20-21	17	4,59	17	4,76	17	4,71	17	3,76	17	4,59	17	4,47	4,48		
19-20	17	4,35	17	4,65	17	4,65	17	3,71	17	4,35	16	4,5	4,37		
18-19	13	4,08	13	4,62	13	4,62	12	3,67	13	4	12	4	4,17		

^{*} Average of a section is calculated by weighting the number of responses for each item.