Total respondents:

### EVALUATION OF OFFICIAL MASTERS COURSES. ACADEMIC YEAR: 24-25

(End-Of-Course Survey. STUDENTS)

#### 2256 - MÁSTER UNIVERSITARIO EN PENSAMIENTO FILOSÓFICO CONTEMPORÁNEO

Yes No Yes No Are you working while following your 2. 5 Have you received any kind of 6 Master's Degree? scholarship/grant for this Master's Degree? 29,00% 71.00% 14,00% 86,00% Frequency Response 2 5 TRAINING PROGRAMME AVERAGE N/C 1 2 3 5 1. The objectives and graduate profile of the Master's Degree were described clearly in a transparent way 3.14 4 , 0 3 2. The subjects taught during the Master's Degree and their content were appropriate for the objectives of MD 3,00 0 3,56 3. I belive that there has been an appropriate balance between theory and practice 2.50 3 ,1 2 2 3,68 4. I belive that the content of the Master's Degree was significantly different from ... my graduate course 3,67 0 5. The sequence of the subjects was satisfactory and avoided gaps and repetitions 3,29 0 3,12 Average of section ORGANITZACIÓ DE L'ENSENYAMENT 6. The information in the educational programmes or guides of the subjects was extensive and detailed 3.43 7. The educational programmes or guides were available before I enrolled 4,00 0 0 2 3 8. The organization and management of the Master's Degree were satisfactory 3,00 9. The information given to students to manage/organize the Master's Degree was satisfactory 2,43 0 0 10. The means of communication used to disseminate information on the different aspects of the Master's De 2,33 2,50 0 11. The initial planning and programmed activities were adhered to 2,57 0 0 12. I belive that coordination between teaching staff was satisfactory Average of section 2.89 INFRASTRUCTURE 13. The classrooms and their equipment were appropriate for the Master's Degree 3,86 14. The areas set aside for working and studying and their equipment were appropriate 4,17 0 0 2 15. The laboratories, workshops and experimental areas and their equipment were appropriate for teaching... 4,20 16. I consider that the library and reading room facilities were satisfactory 4,29 0 0 0 17. The quantity, quality and accessibility of information in the library ... were appropriate 0 0 0 3 4,14 4,12 Average of section STUDENT TUTORIALS 18. The tutorial needs were met to my satisfaction 3,43 3,67 0 19. The professors adhered to the schedule established for tutorials Average of section 3,54 Scale used: 1 to 5 Global Average

23

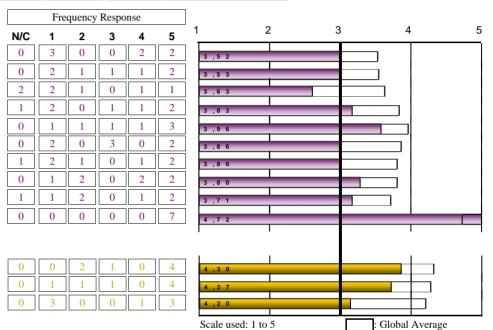
Enrollment:

Period of survey: 25/02/2025 - 31/03/2025




	0	1	2-4	5-7	8-10	>10
	1	2	1	0	1	0
20. Total hours spent in tutorials during this course	20,00%	40,00%	20,00%	0,00%	20,00%	0,00%

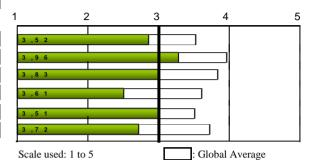
TEACHING-LEARNING PROCESS											
21. In general, the teaching methodologies used encouraged students to get involved in the subject	3,00										
22. The teaching/learning methodologies used developed the skills of analysis and synthesis											
23. The practical work in the modules adequately supported the theoretical element											
24. The recommended course material was appropriate for educational requeriments											
25. The bibliography of the different modules was appropriate and up-to-date											
26. The initial work schedule was fulfilled satisfactorily with regard to course contents, etc.											
27. The knowledge, skills and approaches proposed in the educational guides or programmes were develope											
28. In general, the appraisal procedures and criteria were in line with the proposed objectives											
29. The standard demanded in the appraisal was in line with the teaching given											
30. I regulary attended the 'in situ' classes and other activities programmed in the Masters course											
TEACHING APPROACH  Average of section	3,31										
31. The professors complied with the scheduled timetable											
32. The professors demonstrated that they had satisfactory knowledge of the subjects in question											
33. The professors had a positive attitude towards the students	3,14										
Average of section	3,57										





OVERALL		AVERAGE
Satisfaction with the Masters course		2,86
Quality of the teaching staff		3,29
Relevance of the postgraduate course		3,00
Good value for money		2,50
Recommend this Master's Degree to other students		3,00
Usefulness of the postgraduate course		2,71
	Average of section	2.9





							TRAI	NING PRO	GRAMME							COURSE O	RGANISA	TION		
EVOLUTION				baland	3 an appropiate balance between theory and practice different from my graduate course		the sub	5. The sequence of the subjects was satisfactory Average		in gu	information ides was ensive	availab	uides were ble before l nrolled	Manage	anization ment wer sfactory					
A. year	Collected	Cod	no. resp.	average	no. resp.	average	no. resp.	average	no. resp.	average	no. resp.	average		no. resp.	average	e no. resp	. average	no. resp.	averag	,e
24-25	7	24-2256	57	3,14	7	3	6	2,5	6	3,67	7	3,29	3,12	7	3,43	6	4	7	3	
23-24	3	23-2256	5 3	5	3	5	3	5	2	*	3	5	4,93	3	5	3	5	3	5	
22-23	4	22-2256	5 4	4,5	4	4,25	4	3,75	2	*	4	3,5	3,89	4	3,75	3	4	4	4	
21-22	3	21-2159	3	2,33	3	4	3	3,67	3	4	3	4,33	3,67	3	3	3	4	3	3,67	
20-21	3	20-2159	3	3	3	2,33	3	2,33	2	*	3	2,33	2,36	3	2,67	3	2,33	3	1,67	
19-20	4	19-2159	4	3,75	4	3,5	4	3,25	3	3,33	4	3	3,37	4	3,75	4	3,5	4	3	
				COURSE	ORGANIS	ATION								INFRA	STRUCTU	JRE				
	9. Information to students to communication manage/organize were appropriate		ication	ition planning and b		between teaching of section staff satisfactory		ar equip	13. Classrooms and their working and equipment were supprepriate appropriate appropriate acquipment		15. Laboratories, experimental areas and equipment		16. The library and reading room facilities		17 library and documentary archives		Averag of secti			
•	no. resp.	average	no. resp.	average			no. resp.	average		no. resp	p. average	no. resp	. average	no. resp. a		no. resp. a	verage n	io. resp. av	erage	
24-25	7	2,43	6	2,33	6	2,5	7	2,57	2,89	7	3,86	6	4,17	5	4,2	7	4,29	7 4	,14	4,12
23-24	3	5	3	5	2	*	3	5	5,00	3	5	3	5		*	3	5	3	5	
22-23	4	3,75	4	4	4	4,25	4	4	3,96	4	4	3	4,67		*	1	*	1	*	
21-22	3	3,67	3	4,33	3	4	3	3,33	3,71	3	4,67	3	4	2	*	3	4	3 4	,33	4,14
20-21	3	2,67	3	2,67	3	3,33	3	3	2,62	3	1,33	3	1,33	3	1,33	3	2,33	3 2	2,33	1,73
19-20	3	3,67	3	3,33	4	3,5	4	3,25	3,42	4	4,25	4	4		*	4	3,75	4	4	
									TEA	CHING-L	EARNING 1	PROCESS								
	21. Encoura_ gement the involvement of		gement the logies skills of very series and		ogies skills of work adequately to ranalysis and the theoretical co		recomm course n	recommended bibliog course material approp		ny was	26. The initian schedule fulfilled satis	was	27. Knowled skills and approaches	proc	Appraisal edures an a appropri	nd dema	he standar anded in th praisal	e attend	regulary led the 'ir asses and	n id se
. year	no. resp.	average	no. resp.	average	no. resp. a	verage 1	no. resp.	average r	o. resp.	average	no. resp. a	verage r	o. resp. ave	rage no. res	p. avera	ge no. res	p. averag	ge no. resp	. average	e
24-25	7	3	7	3	5	2,6	6	3,17	7	3,57	7	3	6	3 7	3,29	6	3,17	7	5	3
23-24	3	5	3	5	1	*	3	5	3	5	3	5	3	5 3	5	2	*	3	5	
22-23	4	4	_4	4,25	_ 2	*	3	4,33	4	4,25	4	4,25	4 4	,25 4	4,5	4	4,5	4	4,75	
21-22	3	3,67	3	3,67	2	*	3	4	2	*	_ 2	*	2	* 2	*	2	*	3	4,33	
20-21	3	1,67	3	1,67	3	2	3	2	3	2,67	3	3	3 2	,33 3	2,33	3	1,67	3	3	
19-20	3	2,33	2	*		*	3	4	3	3.67	4	4.25	4 3	.25 4	3.5	4	3,25	4	4,75	

		STUD	ENT TUTO	ORIALS		TEACHING APPROACH								
	·		Average of section	· ·		32. The professors demonstrated knowledge		33. The professors had a positive attitude towards		Average of section				
A. year	no. resp.	average	no. resp.	average		no. resp.	average	no. resp.	average	no. resp.	average			
24-25	7	3,43	6	3,67	3,54	7	3,86	7	3,71	7	3,14	3,57		
23-24	3	5	2	*	5,00	3	5	3	5	3	5	5,00		
22-23	4	4,5	4	4,5	4,50	4	4,75	4	5	4	4,75	4,83		
21-22	3	4	3	4	4,00	3	3,67	3	4,67	3	3,67	4,00		
20-21	3	3,33	3	3,33	3,33	3	3	3	3,67	3	2,67	3,11		
19-20	4	4,5	4	4,5	4,50	4	5	4	5	4	4,5	4,83		

	OVERALL												
	Satisfaction with the Master's Degree		Quality of the teaching staff		Relevance of the Master's Degree		Good value for money		Recommend this Master's Degree to other students		Usefulness of the Master's Degree		Average of section
A. year	no. resp.	average	no. resp.	average	no. resp.	average	no. resp.	average	no. resp.	average	no. resp.	average	
24-25	7	2,86	7	3,29	7	3	6	2,5	7	3	7	2,71	2,90
23-24	2	*	2	*	2	*	2	*	2	*	2	*	5,00
22-23	4	3,5	4	4,25	4	4,25	4	3	4	4,25	4	3,5	3,79
21-22	3	3,33	3	3,67	3	4,67	3	3,67	3	3,67	3	3,33	3,72
20-21	3	2,33	3	3	3	2,67	3	2	3	2	3	2,67	2,44
19-20	4	2,75	4	4,25	4	3,75	4	2,25	4	2,5	4	2,5	3,00

<sup>\*</sup> Average of a section is calculated by weighting the number of responses for each item.