### EVALUATION OF OFFICIAL MASTERS COURSES. ACADEMIC YEAR: 24-25

(End-Of-Course Survey. STUDENTS)

#### 2265 - MÁSTER UNIVERSITARIO EN ABOGACÍA Y PROCURA

Yes No Yes No Are you working while following your 10 8 Have you received any kind of 2. 16 Master's Degree? scholarship/grant for this Master's Degree? 56,00% 44.00% 11.00% 89.00% Frequency Response 2 5 TRAINING PROGRAMME AVERAGE N/C 1 2 3 5 0 1. The objectives and graduate profile of the Master's Degree were described clearly in a transparent way 4.11 9 4 , 0 3 2. The subjects taught during the Master's Degree and their content were appropriate for the objectives of MD 3,56 0 6 6 3,56 3. I belive that there has been an appropriate balance between theory and practice 3.33 0 6 3 ,1 2 3,68 4. I belive that the content of the Master's Degree was significantly different from ... my graduate course 3,11 0 3 4 5. The sequence of the subjects was satisfactory and avoided gaps and repetitions 3,44 0 3,51 Average of section ORGANITZACIÓ DE L'ENSENYAMENT 6. The information in the educational programmes or guides of the subjects was extensive and detailed 4.00 7. The educational programmes or guides were available before I enrolled 4,06 0 2 11 8. The organization and management of the Master's Degree were satisfactory 3,56 9. The information given to students to manage/organize the Master's Degree was satisfactory 3,78 0 4 10 10. The means of communication used to disseminate information on the different aspects of the Master's De 4,29 3,44 11. The initial planning and programmed activities were adhered to 3.82 12. I belive that coordination between teaching staff was satisfactory 4 Average of section 3.85 INFRASTRUCTURE 4,39 13. The classrooms and their equipment were appropriate for the Master's Degree 14. The areas set aside for working and studying and their equipment were appropriate 4,33 0 12 15. The laboratories, workshops and experimental areas and their equipment were appropriate for teaching... 4,21 16. I consider that the library and reading room facilities were satisfactory 4,62 2 0 0 13 17. The quantity, quality and accessibility of information in the library ... were appropriate 2 0 0 5 10 4,44 4,4 Average of section STUDENT TUTORIALS 18. The tutorial needs were met to my satisfaction 4,30 4,33 19. The professors adhered to the schedule established for tutorials

Total respondents: 18 Enrollment: 140 Period of survey: 10/12/2024 - 19/01/2025

4,32

Average of section

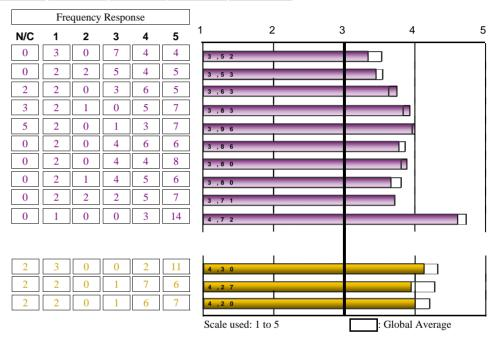
Global Average

Scale used: 1 to 5




	0	1	2-4	5-7	8-10	>10
	8	1	2	0	0	3
20. Total hours spent in tutorials during this course	57,00%	7,00%	14,00%	0,00%	0,00%	21,00%

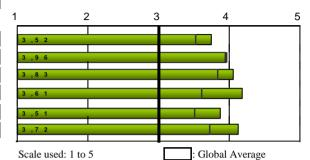
TEACHING-LEARNING PROCESS	AVERAGE									
21. In general, the teaching methodologies used encouraged students to get involved in the subject	3,33									
22. The teaching/learning methodologies used developed the skills of analysis and synthesis										
23. The practical work in the modules adequately supported the theoretical element										
24. The recommended course material was appropriate for educational requeriments										
25. The bibliography of the different modules was appropriate and up-to-date										
26. The initial work schedule was fulfilled satisfactorily with regard to course contents, etc.										
27. The knowledge, skills and approaches proposed in the educational guides or programmes were develope										
28. In general, the appraisal procedures and criteria were in line with the proposed objectives										
29. The standard demanded in the appraisal was in line with the teaching given										
30. I regulary attended the 'in situ' classes and other activities programmed in the Masters course	4,61									
TEACHING APPROACH  Average of section	3,81									
31. The professors complied with the scheduled timetable										
32. The professors demonstrated that they had satisfactory knowledge of the subjects in question										
33. The professors had a positive attitude towards the students	4,00									
Average of section	4.02									





OVERALL		AVERAGE
Satisfaction with the Masters course		3,75
Quality of the teaching staff		3,94
Relevance of the postgraduate course		4,06
Good value for money		4,19
Recommend this Master's Degree to other students		3,88
Usefulness of the postgraduate course		4,12
	Average of section	3,99





							TRAI	NING PRO	GRAMME	2						COURS	E ORGANIS	ATION		
EVOLUTION		UTION and graduate their co		e subjects and content were propriate 3 an appropriate balance between theory and practice		different from my the subject		sequence of Average of section factory		in (	6. The information in guides was extensive		7 guides were available before lenrolled							
. year	Collected	Cod	no. resp	. average	no. resp.	average	no. resp.	average	no. resp.	average	no. resp.	average		no. res	p. averag	e no.	resp. avera	ge no. re	sp. averag	ge
24-25	18	24-2265	18	4,11	18	3,56	18	3,33	18	3,11	18	3,44	3,51	18	4	1	7 4,06	18	3,56	
23-24	26	23-2115	26	3,5	26	3,15	26	2,73	25	2,76	26	3,08	3,05	26	3,23	2	2 3,55	26	2,85	
22-23	42	22-2115	40	3,5	41	2,9	42	2,14	42	2,31	41	2,37	2,64	41	3	3	9 3,69	42	1,98	
21-22	38	21-2115	37	3,05	38	2,47	38	1,63	38	2,13	38	2,16	2,29	38	2,87	3	3 3,21	38	1,82	
20-21	34	20-2115	34	3,38	34	2,97	32	2,16	34	2,59	34	2,62	2,75	34	3,32	3	0 4,03	34	2,09	
19-20	69	19-2115	66	3,23	69	2,58	69	2,19	69	2,19	68	2,26	2,48	68	2,68	6	2 3,02	69	1,75	
				COURSE	ORGANI	SATION								INFR	ASTRUCT	URE				
	9. Inform stude manage/	nts to	commu	means of nication propriate	11. The planning program	ng and mmed	between		Average of section	ar equip	lassrooms nd their ment were	wor studyii	Areas for king and and their	15. Labo experimer and equi	ital areas	readir	library and ng room lities	17 lib docum archiv	entary	Avera of sec
. year	no. resp.	average	no. resp.	average	no. resp.	average	no. resp.	average		no. resp	o. average	no. resp		no. resp.	average	no. resp.	average	no. resp.	average	
24-25	18	3,78	17	4,29	16	3,44	17	3,82	3,85	18	4,39	18	4,33	14	4,21	16	4,62	16	4,44	4,40
23-24	26	3,69	24	3,5	26	3,58	26	2,65	3,28	26	4	26	4,08	19	3,89	24	4,38	21	4,29	4,1
22-23	42	3,05	38	2,84	42	3,17	42	2,33	2,86	42	3,19	40	3,35	26	3,04	32	4,5	32	4,16	3,63
21-22	38	2,84	37	2,49	38	2,92	38	1,87	2,56	38	2,5	35	2,71	23	2,43	32	3,62	29	3,59	2,9
20-21	33	3,15	32	3	33	3,55	33	2,61	3,09	34	2,53	31	2,42	20	2	27	3,15	26	3,38	2,7
9-20	69	2,83	65	2,42	67	2,42	69	1,62	2,38	69	3,33	63	3,33	48	3,12	65	3,95	63	3,63	3,49
									TE	A CHING.I	EARNING	PROCESS								
	21. End geme involver	nt the nent of	22me logies analys	skills of	23. The p work adeq the theo	uately to retical	24. Trecomm course n	ended naterial	25. T bibliograp	he : hy was and up- f	26. The initi schedule ulfilled satis	al work was	27. Knowled skills and approaches	d pr	8. Appraisa ocedures a eria appropi	nd de	9. The stand emanded in appraisal	the atte	). I regulary ended the 'i classes ar	in nd s
. year	no. resp.	average	no. resp.	average	no. resp.	average	no. resp.	average r	no. resp.	average	no. resp.	verage r	o. resp. ave	erage no. 1	esp. avera	age no	. resp. aver	age no. r	esp. averag	ge
24-25	18	3,33	18	3,44	16	3,75	15	3,93	13	4	18	3,78	18 3	,89 1	3,6	7	18 3,72	2 18	4,61	
23-24	26	2,81	26	2,92	25	3,32	26	3,38	23	3,3	26	4,08	25 3	,24 2	5 3,1	22	26 3,3	1 25	4,68	
22-23	41	2,27	40	2,25	41	2,93	32	3,09	31	3,23	41	3,39	38 3	,05 4	2,7	8	41 2,4	1 40	4,68	
21-22	38	1,95	37	1,76	36	2,36	32	2,19	28	2,46	37	3,43	35 <b>2</b>	,66 3	6 2,4	4 3	37 1,95	5 37	4,57	
20-21	34	2,41	34	2,47	33	3	33	2,97	27	3,04	34	3,71	34 3	,29 3	3 2,9	7	34 2,74	1 32	4,88	
9-20	66	2,26	65	2,23	65	2,72	58	2,64	54	2,67	63	2,81	62 2	,66 6	4 2,5	5 /	64 2,4	<b>4</b> 64	4,58	

		STUD	ENT TUTO	ORIALS		TEACHING APPROACH								
	18. The tutorial needs were met to my satisfaction 19. The professors adhered to the schedule for tutorials		Average of section	31. The professors complied with the scheduled timetable		32. The professors demonstrated knowledge		33. The professors had a positive attitude towards		Average of section				
A. year	no. resp.	average	no. resp.	average		no. resp.	average	no. resp.	average	no. resp.	average			
24-25	10	4,3	9	4,33	4,32	16	4,12	16	3,94	16	4	4,02		
23-24	19	3,11	17	3,71	3,39	25	4,12	26	4,04	25	3,48	3,88		
22-23	22	3,32	19	3,68	3,49	41	3,9	41	3,83	40	3,2	3,65		
21-22	22	2,45	20	2,9	2,67	36	3,58	36	3,36	36	2,67	3,20		
20-21	22	3,09	19	3,21	3,15	34	3,94	34	3,85	34	3,5	3,76		
19-20	46	2,87	41	2,95	2,91	66	3,58	66	3,7	66	3,26	3,51		

	OVERALL												
	Satisfaction with the Master's Degree				Relevance of the Master's Degree		Good value for money		Recommend this Master's Degree to other students		Usefulness of the Master's Degree		Average of section
A. year	no. resp.	average	no. resp.	average	no. resp.	average	no. resp.	average	no. resp.	average	no. resp.	average	
24-25	16	3,75	16	3,94	16	4,06	16	4,19	16	3,88	16	4,12	3,99
23-24	26	2,96	26	3,65	26	3,12	26	3,88	26	3,04	25	3,48	3,35
22-23	41	2,32	41	3,27	41	2,68	41	3,54	40	2,38	40	3,05	2,87
21-22	35	1,94	35	2,83	33	2,76	35	2,54	35	2,03	34	2,62	2,45
20-21	34	2,47	34	3,41	32	3,19	34	3,24	34	2,65	34	3,15	3,01
19-20	65	2,37	65	3,25	63	2,71	65	2,8	64	2,23	65	2,72	2,68

<sup>\*</sup> Average of a section is calculated by weighting the number of responses for each item.