**ACADEMIC YEAR:** 

23-24

# 1930.- DOBLE GRADO DERECHO-CIENCIAS POLÍTICAS

( teacher survey )

Category as a teacher:

CU	TU	CEU	TEU	Contr. Dr.	Ajud. Dr.	Ajudant	Associat	As. Asist.	PIF	Altres
3	1	0	0	0	1	0	0	0	1	0
50,00%	16,67%	0,00%	0,00%	0,00%	16,67%	0,00%	0,00%	0,00%	16,67%	0,00%

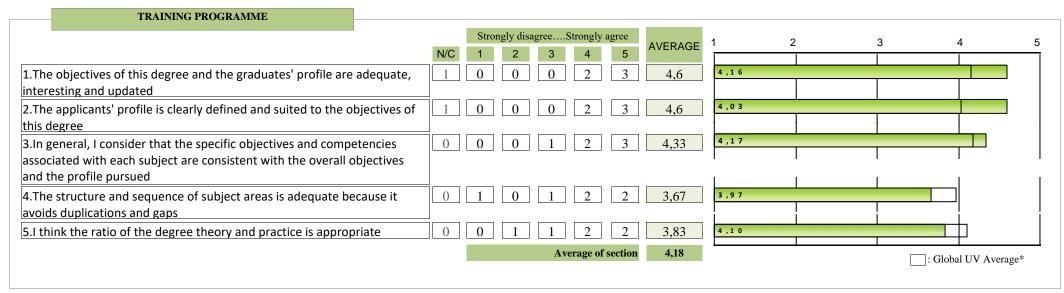
Type of teaching at this degree:

Teaches:													
theo and practical	Only theoty	Only practical											
5	0	0											
100,00%	0,00%	0,00%											

Number of subjects taught:											
AVERAGE	AVERAGE Minimum Maximum										
1,17	1	2									

Nº hours:		
AVERAGE	Minimum	Maximum
55,00	30	120

**RUCT:** 



<sup>\*</sup> The global averages compared in the graphs have been calculated with data from the last academic year in which all master degrees were evaluated: 23-24

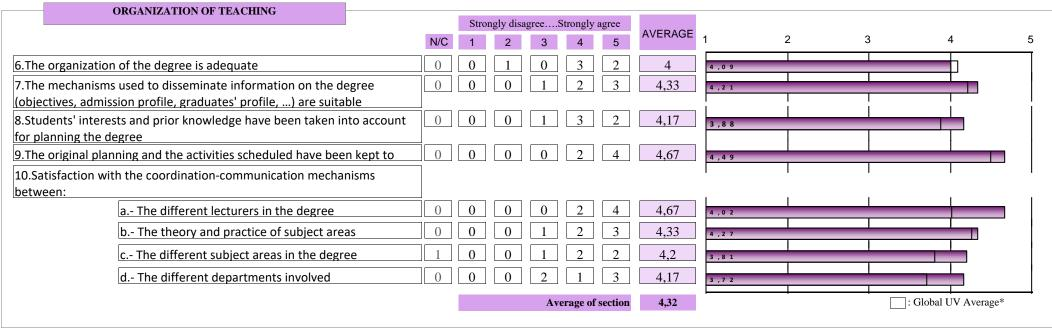
Surveys collected: 6 Surveys period: 03/06/2024 - 02/07/2024 *Printing date: 26/07/2024* Pg. 1

**ACADEMIC YEAR:** 

23-24

**RUCT:** 

Pg. 2



( teacher survey )

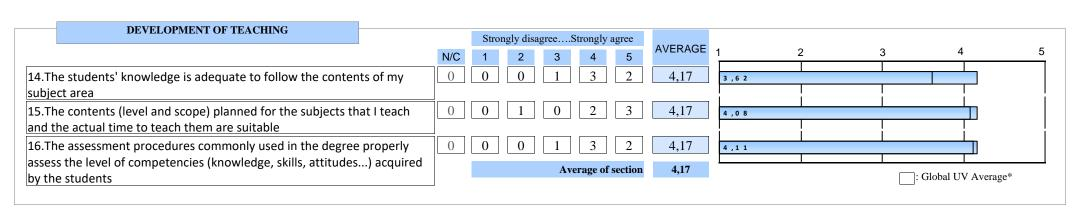
FACILITIES AND RESOURCES		Stro	ongly di	sagree	Strongly	agree					
	N/C	1	2	3	4	5	AVERAGE	1 2	3	4	5
11.The classrooms used for teaching and their equipment are suitable for	0	0	1	1	2	2	3,83	3 ,9 7			
the proper development of the degree  12.Laboratories, workshops and experimental areas, and their	3	0	0	0	2	1	4,33	3,99			
equipment, are adequate for the number of students and for the											
13. The quantity, quality and accessibility of library materials and documentary holdings meet the requirements of the degree	1	0	0		3	2	4,4	4 , 3 8			
				Av	erage of	section	4,14			: Global UV Average	e*

<sup>\*</sup> The global averages compared in the graphs have been calculated with data from the last academic year in which all master degrees were evaluated: 23-24

**ACADEMIC YEAR:** 

23-24

**RUCT:** 



( teacher survey )

STUDENTS											
		Stro	ngly disa	agree	Strongly	agree	A)/EDACE		_	_	_
	N/C	1	2	3	4	5	AVERAGE	1 2	3	4	5
17.Students regularly attend classes and those activities scheduled	0	0	0	0	2	4	4,67	3 ,7 2			
18.I think that students achieve the objectives set for the degree	0	0	0	0	3	3	4,5	3,88			
19.In general, students are motivated to study the degree	0	0	0	1	2	3	4,33	3 ,7 2			]
20.I think that the degree meets the students' expectations	0	0	0	1	3	2	4,17	3 ,8 2			
		Average of section			section	4,42	<u> </u>		: Global UV Ave	****	
										. Global U v Ave	rage.

TRAINING RECEIVED								
		Stro	ongly d	isagree	Strongly		AVERAGE	
	N/C	1	2	3	4	5		
21. The training received is in line with the needs of the degree in which I teach.	3	1	0	1	1	0	2,67	4 ,0 1
22.I'm satisfied with the training received.	3	1	0	1	0	1	3	4 ,1 8
<b>0</b> *** •		_						
				A	Average o	f section	2,83	: Global UV Average*

\* The global averages compared in the graphs have been calculated with data from the last academic year in which all master degrees were evaluated: 23-24

Printing date: 26/07/2024

Surveys collected: 6

Surveys period: 03/06/2024 - 02/07/2024

Pg. 3

**ACADEMIC YEAR:** 

23-24

**RUCT:** 

# 1922.- DOBLE GRADO DERECHO-CIENCIAS POLÍTICAS

( teacher survey )

						TRAI	NING PROGE	RAMME	ORGANIZATION OF TEACHING											
EVO	LUTION	degre	etives of the e and the es' profile	profile	applicants' e is clearly fined	objec comp	specific ctives and etencies of	sec	structure and juence of bjects	theory a	f the degree and practice propriate	Average of section	of the	organization degree is dequate	used to	nechanisms disseminate mation	degree, i	anning the it's consider terests of	planni	e original ng have n kept to
A. year	Collected	n°surv.	AVERAGE	nºsurv.	AVERAGE	n°surv.	AVERAGE	n°surv.	AVERAGE	n°surv.	AVERAGE		nºsurv.	AVERAGE	n°surv.	AVERAGE	n°surv.	AVERAGE	n°surv.	AVERAGE
23-24	6	5	4,6	5	4,6	6	4,33	6	3,67	6	3,83	4,18	6	4	6	4,33	6	4,17	6	4,67
21-22	15	12	4	12	4,42	11	3,91	12	3,17	12	3,58	3,81	13	4,08	12	4,25	12	3,58	13	4,23
19-20	9	8	4	8	4,38	8	4	8	4	8	4,5	4,18	9	3,89	8	4,25	9	3,89	8	4,5
17-18	5	5	4	5	4,4	5	4	5	3,8	5	4	4,04	4	3,75	4	4	4	4	4	4,5
14-15	5	5	3,6	4	3,75	5	3,4	3	2,67	4	3,25	3,38	4	3	4	3	3	2,67	4	3,5
12-13	4	3	3,33	4	3,5	3	3,33	4	2,5	4	2,5	3	3	2,67	3	3,67	3	2,33	3	3,33

				ORGANIZA	TION O	F TEACHING		FACILITIES AND RESOURCES								
		10.Satis	sfaction w	ith the coordin	ation-con	nmunication me	echanisms	between:		11.Classrooms used		,		13.Library materials		Average of
		e different cturers		theory and e of subjects	_	e different ject areas	-	e different artments	Average of	their equipment			workshops and experimental areas		and documentary holdings meet	
A. year	nºsurv.	AVERAGE	n°surv.	AVERAGE	n°surv.	AVERAGE	n°surv.	AVERAGE		n°surv.	AVERAGE	n°surv.	AVERAGE	n°surv.	AVERAGE	
23-24	6	4,67	6	4,33	5	4,2	6	4,17	4,32	6	3,83	3	4,33	5	4,4	4,14
21-22	13	3,62	13	4,08	12	3,17	12	3,17	3,78	12	4,08	7	4,14	12	4,33	4,19
19-20	9	4	9	4,22	9	3,78	9	3,78	4,03	9	4,33	5	4,2	9	4,56	4,39
17-18	3	3,67	5	4	4	3,5	4	2,75	3,78	5	3,6	3	4,33	5	4	3,92
14-15	5	2,4	4	3	4	2,5	3	2,33	2,81	4	3,5	3	3,33	4	3,75	3,55
12-13	3	3	2	*	3	3	4	3,25	3	4	2,75	3	3,33	4	3,75	3,27

Printing date: 26/07/2024

VNIVERSITAT ID VALÈNCIA

( teacher survey )

**ACADEMIC YEAR:** 

23-24

			D	EVELO	PMENT OF T	EACHIN	NG		STUDENTS										
Aveor		14.The students' knowledge is enough		15.The contents (level and scope) planned		16.The assessment procedures commonly used		Average of section	regula	17.Students regularly attend classes		students lieve the es defined	19.Students are motivated		20degree meets the students' expectations		Average of section		
A. year		n°surv.	AVERAGE	nºsurv.	AVERAGE	n°surv.	AVERAGE		nºsurv.	AVERAGE	nºsurv.	AVERAGE	nºsurv.	AVERAGE	n°surv.	AVERAGE			
23-24		6	4,17	6	4,17	6	4,17	4,17	6	4,67	6	4,5	6	4,33	6	4,17	4,42		
21-22		15	4,2	15	3,73	14	3,79	3,91	14	3,93	12	3,67	13	3,46	13	3,77	3,71		
19-20		9	4,89	9	4,67	9	4,44	4,67	9	4,78	9	4,44	9	4,67	7	4,43	4,59		
17-18		5	4,8	5	3,6	5	3,8	4,07	5	4,4	5	4,4	5	4,4	5	3,8	4,25		
14-15		5	3,8	5	3,8	5	3	3,53	5	3,6	5	3,8	5	4	5	3,6	3,75		
12-13		4	4	4	3,5	4	3,5	3,67	4	3,75	4	2,75	4	3,25	4	3	3,19		

		TRAINING RECEIVED												
	receive with the	e training ed is in line e needs of	22. I'm s the traini	Average of section										
A. year	n°surv.	AVERAGE	n°surv.	AVERAGE										
23-24	3	2,67	3	3	2,83									
21-22		*		*	*									
19-20		*		*	*									
17-18		*		*	*									
14-15		*		*	*									
12-13		*		*	*									

<sup>\*</sup> The average item is calculated from three surveys rating.

Average of a section is calculated by weighting the number of responses for each item.

<sup>\*\*</sup> The last 6 courses are shown