ACADEMIC YEAR:

23-24

(teacher survey)

1931.- DOBLE GRADO CCPOLÍTICAS-SOCIOLOGIA

Category as a teacher:

| CU | TU | CEU | TEU | Contr. Dr. | Ajud. Dr. | Ajudant | Associat | As. Asist. | PIF | Altres |
|-------|--------|-------|-------|------------|-----------|---------|----------|------------|-------|--------|
| 0 | 3 | 0 | 0 | 2 | 2 | 0 | 1 | 0 | 0 | 1 |
| 0,00% | 33,33% | 0,00% | 0,00% | 22,22% | 22,22% | 0,00% | 11,11% | 0,00% | 0,00% | 11,11% |

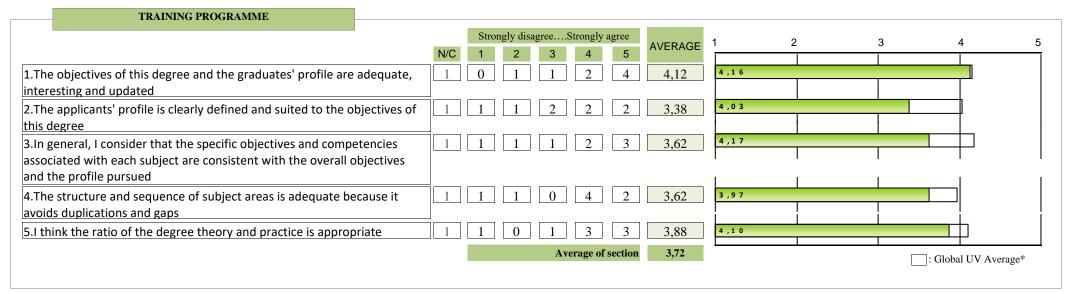
Type of teaching at this degree:

| Teaches: | | | | | | | | | | | | |
|--------------------|-------------|----------------|--|--|--|--|--|--|--|--|--|--|
| theo and practical | Only theoty | Only practical | | | | | | | | | | |
| 9 | 0 | 0 | | | | | | | | | | |
| 100,00% | 0,00% | 0,00% | | | | | | | | | | |

| Number of subjects taught: | | | | | | | | |
|----------------------------|---------|---------|--|--|--|--|--|--|
| AVERAGE | Minimum | Maximum | | | | | | |
| 1,33 | 1 | 3 | | | | | | |

| Nº hours: | | |
|-----------|---------|---------|
| AVERAGE | Minimum | Maximum |
| 60,00 | 4 | 120 |

RUCT:



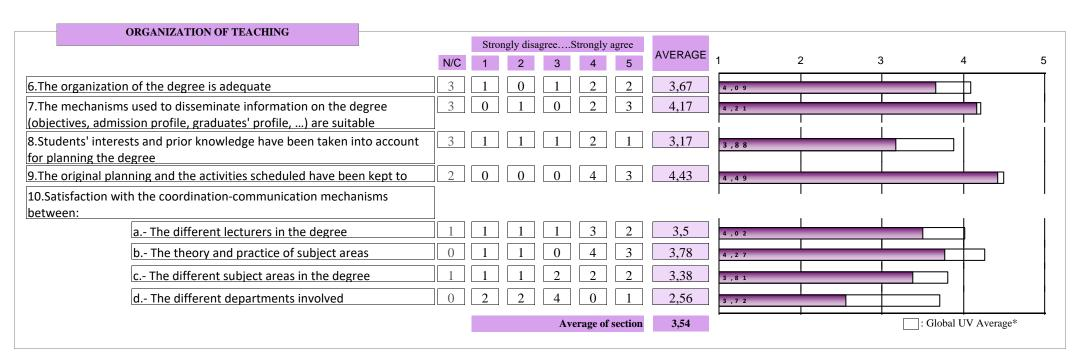
^{*} The global averages compared in the graphs have been calculated with data from the last academic year in which all master degrees were evaluated: 23-24

Surveys collected: 9 Surveys period: 03/06/2024 - 02/07/2024 Printing date: 26/07/2024 Pg. 1

ACADEMIC YEAR:

23-24

RUCT:



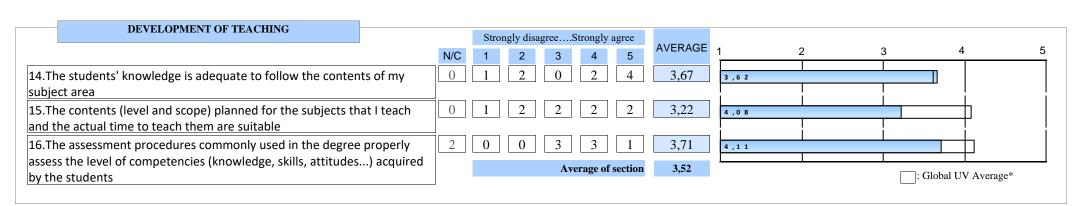
(teacher survey)

| FACILITIES AND RESOURCES | | Stro | maly di | sagree | Strongly | agree | | | | |
|---|-----|------|---------|--------|----------|---------|---------|---------|-------|-----------------|
| | N/C | 1 | 2 2 | 3 | 4 | 5 | AVERAGE | 1 2 | 3 | 4 5 |
| 11. The classrooms used for teaching and their equipment are suitable for the proper development of the degree | 0 | 2 | 1 | 1 | 2 | 3 | 3,33 | 3 ,9 7 | | |
| 12.Laboratories, workshops and experimental areas, and their equipment, are adequate for the number of students and for the | 3 | 1 | 0 | 2 | 2 | 1 | 3,33 | 3,99 | | |
| 13. The quantity, quality and accessibility of library materials and documentary holdings meet the requirements of the degree | 0 | 0 | 0 | 0 | 6 | 3 | 4,33 | 4 , 3 8 | | |
| documentary nordings meet the requirements of the degree | J | | | Av | erage of | section | 3,71 | | : Glo | bal UV Average* |

^{*} The global averages compared in the graphs have been calculated with data from the last academic year in which all master degrees were evaluated: 23-24

Printing date: 26/07/2024

ACADEMIC YEAR: 23-24 **RUCT:**



(teacher survey)

| STUDENTS | | | | | | | | | | |
|---|---------------------------------|---|---|-----|----------|---------|------------|----------|------------|------------|
| | Strongly disagreeStrongly agree | | | | | agree | AVERAGE | 1 2 | 2 | 5 |
| | N/C | 1 | 2 | 3 | 4 | 5 | 7.17210102 | | 3 2 | |
| 17.Students regularly attend classes and those activities scheduled | 0 | 1 | 2 | 2 | 3 | 1 | 3,11 | 3 ,7 2 | | |
| 18.I think that students achieve the objectives set for the degree | 0 | 0 | 1 | 3 | 5 | 0 | 3,44 | 3 ,8 8 | | |
| 19.In general, students are motivated to study the degree | 0 | 1 | 0 | 3 | 5 | 0 | 3,33 | 3 ,7 2 | | |
| 20.1 think that the degree meets the students' expectations | 0 | 1 | 1 | 6 | 1 | 0 | 2,78 | 3 , 8 2 | | |
| | | | | Ave | erage of | section | 3,17 | — | Clabal III | V A* |
| | | | | | | | | | : Global U | v Average" |

| TRAINING RECEIVED | | Ct | 1 41 | | C4 | | | | | |
|--|-----|----|---------|--------|----------|-----------|---------|--------|-------------|------------|
| | N/C | 1 | ngiy di | sagree | Strongly | agree 5 | AVERAGE | 1 | | |
| 21.The training received is in line with the needs of the degree in which I teach. | 7 | 0 | 0 | 2 | 0 | 0 | * | 4 ,0 1 | | |
| 22.I'm satisfied with the training received. | 7 | 0 | 1 | 1 | 0 | 0 | * | 4 ,1 8 | | |
| | | | | A | verage o | f section | 3/5 | | : Global UV | / Average* |

^{*} The global averages compared in the graphs have been calculated with data from the last academic year in which all master degrees were evaluated: 23-24

Printing date: 26/07/2024

Surveys collected: 9

Surveys period: 03/06/2024 - 02/07/2024

Pg. 3

3

2,67

3

2

3

2,67

12-13

3

EVALUATION OF DEGREE STUDIES

ACADEMIC YEAR:

3

2

3

2

3

2,67

23-24

RUCT:

1924.- DOBLE GRADO CCPOLÍTICAS-SOCIOLOGIA

(teacher survey)

TRAINING PROGRAMME ORGANIZATION OF TEACHING 1.Objectives of the 2. The applicants' 4. The structure and 5.ratio of the degree Average 6. The organization 7.The mechanisms 8.In planning the 9.The original 3... specific of the degree is degree and the profile is clearly objectives and sequence of theory and practice of used to disseminate degree, it's consider planning ... have **EVOLUTION** graduates' profile ... defined ... competencies of subjects ... is appropriate section adequate information ... the interests of been kept to A. year Collected n°surv. AVERAGE 23-24 9 8 4,12 3,38 8 3,62 8 3,62 8 3,88 3,72 6 3,67 6 4,17 6 3,17 7 4,43 9 7 4 9 7 8 7 8 4,25 8 4,25 4 9 4,22 4,25 4,14 8 4,38 21-22 4,11 4,13 19-20 12 11 4 11 4.18 9 3.89 11 3.64 10 4,1 10 3,6 9 4.33 8 3,5 11 4,36 3,96 7 7 17-18 3,71 6 3,5 6 3,67 5 3,4 7 3,57 3,58 6 3,17 5 3,6 6 2,83 6 4,5 15-16 6 4 3,5 4 3,75 4 3,5 6 2,83 6 3 3,25 5 3,2 4 3,5 5 2,8 6 4

3

3

2,6

3

3

| | | ORGANIZATION OF TEACHING | | | | | | | | | | FACILITIES AND RESOURCES | | | | | |
|---------|---|--------------------------|---------|--------------------------|---------|---------------------------|---------|--------------------------|---|-------------|----------------------------------|--------------------------|-------------------------------|---------|---------------|------|--|
| | 10.Satisfaction with the coordination-communication mechanisms between: | | | | | | | | | srooms used | 12.Laboratories, | | | | Average | | |
| | | e different cturers | | theory and e of subjects | _ | e different ject areas | _ | e different partments | Average of for teaching and their equipment | | workshops and experimental areas | | and documentary holdings meet | | of section | | |
| A. year | n°surv. | AVERAGE | nºsurv. | AVERAGE | n°surv. | AVERAGE | n°surv. | AVERAGE | | n°surv. | AVERAGE | n°surv. | AVERAGE | n°surv. | AVERAGE | | |
| 23-24 | 8 | 3,5 | 9 | 3,78 | 8 | 3,38 | 9 | 2,56 | 3,54 | 9 | 3,33 | 6 | 3,33 | 9 | 4,33 | 3,71 | |
| 21-22 | 9 | 3,78 | 8 | 4 | 8 | 3,62 | 8 | 3,62 | 4 | 9 | 4,11 | 6 | 4 | 9 | 4,67 | 4,29 | |
| 19-20 | 11 | 3,91 | 10 | 4,2 | 11 | 3,64 | 11 | 3,27 | 3,85 | 12 | 4,5 | 9 | 4,22 | 11 | 4,73 | 4,5 | |
| 17-18 | 6 | 3,5 | 6 | 4 | 6 | 3,67 | 6 | 3,17 | 3,55 | 6 | 3,33 | 5 | 3,4 | 7 | 4 | 3,61 | |
| 15-16 | 6 | 3,17 | 5 | 3,4 | 6 | 3,5 | 4 | 3,75 | 3,41 | 6 | 4,33 | 4 | 4 | 6 | 4 | 4,12 | |
| 12-13 | 3 | 1,33 | 3 | 2,33 | 3 | 2,33 | 3 | 2 | 2,21 | 3 | 4 | 2 | * | 3 | 3,33 | 3,5 | |

2,67

3

Printing date: 26/07/2024

VNIVERSITAT ID VALÈNCIA

(teacher survey)

ACADEMIC YEAR:

23-24

| DEVELOPMENT OF TEACHING 14.The students' | s' of |
|--|-----------|
| knowledge is (level and scope) procedures of regularly attend achieve the motivated the studen | s' of |
| | s section |
| A. year n°surv. AVERAGE n°surv | RAGE |
| 23-24 9 3,67 9 3,22 7 3,71 3,52 9 3,11 9 3,44 9 3,33 9 2 | 78 3,17 |
| 21-22 9 3,89 9 4,44 8 4 4,12 9 4,33 8 4,12 9 3,56 9 3 | 3,8 |
| 19-20 12 4,58 12 4,33 11 4,09 4,34 12 4,08 10 4,2 11 4,09 10 1 | 6 4 |
| 17-18 7 3,43 7 3,57 7 3,43 3,48 7 3,57 6 3,67 6 3,5 6 3 | 3,52 |
| 15-16 6 3,17 6 2,5 6 3,33 3 6 3,83 4 3,75 5 3,4 4 | 5 3,63 |
| 12-13 3 2,67 3 2,33 3 2,33 2,44 3 3 3 3 3 3 3 3 2 | 2,92 |

| | | CEIVED | | | |
|---------|---------------------|---|-------------------------|--------------------|---|
| | receive with the | e training ed is in line e needs of | 22. I'm s the traini | Average of section | |
| A. year | n°surv. | AVERAGE | n°surv. | AVERAGE | |
| 23-24 | 2 | * | 2 | * | * |
| 21-22 | | * | | * | * |
| 19-20 | | * | | * | * |
| 17-18 | | * | | * | * |
| 15-16 | | * | | * | * |
| 12-13 | | * | | * | * |

^{*} The average item is calculated from three surveys rating.

Average of a section is calculated by weighting the number of responses for each item.

^{**} The last 6 courses are shown